



SALES DASHBOARD

\$9.4M

Total Amount

\$4.3M

Total Cost

\$5.1M

Total Profit

54.2%

Profit %

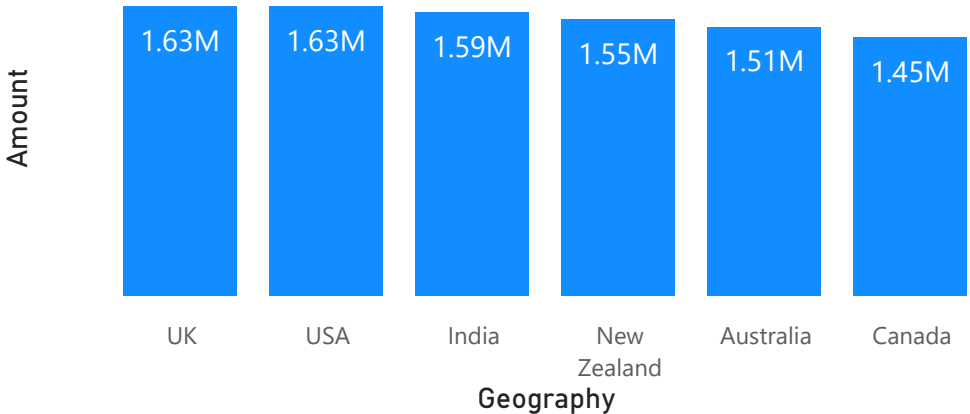
378K





Customers

\$24.7

Sales per Customer

Sales by Country



Sales Person	Picture	Total Profit	Profit %
Husein Augar		\$297,919	55.3%
Kaine Padly		\$294,063	60.8%
Rafaelita Blaksland		\$277,668	57.5%
Jan Morforth		\$275,605	57.0%
Total		\$5,070,240	54.2%

Product	Total Profit	Profit %	Profit Target Met?
After Nines	(\$27,148)	-6.2%	👎
Baker's Choco Chips	\$28,686	7.3%	👎
Spicy Special Slims	\$65,730	15.3%	👎
Organic Choco Syrup	\$130,400	28.5%	👎
85% Dark Bars	\$138,926	31.9%	👎
Eclairs	\$158,341	40.6%	👎
Drinking Coco	\$195,967	43.2%	👎
50% Dark Bites	\$192,970	51.4%	👍
Manuka Honey Choco	\$227,118	52.6%	👍
White Choc	\$246,455	57.8%	👍
Caramel Stuffed Bars	\$255,048	59.6%	👍
70% Dark Bites	\$262,586	62.4%	👍
99% Dark & Pure	\$275,984	62.8%	👍
Almond Choco	\$246,173	63.3%	👍
Milk Bars	\$262,368	63.6%	👍
Mint Chip Choco	\$301,536	69.8%	👍
Raspberry Choco	\$284,808	74.9%	👍
Orange Choco	\$344,734	75.1%	👍
Fruit & Nut Bars	\$332,561	76.7%	👍
Total	\$5,070,240	54.2%	👍

Total Amount trended down, resulting in a 99.69% decrease between Friday, January 1, 2021 and Wednesday, June 30, 2021.

Total Amount started trending down on Monday, June 21, 2021, falling by 99.14% (\$58,702) in 9 days.

Total Amount dropped from \$59,213 to \$511 during its steepest decline between Monday, June 21, 2021 and Wednesday, June 30, 2021.