













Sales Summary by Month

Total Sales	Tax Collected		Transaction Year	Transaction Month
\$5,155,672.00	\$773,351.38		2015	7
\$5,073,264.75	\$760,990.34		2015	4
\$4,662,600.00	\$699,390.68		2015	9
\$4,528,131.65	\$679,220.28		2015	3
\$4,515,840.45	\$677,376.70		2015	6
\$4,492,049.40	\$673,807.94		2015	10
\$4,480,730.55	\$672,110.17		2015	5
\$4,458,811.25	\$668,822.25		2015	12
\$4,401,699.25	\$660,255.38		2015	1
\$4,195,319.25	\$629,298.42		2015	2
\$4,089,208.50	\$613,381.78		2015	11
\$3,938,163.40	\$590,725.04		2015	8

Sales Year-Over-Year

