

Performance Over The Decade (2014 - 2024)

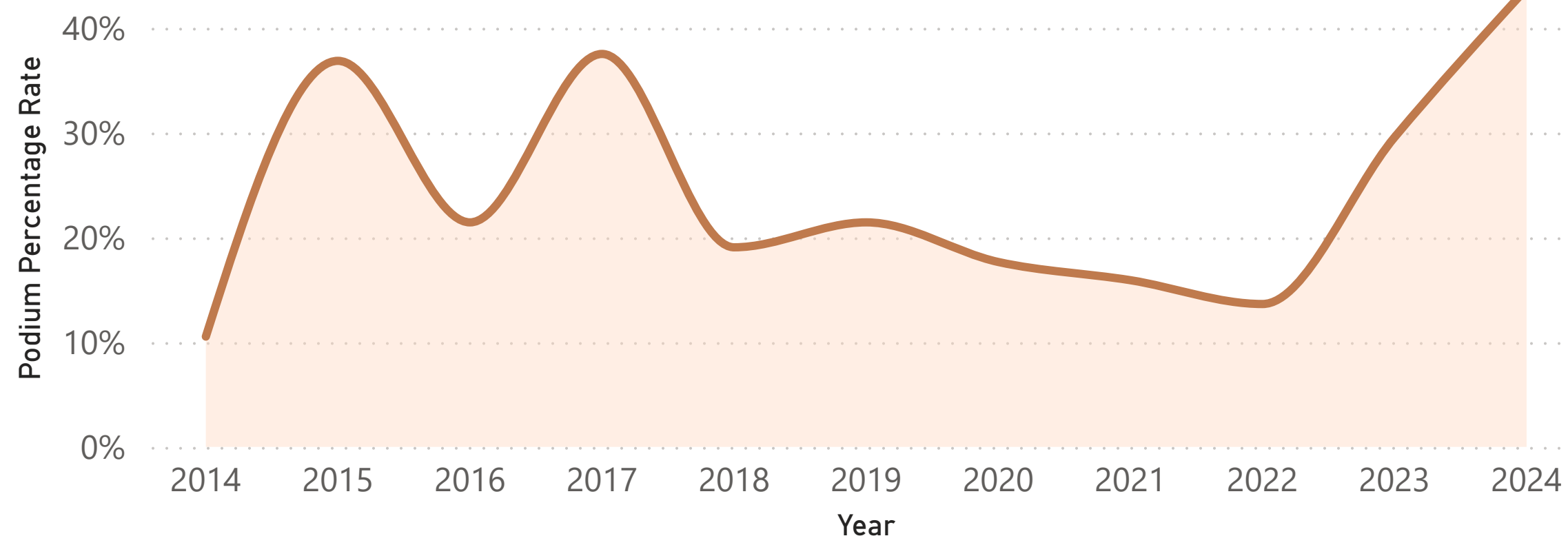
Best Season
2024

Total Race Wins
7

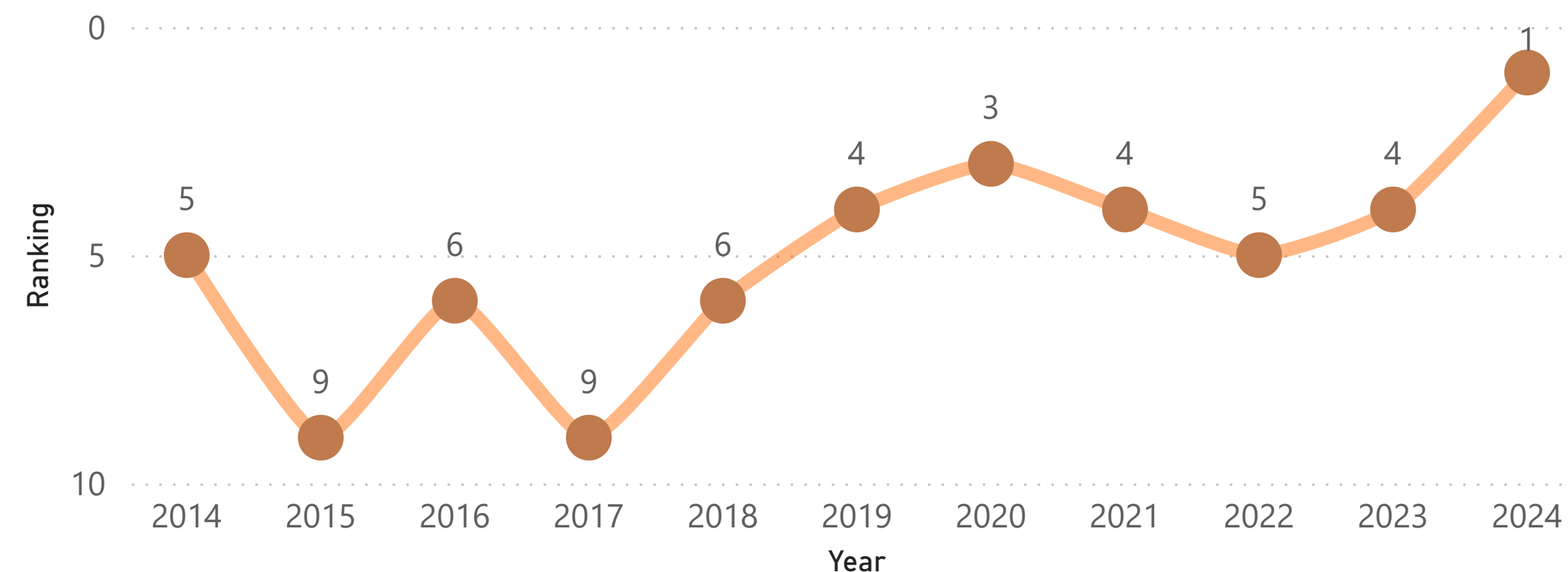
Total Podiums
112

Sprint Wins
3

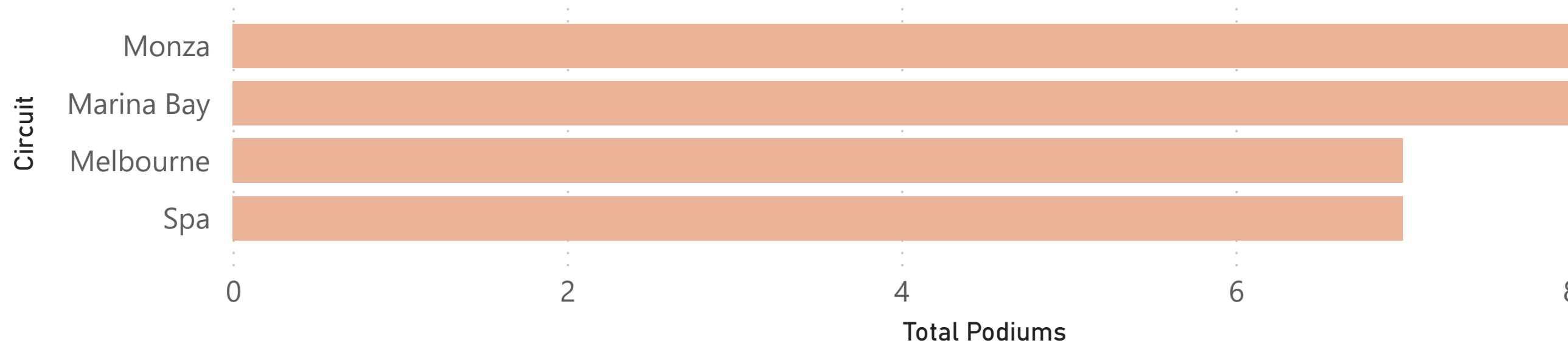
Podium Rate Per Season



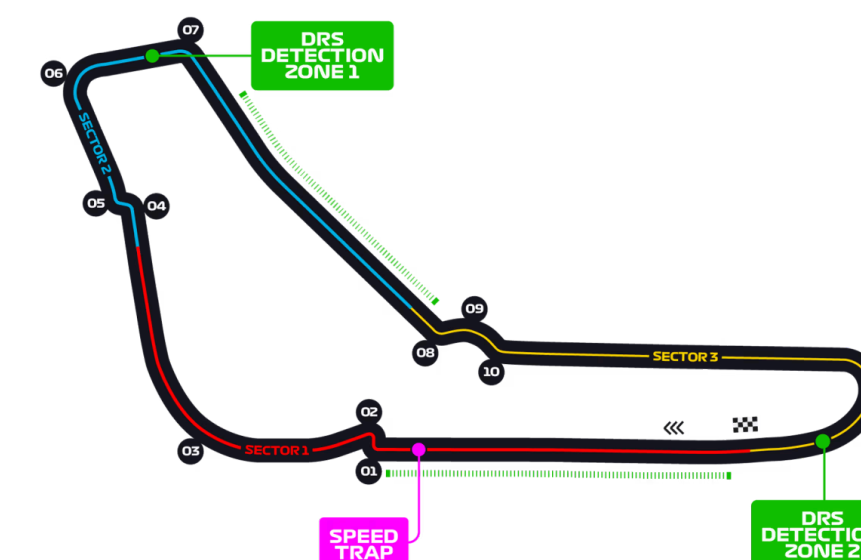
Season by Season Team Standing



Podium Finishes by Circuit



Autodromo Nazionale di Monza



Driver Performance By Era

Finishing Positions by Circuit

Fernando Alonso Jenson Button

| | | |
|----------------|----|----|
| albert_park | | 13 |
| americas | 8 | 8 |
| bahrain | 11 | |
| baku | | 11 |
| catalunya | | 13 |
| hockenheimring | 12 | 8 |
| hungaroring | 6 | 9 |
| interlagos | 13 | 15 |
| marina_bay | 7 | |
| monaco | 5 | 9 |
| monza | 16 | 13 |
| red_bull_ring | 18 | 6 |
| rodriguez | 13 | 13 |
| sepang | 7 | 9 |
| shanghai | 12 | 14 |
| silverstone | 12 | 12 |
| sochi | 9 | 10 |
| spa | 10 | 14 |
| suzuka | 14 | 17 |
| villeneuve | 11 | |
| yas_marina | 14 | 12 |

Driver Comparison By Era

Alonso vs Button (2015 - 2016)



Fernando Alonso

Best Finish: 5

Podium Finishes: 0

Avg. Points per race: 1.71

Avg. Finish Position: 10

Top 10 Finish Rate: 39%



Jenson Button

Best Finish: 6

Podium Finishes: 0

Avg. Points per race: 0.93

Avg. Finish Position: 11

Top 10 Finish Rate: 39%