

Dates

2019

China

Pakistan

15,915

9,491

49,638

48,399

29,453

112,690

466

754

30,008

2,013

379

8,293

665

185

30,180

28,967

115,357

74,975

5,845

154,917

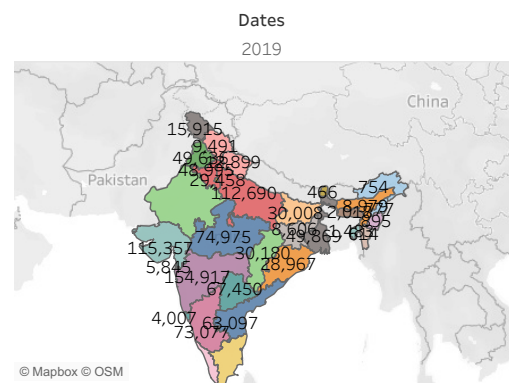
67,450

4,007

52,097

730

© Mapbox © OSM



Dates

2020

3,873

452

279

3,397

2,419

19,924

1,573

10,415

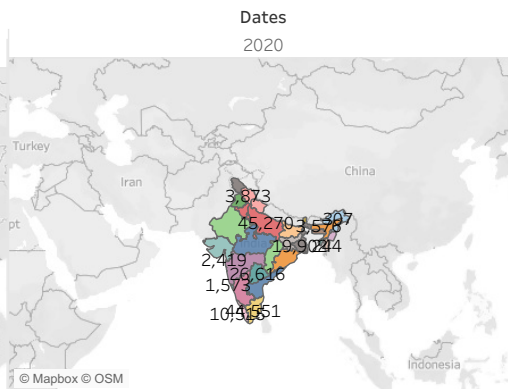
Turkey

Iran

China

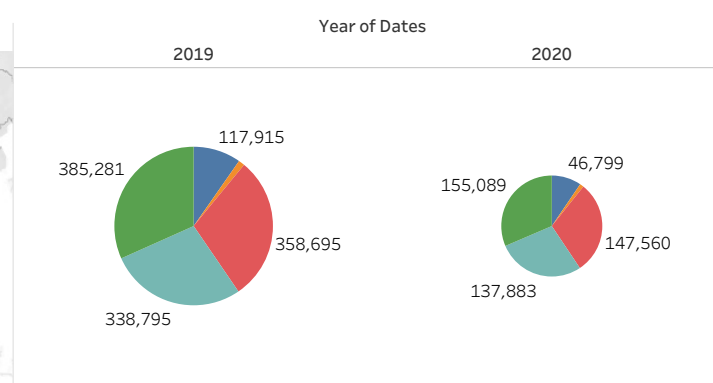
Indonesia

© Mapbox © OSM

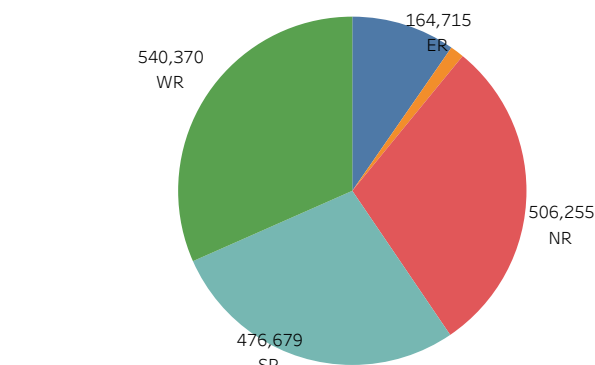


Year of Dates

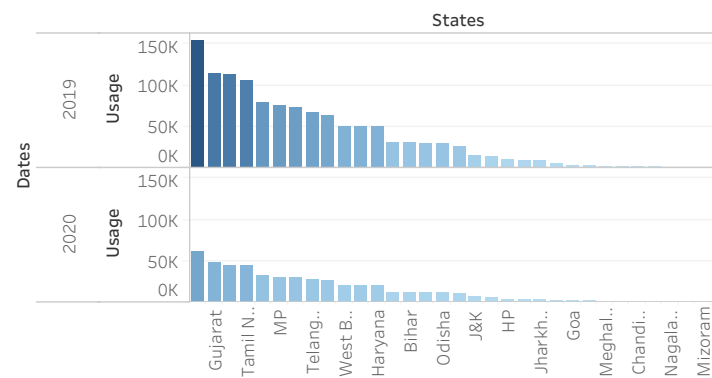
| Year | Green   | Blue    | Red     | Teal    |
|------|---------|---------|---------|---------|
| 2019 | 385,281 | 117,915 | 358,695 | 338,795 |
| 2020 | 155,089 | 46,799  | 147,560 | 137,883 |



| Research Type | Number of Publications |
|---------------|------------------------|
| WR            | 540,370                |
| NR            | 506,255                |
| ER            | 164,715                |
| SD            | 476,679                |
| ER            | 164,715                |



| Year | Gujarat | Tamil N. | MP   | Telang. | West B. | Haryana | Bihar | Odisha | J&K | HP  | Jharkh. | Goa | Meghal. | Chandl. | Nagala. | Mizoram |
|------|---------|----------|------|---------|---------|---------|-------|--------|-----|-----|---------|-----|---------|---------|---------|---------|
| 2019 | 155K    | 115K     | 110K | 80K     | 75K     | 65K     | 50K   | 50K    | 30K | 30K | 25K     | 20K | 15K     | 10K     | 5K      | 5K      |
| 2020 | 65K     | 45K      | 45K  | 35K     | 30K     | 25K     | 15K   | 15K    | 10K | 5K  | 5K      | 5K  | 5K      | 5K      | 5K      | 5K      |



## Dashboard 2

- 
- Regions**
- ER
  - NER
  - NR
  - SR
  - WR
- States**
- Andhra Pradesh
  - Arunachal Pradesh
  - Assam
  - Bihar
  - Chandigarh
  - Chhattisgarh
  - Delhi
  - DNH
  - Goa
  - Gujarat
  - Haryana
  - HP
  - J&K
  - Jharkhand
  - Karnataka
  - Kerala
  - Maharashtra
  - Manipur
  - Meghalaya
  - Mizoram
  - MP
  - Nagaland
  - Odisha
  - Pondy
  - Punjab
  - Rajasthan
  - Sikkim
  - Tamil Nadu
  - Telangana
  - Uttarakhand
  - West Bengal
- | State        | Usage     |
|--------------|-----------|
| Chhattisgarh | 493,523   |
| Delhi        | 600,000   |
| DNH          | 800,000   |
| Goa          | 1,000,000 |
| Gujarat      | 1,216,205 |
| HP           | 154,917   |
| J&K          | 182       |