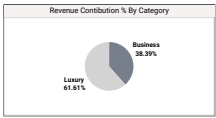
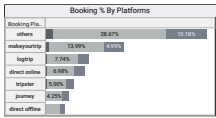
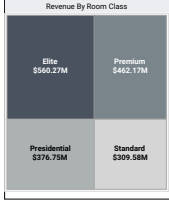
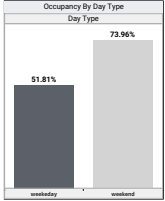
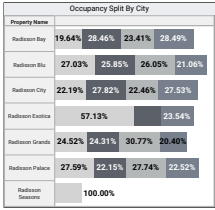
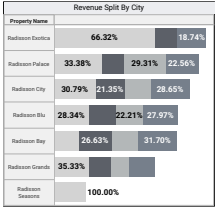
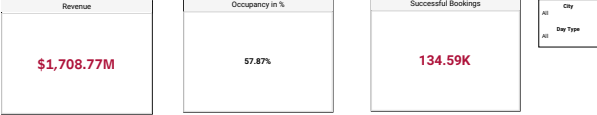


RADISSON HOSPITALITY ANALYSIS



Property Key Metrics						
Property Name	Property ID	Revenue (USD)	Units Sold	Second Hand Sales	Donations (%)	Cancelled Bookings (%)
Redstone Bay	17902	\$31,510	700	3,424	40.61%	25.44%
	17903	\$31,510	700	3,424	40.61%	25.44%
	19001	\$50,448	8,832	3,917	18.61%	25.11%
Redstone Bay	19001	\$76,326	6,715	4,141	26.79%	25.11%
	19002	\$76,326	7,000	3,915	26.79%	24.92%
	19003	\$59,504	9,844	4,458	26.85%	24.71%
Redstone Bay	19001	\$59,504	9,844	4,458	26.85%	24.71%
	19002	\$59,504	9,844	4,458	26.85%	24.71%
	19003	\$88,050	12,314	3,713	25.14%	23.88%
Redstone City	19001	\$59,504	9,844	4,458	26.85%	24.71%
	19001	\$59,504	9,844	4,458	26.85%	24.71%
	19002	\$116,588	11,102	3,799	18.61%	24.61%
Redstone Estate	19001	\$59,504	9,844	4,458	26.85%	24.71%
	19001	\$59,504	9,844	4,458	26.85%	24.71%
	19002	\$47,840	11,778	2,598	40.61%	24.48%
Redstone Estate	19001	\$47,840	11,778	2,598	40.61%	24.48%
	19001	\$47,840	11,778	2,598	40.61%	24.48%
	19002	\$49,504	4,764	3,153	26.81%	25.08%
Redstone Gardens	19001	\$76,326	6,884	3,058	26.71%	25.85%
	19002	\$76,326	6,884	3,058	26.71%	25.85%
	19003	\$59,504	9,844	2,717	40.61%	24.61%
Redstone Gardens	19001	\$59,504	9,844	2,717	40.61%	24.61%
	19001	\$59,504	9,844	2,717	40.61%	24.61%
	19002	\$31,510	700	3,424	40.61%	25.44%
Palmer	19001	\$44,840	8,000	4,713	26.85%	25.55%
	19001	\$44,840	8,000	4,713	26.85%	25.55%
	19002	\$116,588	11,102	3,424	40.61%	25.44%
Redstone Gardens	17904	\$56,328	6,024	2,882	44.61%	24.79%

