



**pibiger**

## ICE TOWER COOLING FAN Design for Raspberry Pi



Ice-Tower-Fan-V1

**pibiger**



- **Pibiger Ice Tower Cooling Heatsink kit is designed for Raspberry Pi 4 compatible with Raspberry Pi 3 B+/B**
- **Include a FAN which is 5V input and 6000rpm, 4 cold blue led lights**
- **Plug and play, super heat dissipation function**

### Compatible with:



Raspberry Pi 4



Raspberry Pi 3 B+



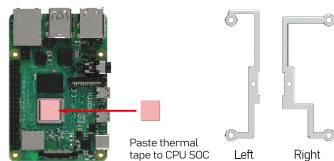
Raspberry Pi 3 B

**pibiger**

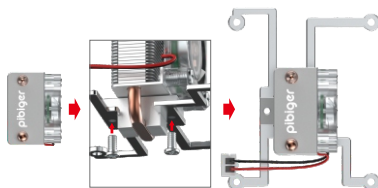
[www.pibiger-tech.com](http://www.pibiger-tech.com)

### Assemble Steps

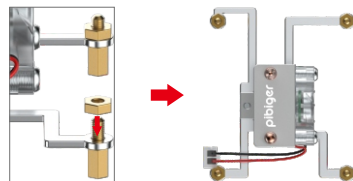
#### Step 1 Align Pi4 and metal brackets like below :



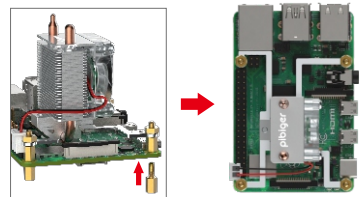
#### Step 2 Install Ice Tower Kit to metal brackets



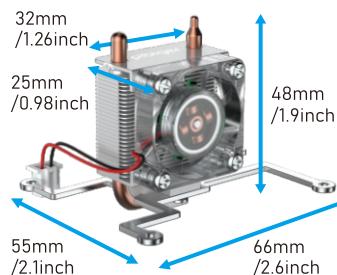
#### Step 3 Install Screws to metal brackets



#### Step 4 Install Ice Tower Kit to Raspberry Pi



### Dimensions:



**FAN:**  
5V/6000rpm  
L: 30mm W: 30mm H: 7mm



### Packing List:

