

Cucumber Report

29 Dec 2023, 09:47:06

Start : Dec 29, 9:46:29.969 am

End : Dec 29, 9:47:04.505 am

Duration : 34.536 s

Features

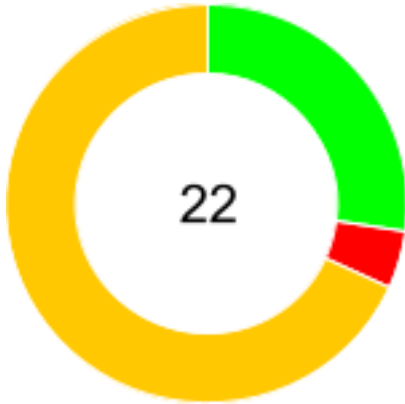
Scenarios

Steps

PASSED - 0
FAILED - 1
SKIPPED - 0

PASSED - 0
FAILED - 1
SKIPPED - 0

PASSED - 6
FAILED - 1
SKIPPED - 15



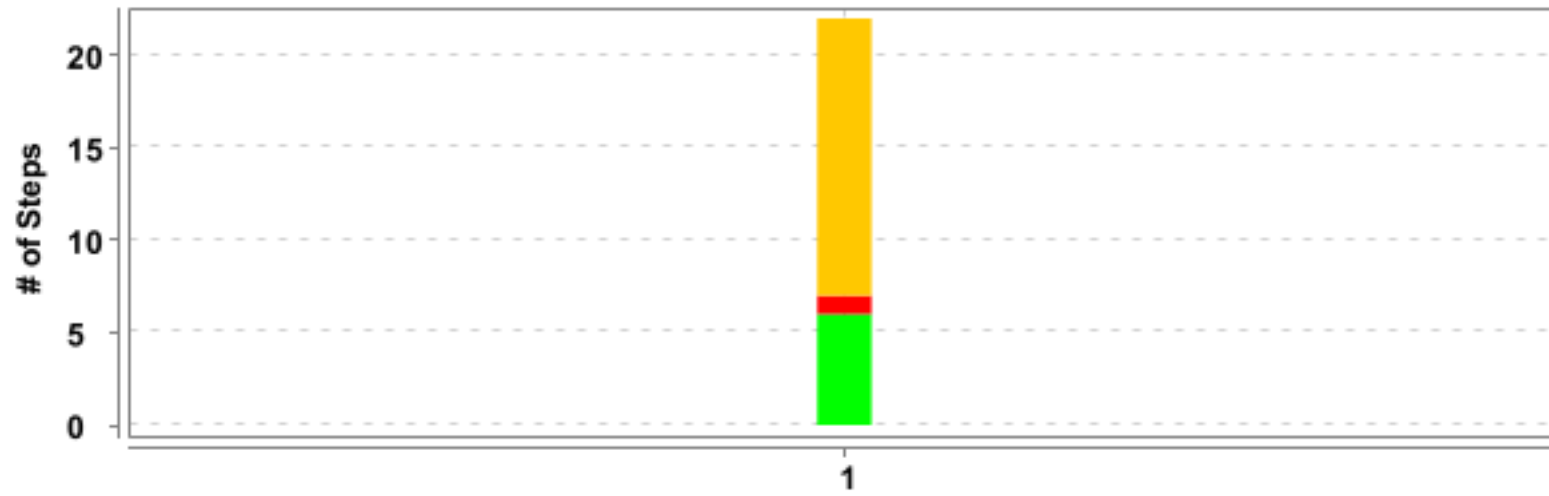
Feature		Scenario				Step			
Name	Duration	T	P	F	S	T	P	F	S
<u>place order and login before checkout</u>	34.536 s	1	0	1	0	22	6	1	15

#	Feature Name	Scenario Name
1	<u>place order and login before checkout</u>	<u>place order and login before checkout</u>

TAG	Scenario				Feature			
Name	T	P	F	S	T	P	F	S
@sanity	1	0	1	0	1	0	1	0





#	Feature Name	T	P	F	S	Duration
1	<u>place order and login before checkout</u>	1	0	1	0	34.536 s

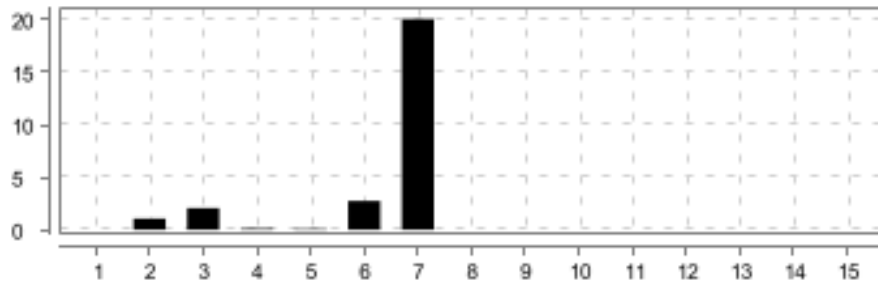



#	Feature Name	Scenario Name	T	P	F	S	Duration
1	<u>place order and login before checkout</u>	<u>place order and login before checkout</u>	22	6	1	15	34.527 s

place order and login before checkout

FAILED	DURATION - 34.536 s	Scenarios Total - 1 Pass - 0 Fail - 1 Skip - 0		Steps Total - 22 Pass - 6 Fail - 1 Skip - 15	
/ 9:46:29.969 am // 9:47:04.505 am /					

place order and login before checkout

<div>FAILED</div> <div>DURATION - 34.527 s</div>			<div>Steps</div> <div>Total - 22</div> <div>Pass - 6</div> <div>Fail - 1</div> <div>Skip - 15</div>	
/ 9:46:29.978 am // 9:47:04.505 am /				
place order and login before checkout				
@sanity				

#	Step / Hook Details	Status	Duration
1	Given I am on Homepage	PASSED	0.000 s
2	When I Click on Signup or Login Button	PASSED	1.053 s
3	And I should see Login to your account is visible	PASSED	2.051 s
4	And I Enter correct "ab2@gmail.com"	PASSED	0.136 s
5	And I Enter correct password "abc123"	PASSED	0.091 s
6	And I Click login button	PASSED	2.733 s
7	And I should see that Logged in as username is visible	FAILED	20.075 s
	org.openqa.selenium.NoSuchElementException: no such element: Unable to locate element: {"method":"xpath","selector":"/b[normalize-space()='abc']"} (Session info: chrome=120.0.6099.130) For documentation on this error, please visit: https://www.selenium.dev/documentation/webdriver/troubleshooting/errors/no-such-element-exception Build info: version: '4.15.0', revision: '1d14b5521b' System info: os.name: 'Windows 10', os.arch: 'amd64', os.version: '10.0', java.version: '17.0.8' Driver info: org.openqa.selenium.chrome.ChromeDriver Command: [1d0f9d5eedc94a7d6265a981d4895c15, findElement {using=xpath, value=/b[normalize-space()='abc']}] Capabilities {acceptInsecureCerts: false, browserName: chrome, browserVersion: 120.0.6099.130, chrome: {chromedriverVersion: 120.0.6099.109 (3419140ab66..., userDataDir: C:\Users\TUSHAR~1\AppData\Local\..., fedcm:accounts: true, goog:chromeOptions: {debuggerAddress: localhost:55840}, networkConnectionEnabled: false, pageLoadStrategy: normal, platformName: windows, proxy: Proxy(), se.cdp: ws://localhost:55840/devtoo..., se.cdpVersion: 120.0.6099.130, setWindowRect: true, strictFileInteractability: false, timeouts: {implicit: 0, pageLoad: 300000, script: 30000}, unhandledPromptBehavior: dismiss and notify, webauthn:extension:credBlob: true,		

#	Step / Hook Details	Status	Duration
	webauthn:extension:largeBlob: true, webauthn:extension:minPinLength: true, webauthn:extension:prf: true, webauthn:virtualAuthenticators: true} Session ID: 1d0f9d5eedc94a7d6265a981d4895c15 at java.base/jdk.internal.reflect.NativeConstructorAccessorImpl.newInstance0(Native Method) at java.base/jdk.internal.reflect.NativeConstructorAccessorImpl.newInstance(NativeConstructorAccessorImpl.java:77) at java.base/jdk.internal.reflect.DelegatingConstructorAccessorImpl.newInstance(DelegatingConstructorAccessorImpl.java:45) at java.base/java.lang.reflect.Constructor.newInstanceWithCaller(Constructor.java:499) at java.base/java.lang.reflect.Constructor.newInstance(Constructor.java:480) at org.openqa.selenium.remote.codec.w3c.W3CHttpResponseCodec.createException(W3CHttpResponseCodec.java:200) at org.openqa.selenium.remote.codec.w3c.W3CHttpResponseCodec.decode(W3CHttpResponseCodec.java:133) at org.openqa.selenium.remote.codec.w3c.W3CHttpResponseCodec.decode(W3CHttpResponseCodec.java:52) at org.openqa.selenium.remote.HttpCommandExecutor.execute(HttpCommandExecutor.java:191) at org.openqa.selenium.remote.service.DriverCommandExecutor.invokeExecute(DriverCommandExecutor.java:200) at org.openqa.selenium.remote.service.DriverCommandExecutor.execute(DriverCommandExecutor.java:175) at org.openqa.selenium.remote.RemoteWebDriver.execute(RemoteWebDriver.java:607) at org.openqa.selenium.remote.ElementLocation\$ElementFinder\$2.findElement(ElementLocation.java:165) at org.openqa.selenium.remote.ElementLocation.findElement(ElementLocation.java:59) at org.openqa.selenium.remote.RemoteWebDriver.findElement(RemoteWebDriver.java:364) at org.openqa.selenium.remote.RemoteWebDriver.findElement(RemoteWebDriver.java:358) at org.openqa.selenium.support.pagefactory.DefaultElementLocator.findElement(DefaultElementLocator.java:68) at org.openqa.selenium.support.pagefactory.internal.LocatingElementHandler.invoke(LocatingElementHandler.java:38) at jdk.proxy2/jdk.proxy2.\$Proxy29.getText(Unknown Source) at com.automationexercise.utility.Utility.getTextFromElement(Utility.java:62) at com.automationexercise.pages.LoginPage.verifyLoggedInText(LoginPage.java:16) at com.automationexercise.steps.LoginTestSteps.iShouldSeeThatLoggedInAsUsernamesIsVisible(LoginTestSteps.java:32) at ?.I should see that Logged in as username is visible(file:///C:/Users/Tushar%20LP/IdeaProjects/automationexercise-cucumber/src/test/resources/features/loginbeforecheckout.feature:12) * Not displayable characters are replaced by '?'.		
8	And I Click on Products button	SKIPPED	0.000 s
9	And I Hover over first product	SKIPPED	0.000 s
10	And I click Add to cart	SKIPPED	0.001 s
11	And I click on Cart Tab	SKIPPED	0.000 s
12	And I Verify that cart page is displayed	SKIPPED	0.000 s
13	And I Click Proceed To Checkout	SKIPPED	0.000 s
14	Then I should see Address Details and Review Your Order	SKIPPED	0.000 s
15	And I Enter description "Awaiting order" in comment text area	SKIPPED	0.001 s
16	And I click Place Order	SKIPPED	0.000 s
17	And I Enter payment details: Name on Card "xyz", Card Number "5586 7896 6743 3241", CVC "656", Expiration date "07", year "2027"	SKIPPED	0.000 s

#	Step / Hook Details	Status	Duration
18	And I Click Pay and Confirm Order button	SKIPPED	0.000 s
19	Then I should see success message Your order has been placed successfully!	SKIPPED	0.000 s
20	And I Click Delete Account button	SKIPPED	0.001 s
21	Then I should see that ACCOUNT DELETED! is visible	SKIPPED	0.000 s
22	And I Click Continue button	SKIPPED	0.001 s