



# BANK LOAN REPORT | SUMMARY

## Summary

Overview

Details

State

All

Grade

All

Purpose

All

### TOTAL LOAN APPLICATIONS

38.6K

MTD

4.3K

MoM

6.9%

### TOTAL FUNDED AMOUNT

\$435.8M

MTD

\$54.0M

MoM

13.0%

### TOTAL AMOUNT RECEIVED

\$473.1M

MTD

\$58.1M

MoM

15.8%

### AVERAGE INTEREST RATE

12.0%

MTD

12.4%

MoM

3.5%

### AVERAGE DTI

13.3%

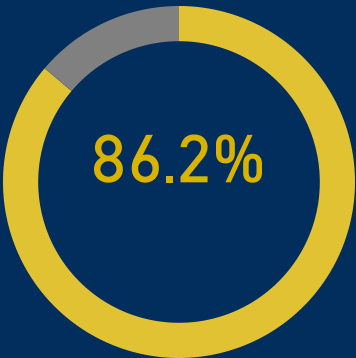
MTD

13.7%

MoM

2.7%

### GOOD LOAN ISSUED



33.2K

Good Loan Applications

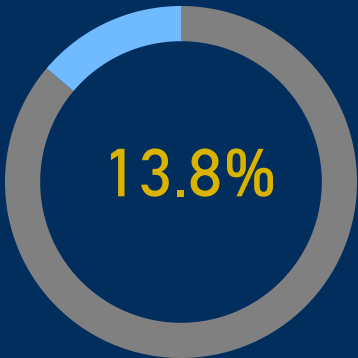
\$370.2M

Good Funded Amount

\$435.8M

Good Loan Received Amount

### BAD LOAN ISSUED



5.3K

Bad Loan Applications

\$65.5M

Bad Funded Amount

\$37.3M

Bad Loan Received Amount

### LOAN STATUS

Loan_status	Total Loan Applications	Total Funded Amount	Total Amount Received	MTD Funded Amount	MTD TOTAL AMOUNT RECEIVED	AVG INTEREST RATE	AVG OF DTI
Fully Paid	32145	\$35,13,58,350	\$41,15,86,256	\$4,13,02,025	\$4,78,15,851	11.64%	13.17%
Charged Off	5333	\$6,55,32,225	\$3,72,84,763	\$87,32,775	\$53,24,211	13.88%	14.00%
Current	1098	\$1,88,66,500	\$2,41,99,914	\$39,46,625	\$49,34,318	15.10%	14.72%
Grand Total	38576	\$43,57,57,075	\$47,30,70,933	\$5,39,81,425	\$5,80,74,380	12.05%	13.33%



# BANK LOAN REPORT | OVERVIEW

Summary

Overview

Details

Select Measures

Total Funded Am... ▾

State

All ▾

Grade

All ▾

Good Vs Bad Loan

All ▾

TOTAL LOAN APPLICATIONS

38.6K

MTD MoM  
4.3K 6.9%

TOTAL FUNDED AMOUNT

\$435.8M

MTD MoM  
\$54.0M 13.0%

TOTAL AMOUNT RECEIVED

\$473.1M

MTD MoM  
\$58.1M 15.8%

AVERAGE INTEREST RATE

12.0%

MTD MoM  
12.4% 3.5%

AVERAGE DTI

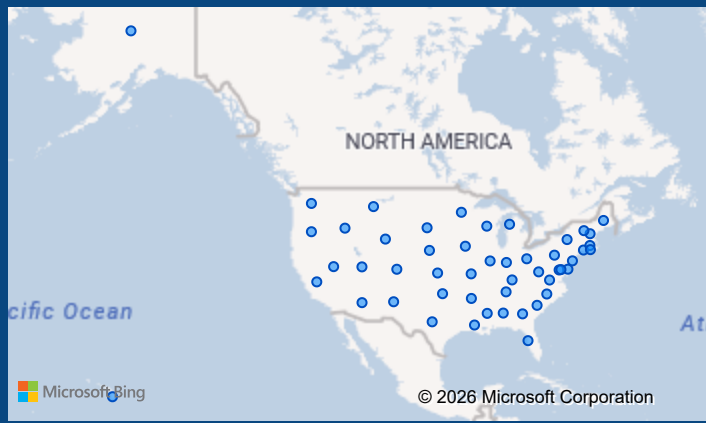
13.3%

MTD MoM  
13.7% 2.7%

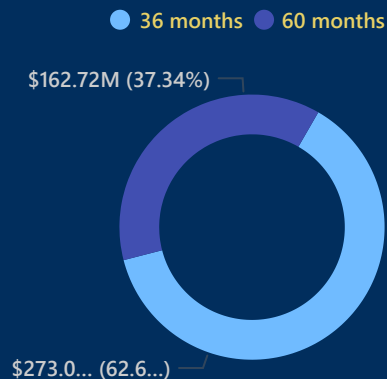
Total Funded Amount by Month



Total Loan Applications by State



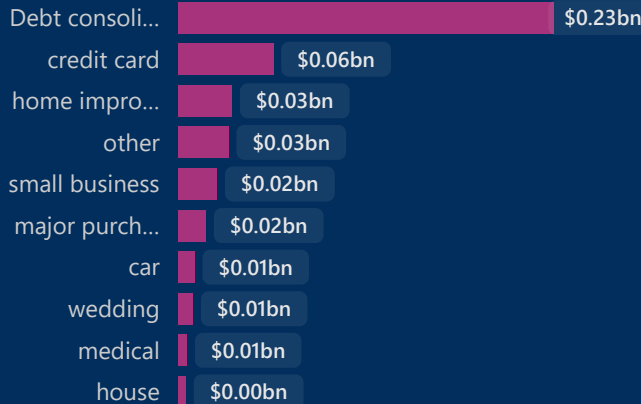
Total Funded Amount by Term



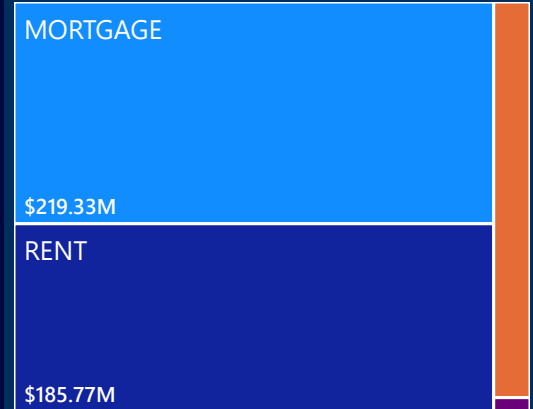
Total Funded Amount by Employee Length



Total Funded Amount by Purpose



Total Funded Amount by Home Ownership





# BANK LOAN REPORT | DETAILS

Summary

Overview

Details

Select Measures

Total Funded Am... ▾

State

All ▾

Grade

All ▾

Good Vs Bad Loan

All ▾

TOTAL LOAN APPLICATIONS		TOTAL FUNDED AMOUNT		TOTAL AMOUNT RECEIVED		AVERAGE INTEREST RATE		AVERAGE DTI	
38.6K		\$435.8M		\$473.1M		12.0%		13.3%	
MTD	MoM	MTD	MoM	MTD	MoM	MTD	MoM	MTD	MoM
4.3K	6.9%	\$54.0M	13.0%	\$58.1M	15.8%	12.4%	3.5%	13.7%	2.7%

Id	Purpose	Home Ownership	Grade	Sub Grade	Issue Date	Funded Amount	Interest rate	Installment	Amount Received
54734	Debt consolidation	RENT	B	B4	09 August 2021	\$25,000	0.12	829.10	\$29,330
55742	credit card	RENT	B	B5	08 May 2021	\$7,000	0.11	228.22	\$8,216
57245	Debt consolidation	OWN	C	C2	10 March 2021	\$1,200	0.13	40.50	\$1,458
57416	Debt consolidation	RENT	C	C3	09 November 2021	\$10,800	0.14	366.86	\$13,208
58915	Debt consolidation	RENT	B	B3	08 April 2021	\$7,500	0.10	162.34	\$5,844
59006	credit card	MORTGAGE	C	C5	09 September 2021	\$3,000	0.14	102.92	\$3,705
61390	credit card	MORTGAGE	A	A5	10 February 2021	\$4,000	0.08	125.13	\$4,452
61419	Debt consolidation	RENT	D	D2	10 February 2021	\$5,600	0.15	194.02	\$6,475
62102	Debt consolidation	RENT	B	B1	10 April 2021	\$3,200	0.10	103.08	\$3,414
65426	car	MORTGAGE	B	B1	09 August 2021	\$4,000	0.11	131.22	\$2,755
65640	home improvement	MORTGAGE	C	C2	08 May 2021	\$5,000	0.11	87.19	\$3,154
66431	Debt	RENT	B	B5	09 February 2021	\$2,525	0.12	84.12	\$3,028