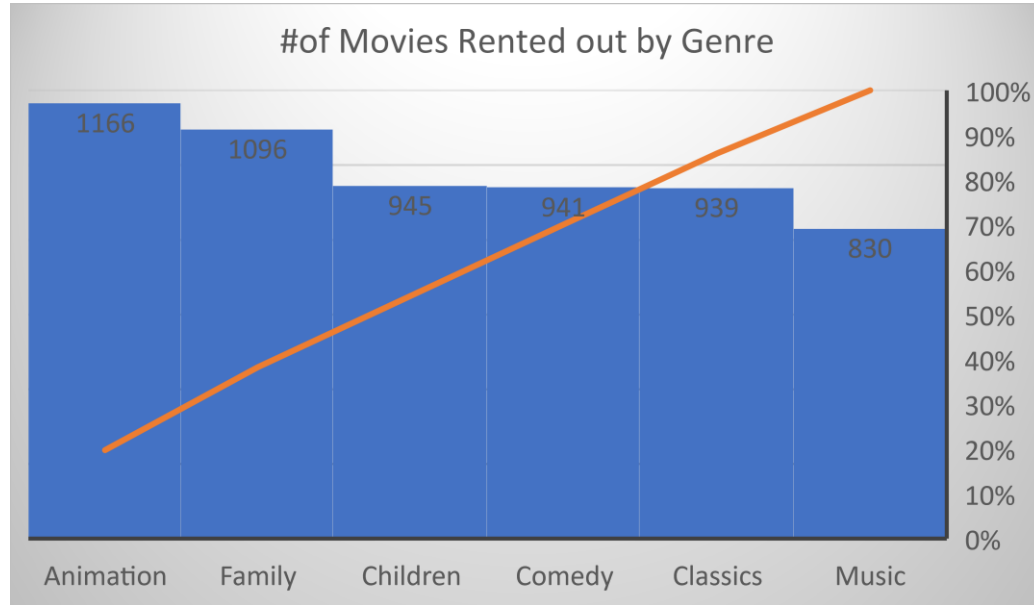


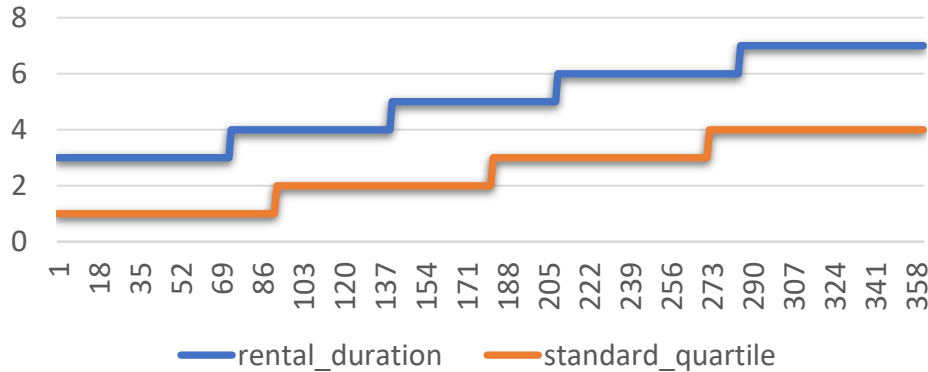
# Q1): How many times were 'Animation Movies' rented out?



<Animation movies was rented out the most followed by family genre. Music genre was the least rented out category among family movies. >

# Q 2) What is the shortest and longest rental duration?

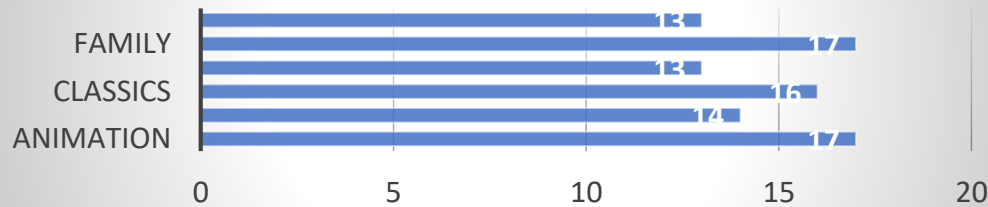
Rental Duration and Standard Quartiles



<Shortest rental duration is three days while the longest is seven days. Also seen from the graph, same rental days can be categorized into either 1<sup>st</sup> or 2<sup>nd</sup> quartile. >

Q 3): Which genre of movie were most checked out in the 4<sup>th</sup> quartile of rental duration?

**Number of Movies Rented out  
by Genre In 4th Quartile (by  
Rental Duration)**

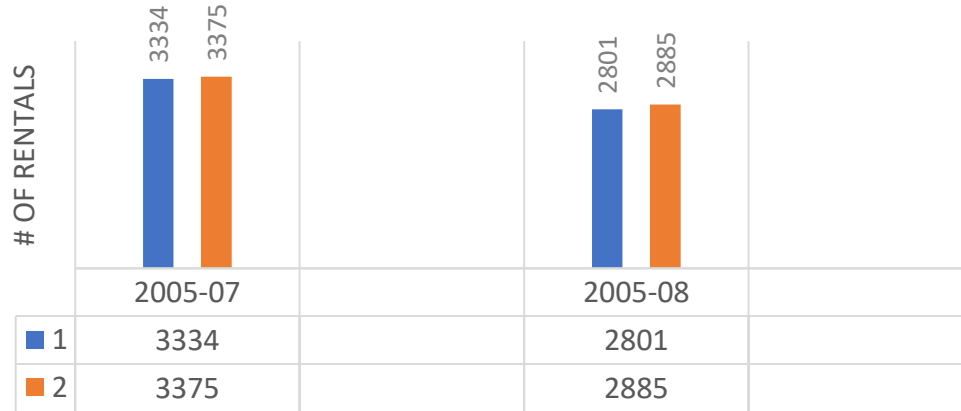


	Animation	Children	Classics	Comedy	Family	Music
Series1	17	14	16	13	17	13

<In the 4<sup>th</sup> quartile of longest rented out movies, 'Animation' and 'Family' movies were the most popular genre.

# Q 4):How many rentals did each store process in July and August of 2005?

## #OF RENTALS PER STORE IN 2005 JULY AND AUGUST



<Both stores performed similar in terms of rentals in both July and August of 2005>

\*I couldn't produce the whole data because the Project page was down (It contained 'papers' ERD not 'actors')

→ This data is from what I jotted down earlier while I was doing the project