

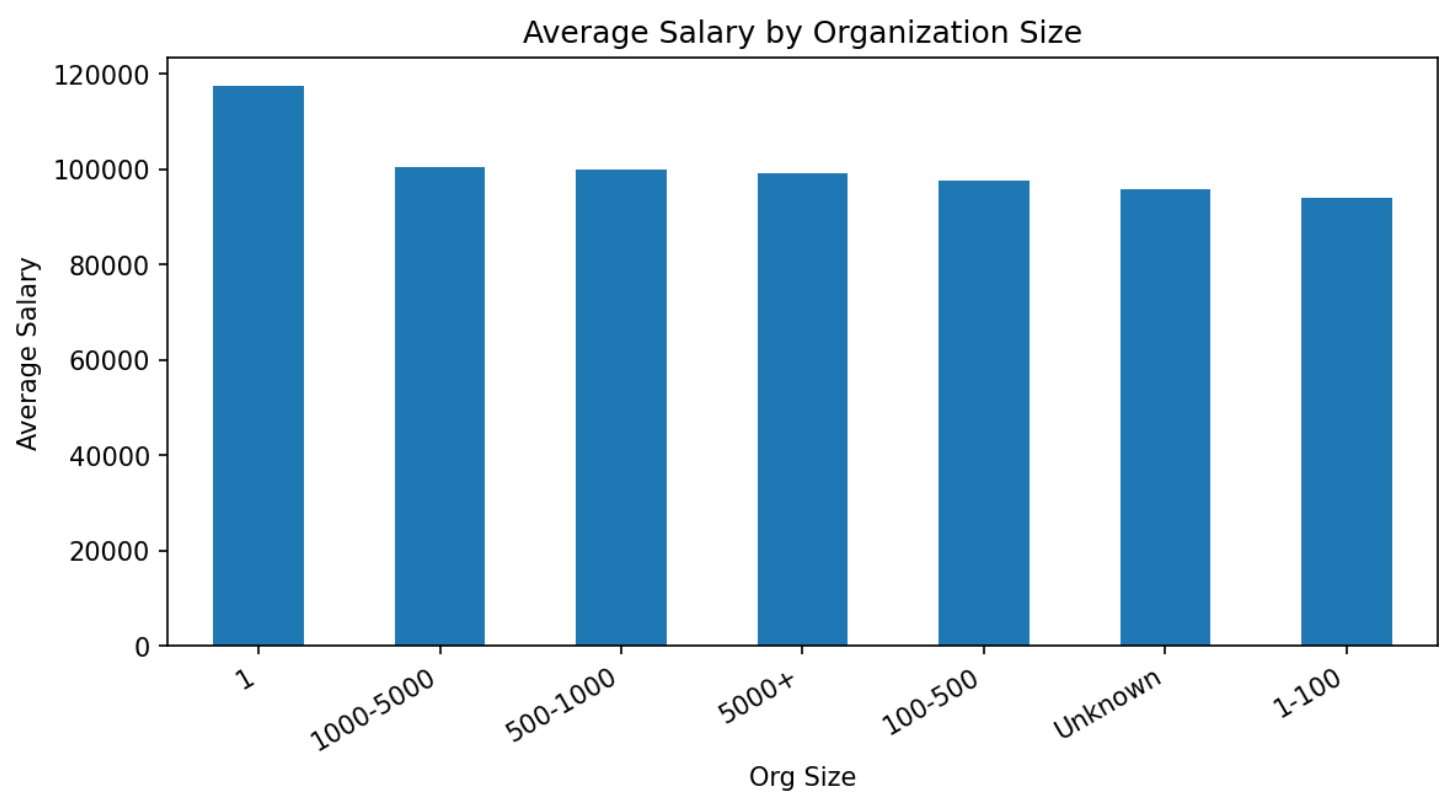
# Developer Salary Trends Report

Generated on: 2025-08-20 12:38:34

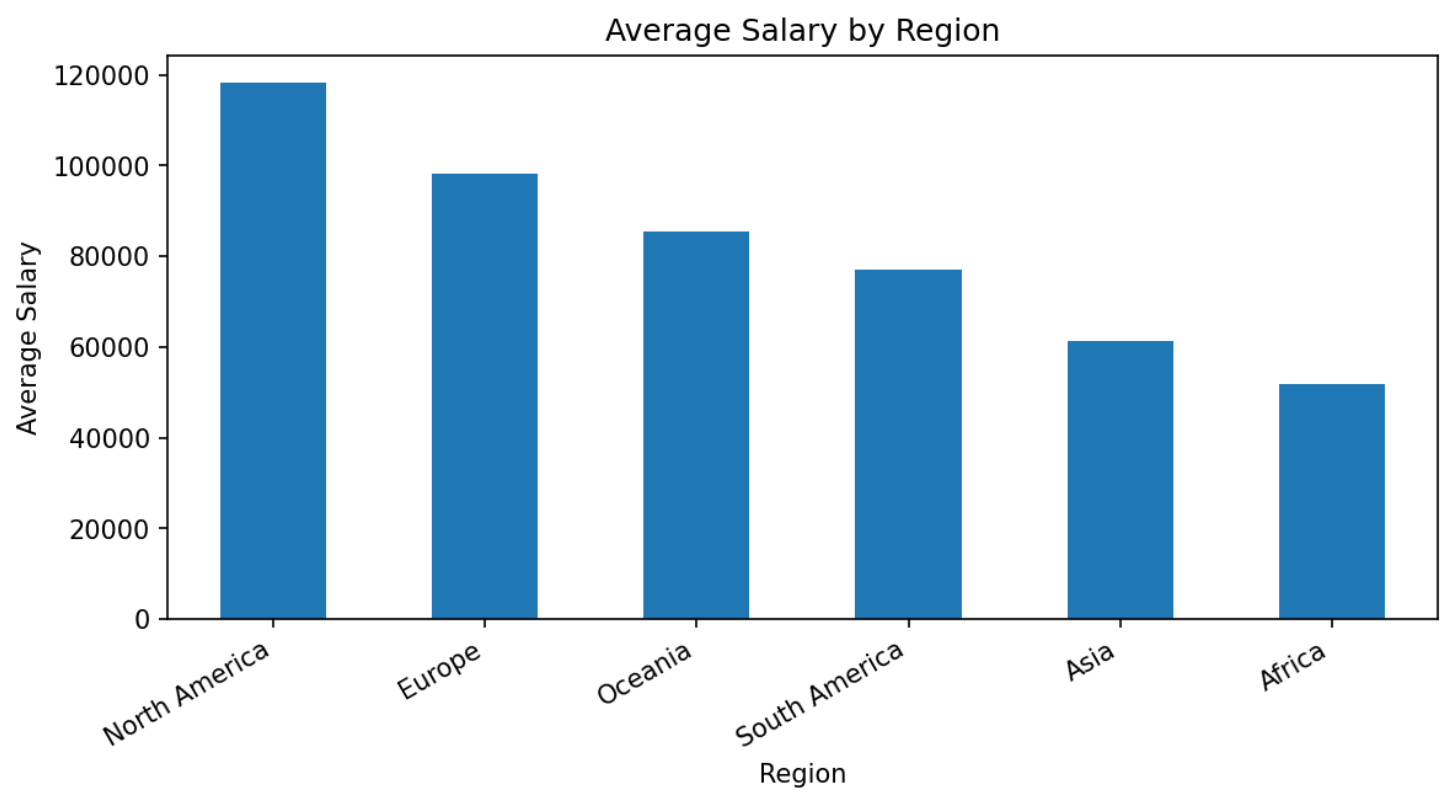
## Summary Insights

- In OrgSize, 1 has highest average salary: \$117,513.11
- Region with highest average salary: North America (\$118,229.12)
- Work mode highest average: Remote (\$102,470.35)
- Education with highest avg salary: Doctorate (\$104,992.39)
- Years of experience with highest avg salary: 48 (\$289,671.00)

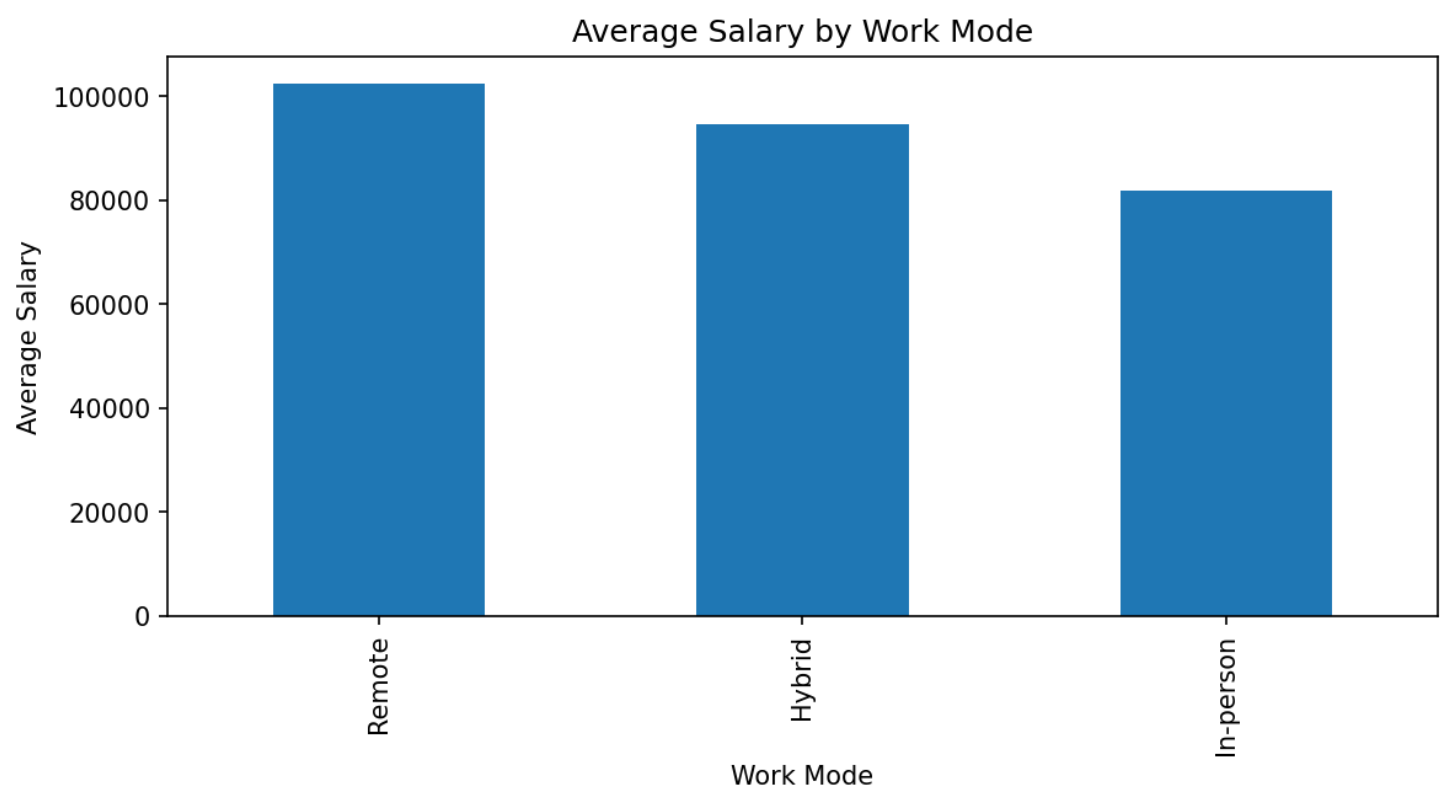
Average Salary by Organization Size



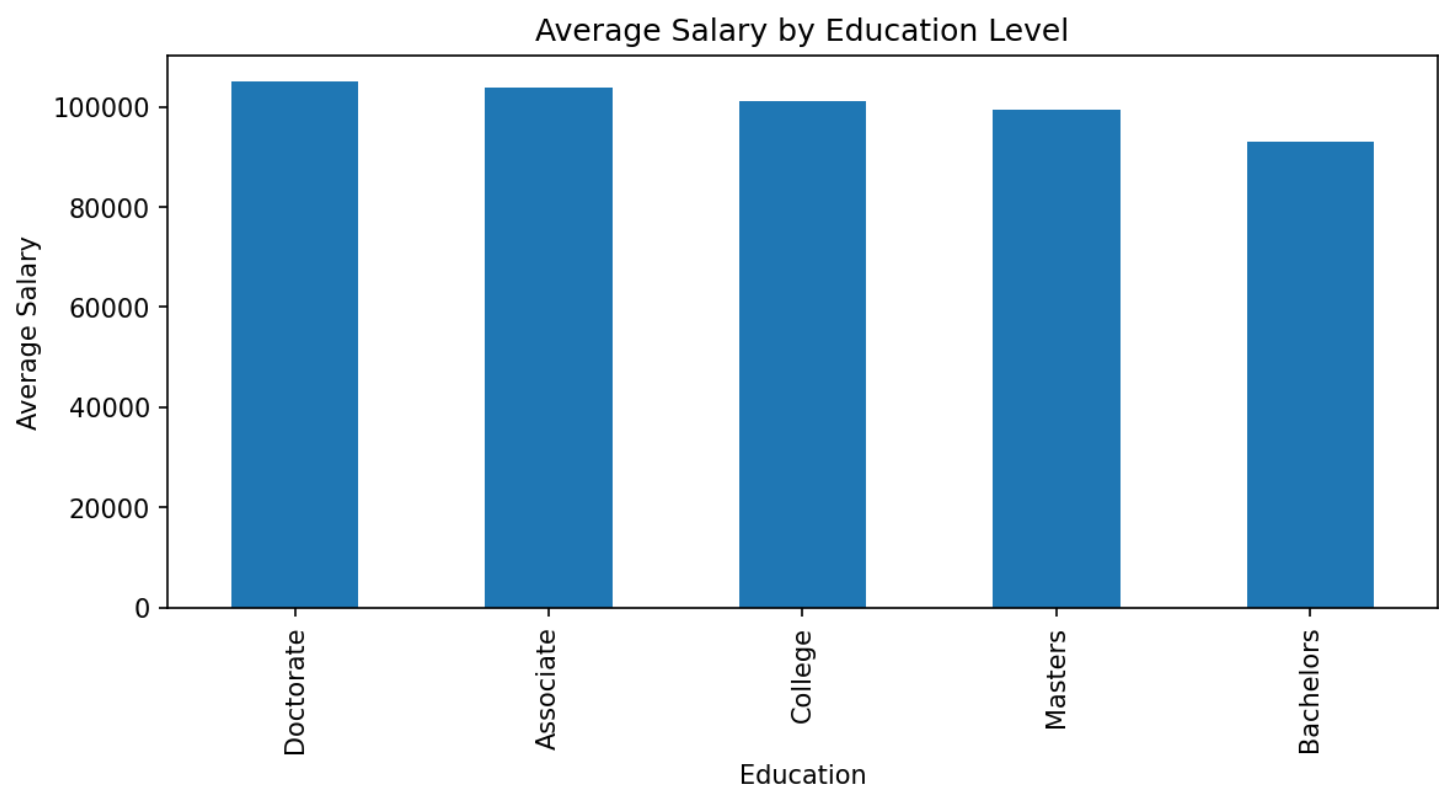
Average Salary by Region



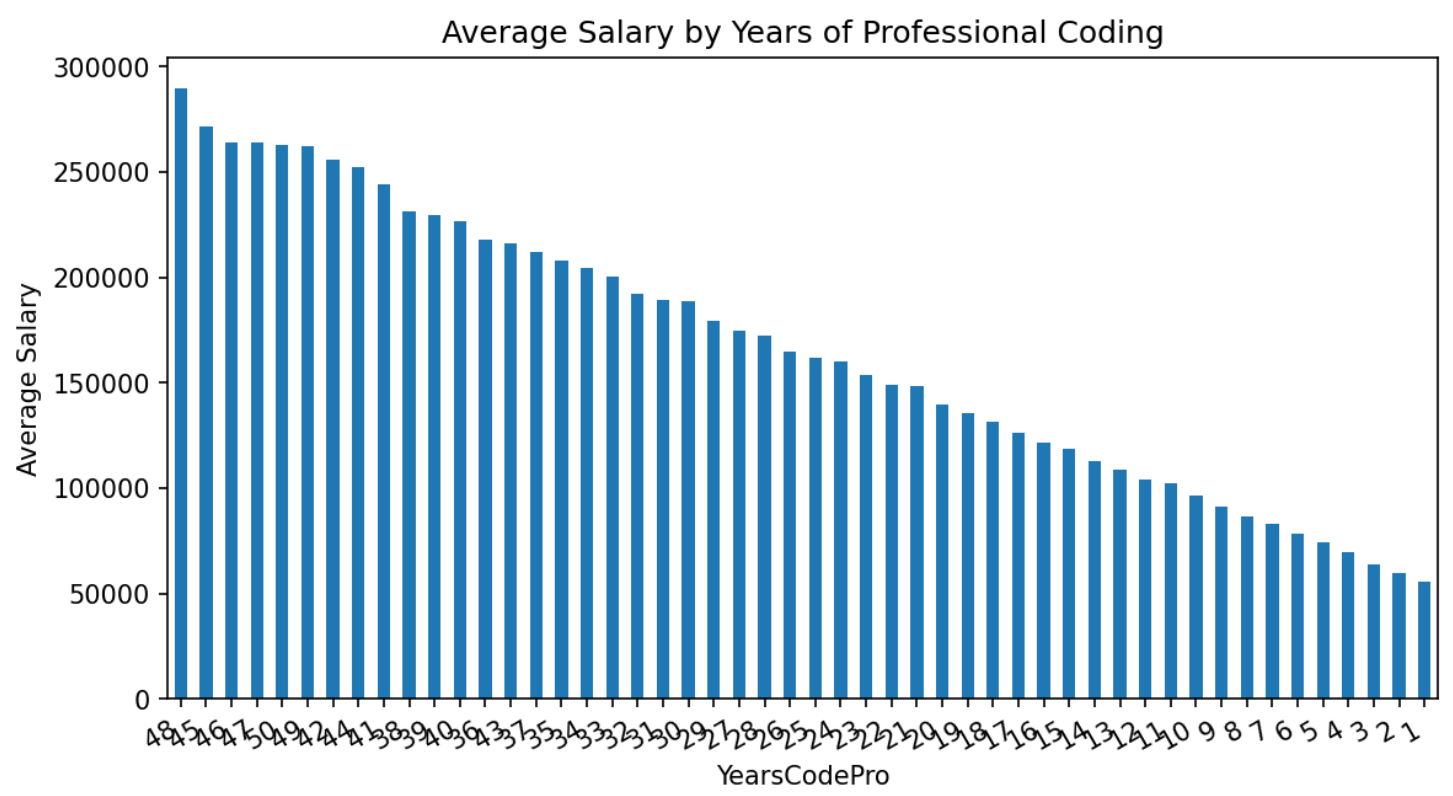
Average Salary by Work Mode



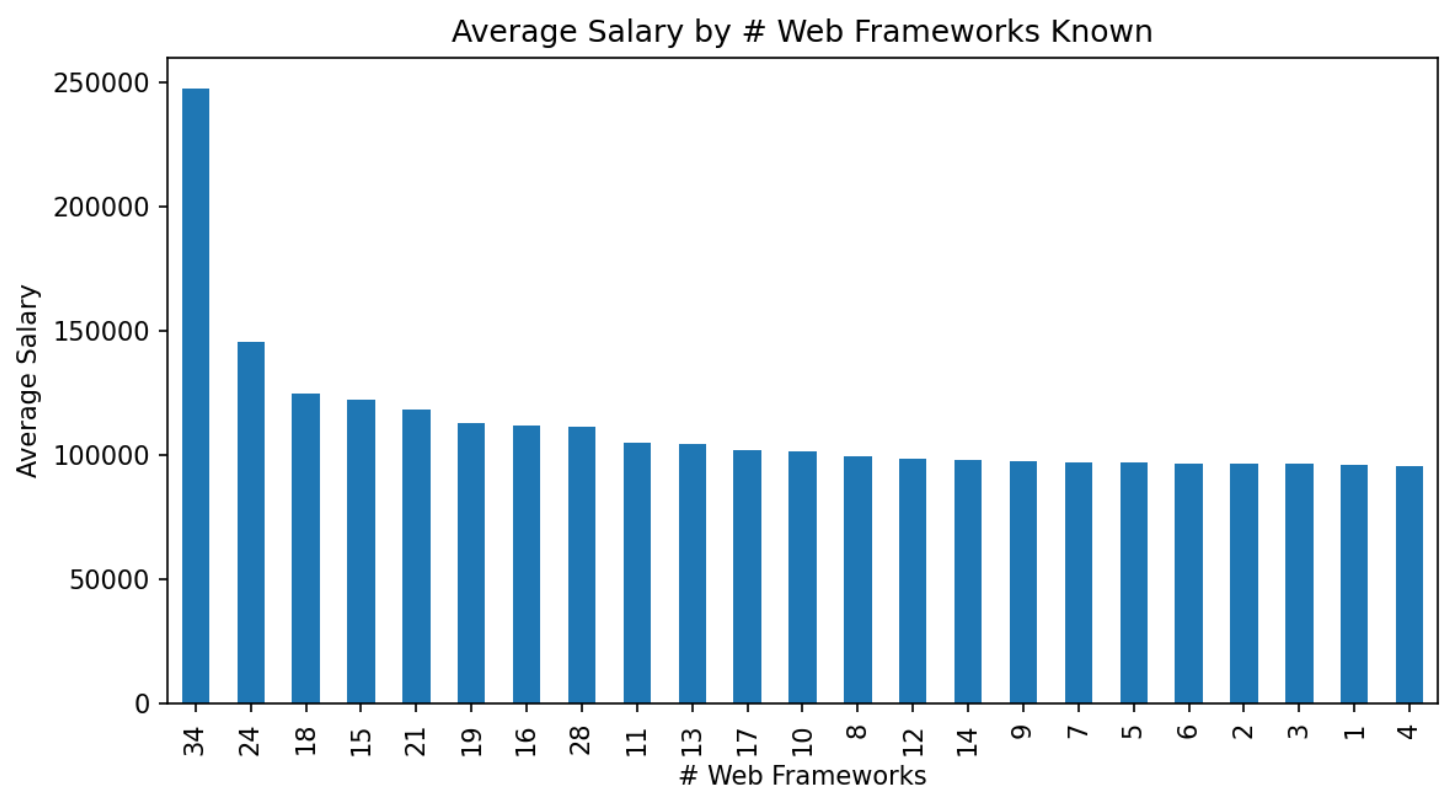
Average Salary by Education Level



Average Salary by Experience (YearsCodePro)



Average Salary by # Web Frameworks Known



# Trend Tables

## Average Salary by Org Size

1:	\$117513.11
1-100:	\$94028.83
100-500:	\$97446.53
1000-5000:	\$100330.49
500-1000:	\$99878.72
5000+:	\$99143.55
Unknown:	\$95847.01

## Average Salary by Region

Africa:	\$51742.15
Asia:	\$61297.78
Europe:	\$98165.05
North America:	\$118229.12
South America:	\$76963.42
Oceania:	\$85436.07

## Average Salary by Work Mode

Remote:	\$102470.35
Hybrid:	\$94486.48
In-person:	\$81716.2

## Average Salary by Education

Associate:	\$103876.85
Bachelors:	\$93025.41
College:	\$101162.25
Doctorate:	\$104992.39
Masters:	\$99391.73

## Average Salary by Experience

1:	\$55560.95
2:	\$59743.43
3:	\$63971.56
4:	\$69511.24
5:	\$74370.22
6:	\$78523.15
7:	\$83403.13
8:	\$86877.47
9:	\$91057.53
10:	\$96652.52
11:	\$102518.3
12:	\$104241.72
13:	\$108878.18
14:	\$112666.82
15:	\$118776.75
16:	\$121605.88
17:	\$126360.42
18:	\$131881.72
19:	\$135786.01
20:	\$139538.34
21:	\$148530.34
22:	\$148824.82



23: \$153780.78  
24: \$160075.95  
25: \$161828.35  
26: \$164842.77  
27: \$174784.9  
28: \$172274.27  
29: \$179355.1  
30: \$188937.69  
31: \$189244.44  
32: \$192071.28  
33: \$200427.33  
34: \$204654.04  
35: \$208106.11  
36: \$217741.35  
37: \$212053.31  
38: \$231152.86  
39: \$229850.0  
40: \$226949.35  
41: \$244412.55  
42: \$255728.43  
43: \$216451.8  
44: \$252305.0  
45: \$271518.14  
46: \$263924.8  
47: \$263872.0  
48: \$289671.0  
49: \$262072.0  
50: \$262910.0

#### **Average Salary by # Web Frameworks Known**

1: \$96125.56  
2: \$96696.16  
3: \$96621.86  
4: \$95557.57  
5: \$97153.86  
6: \$96900.18  
7: \$97487.14  
8: \$99531.23  
9: \$97977.7  
10: \$101553.97  
11: \$104951.8  
12: \$98721.9  
13: \$104496.88  
14: \$98123.0  
15: \$122319.0  
16: \$112151.71  
17: \$102347.0  
18: \$125085.0  
19: \$112877.2  
21: \$118315.33  
24: \$145868.0  
28: \$111726.5  
34: \$247959.0