

HR ANALYTICS DASHBOARD

Count of Employees

1470

AttritionCount

1

AttritionRate

14.3...

Avg Age

37

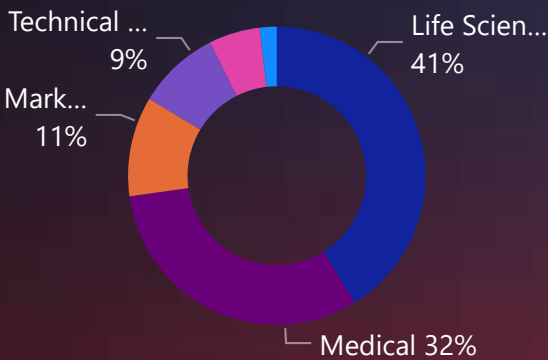
Avg. Monthly Income

6.5K

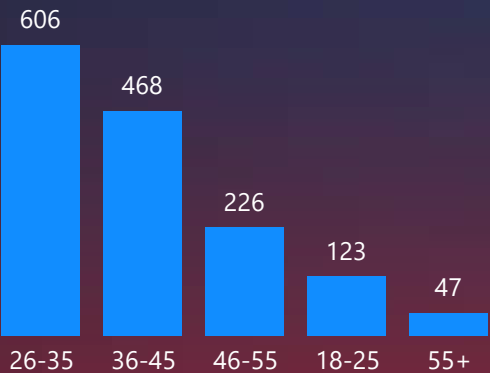
Years at Company

7.0

Attrition by Education



Attrition by Age



JobRole

JobRole	1	2	3	4	Total
Healthcare Representative	26	19	43	43	131
Human Resources	10	16	13	13	52
Laboratory Technician	56	48	75	80	259
Manager	21	21	27	33	102
Manufacturing Director	26	32	49	38	145
Research Director	15	16	27	22	80
Research Scientist	54	53	90	95	292
Sales Executive	69	54	91	112	326
Sales Representative	12	21	27	23	83
Total	289	280	442	459	1470

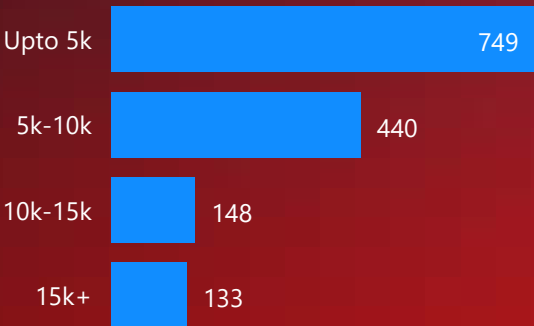
Attrition by Age



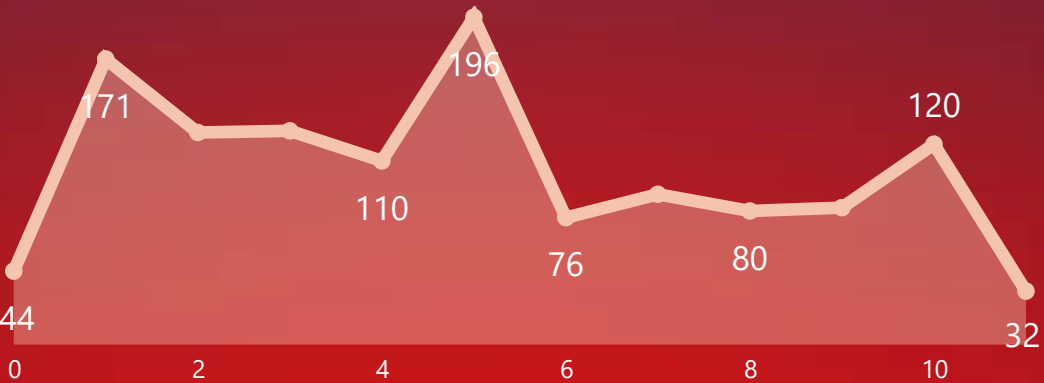
Department

- Human Resources
- Research & Development
- Sales

Attrition by Age



Attrition by Age



Attrition by Age

