

CREDIT CARD TRANSACTION REPORT

Q2 Q3 Q1 Q4

Week_Start_Date

All

REVENUE

55M

TOTAL INTEREST

8M

TOTAL TRANS
COUNT

656K

TOTAL TRANS
AMOUNT

45M

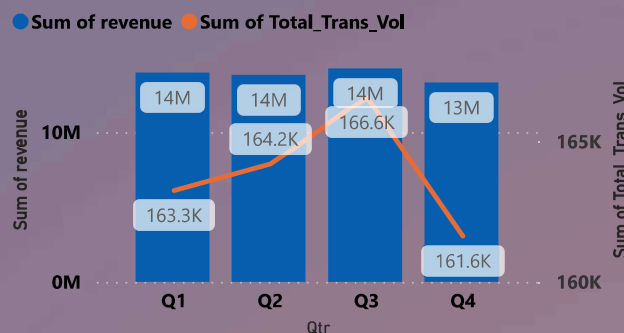
F M

Silver Blue Gold Platinum

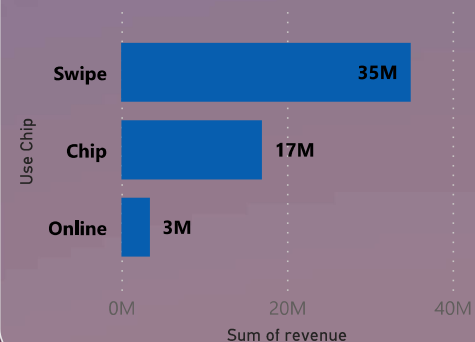
med income low income high income

Card_Category	Sum of revenue	Sum of Total_Trans_Amt	Sum of Interest_Earned
Blue	46139398	36957875	6495888
Gold	2454072	2024078	373784
Platinum	1135608	953314	161629
Silver	5586332	4586746	812081
Total	55315410	44522013	7843382

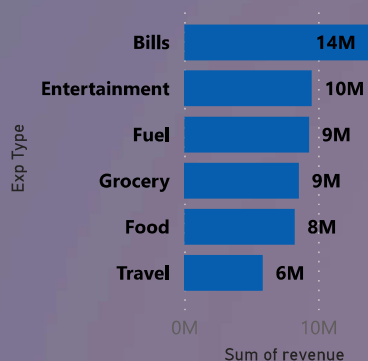
Sum of revenue and Sum of Total_Trans_Vol by Qtr



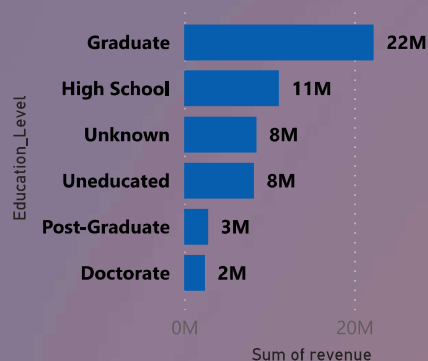
Revenue by card chip



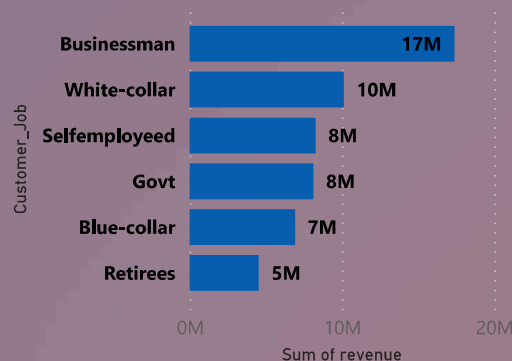
Revenue by Exp Type



Revenue by Education level



Revenue by cus job



Revenue by card catgory

