

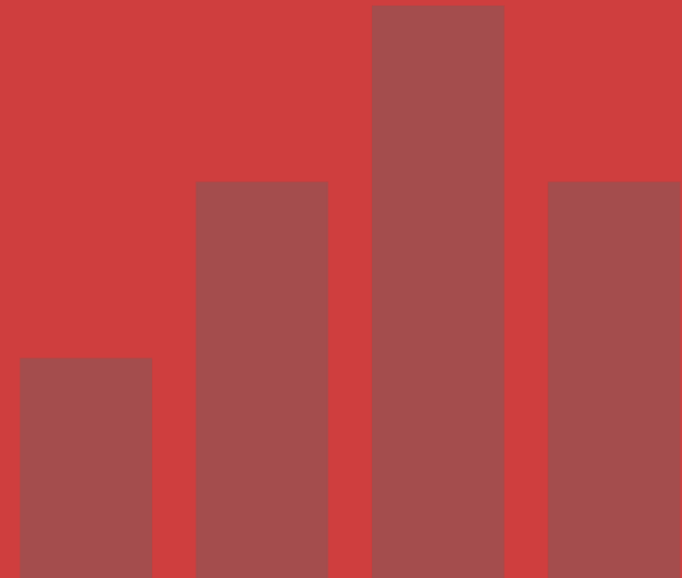


Microsoft

Power BI

Marketing & Sales

[View in Power BI](#) ↗



Last data refresh:
25-09-2024 15:48:32 UTC

Downloaded at:
25-09-2024 16:21:05 UTC

Piyush Singh

Marketing & Sales

Overview

Sales Rep

Details

\$ 2,28,16,821.38

Revenue won

14.84%

YOY Growth

140.51%

ROI

\$2.41

Revenue Efficiency

47.61

Avg. dealclosed in days

83.79%

Conversion Rate

\$95,34,671.00

AnnualMBudget

\$844.97

CAC

Revenue by Top-10 Industries

Marketing Budget Revenue won

2019

2020

2021

\$5M

\$0M

Agriculture Food & Beverage Healthcare Financial Services Industrial IT/Technology Construction Energy Military Medical Devices

Loss 59 (16.21%)

Closed Won
305 (83.79%)

Revenue by Team Size

10 to 20 19.12%

51 to 100 20.34%

Less than 10 20.02%

More than 100 20.31%

21 to 50 20.2%

Revenue by Lead Source

Revenue Revenue won

\$8.11M

\$8M

\$5.75M

\$5.24M

\$2.97M

\$0.29M

\$0.21M

\$0.13M

\$0.12M

\$0.09M

\$0.01M

D

C

A

E

I

F

J

N

L

M

Revenue by Sales Representative

100%

Daniel

\$6.97M

Sarah

\$6.28M

Sam

\$6.02M

Cliff

\$3.67M

52.6%

Overview

Sales Rep

Details

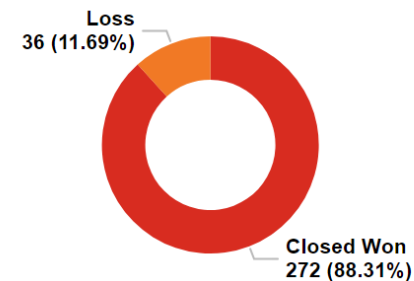
308
Accounts

88.31%
Conversion Rate

\$1,88,03,213.55
Revenue

99.69%
Revenue Closedwon

Count of Account Number by Stage



Revenue by Month & PY

2019

2020

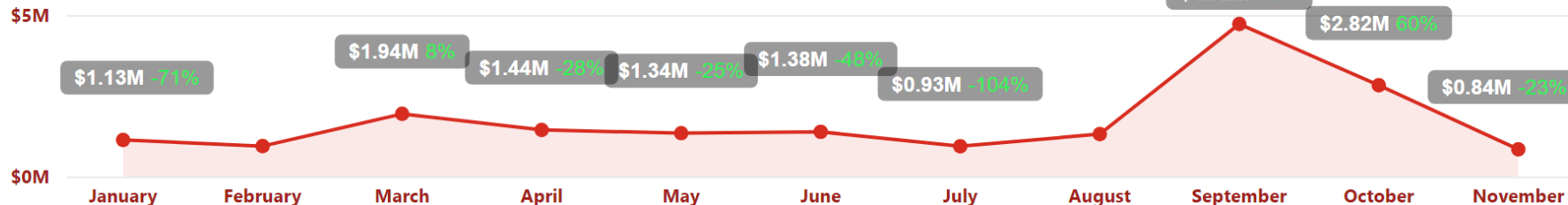
2021

Cliff

Daniel

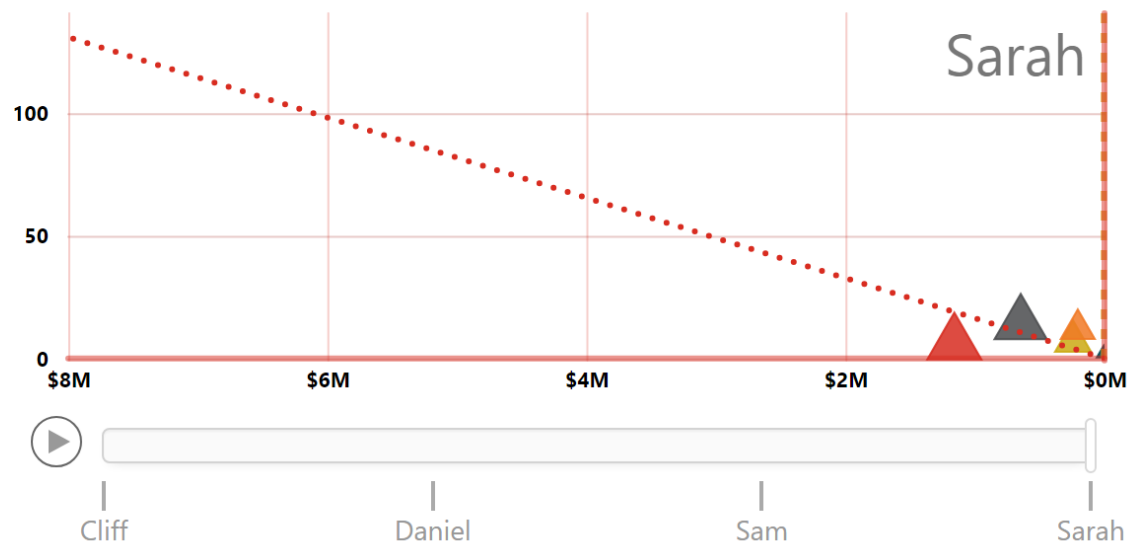
Sam

Sarah

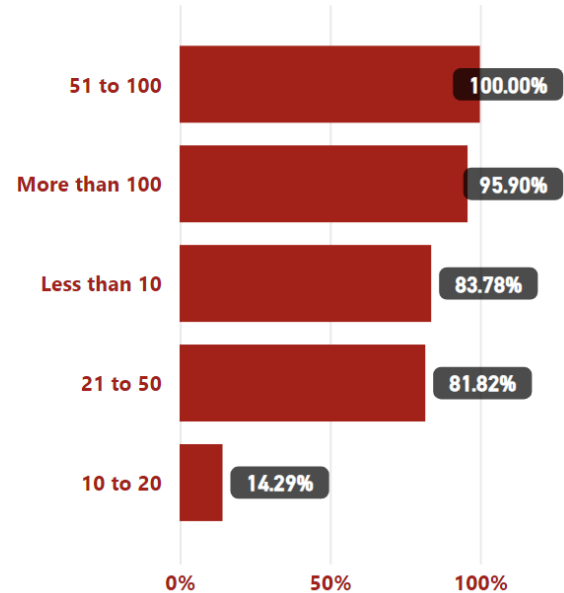


Correlation Revenue (Team size & Count Account)

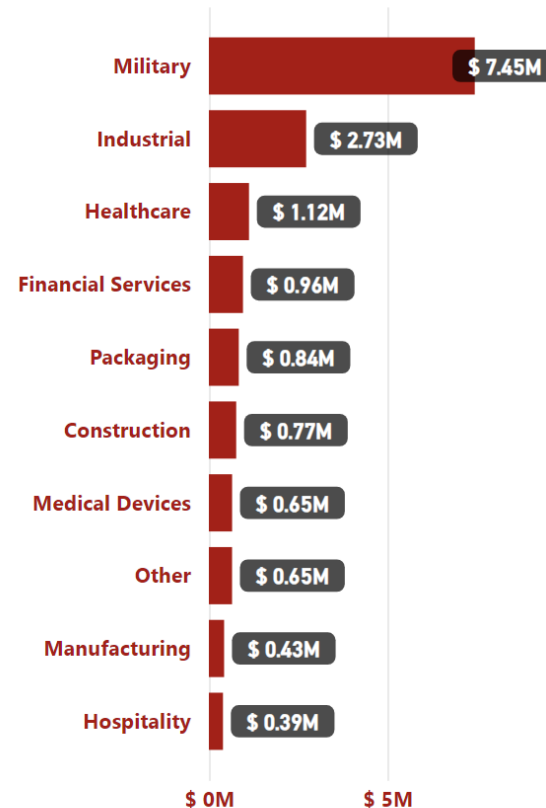
Size of Sales Team: <10, >10, >100, 21-50, 51-100



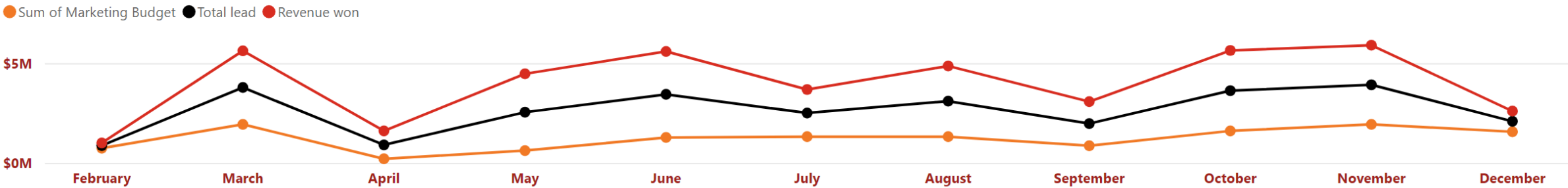
Deal Closed won Conversion Rate



Top 10 Industries Revenue won



Revenue by Top-10 Industries



Account Number	Amount	Sales Rep	Lead Source	Industry	Created Date	Close Date	Age	Type	Stage	Marketing Budget	Conversion Rate	Re_won	Revenue won
1001	50,433.75	Cliff	Web	Utilities	01-01-2019	18-05-2019	137	New Business	Closed Won	\$8,21,954.00	100.00%	100.00%	\$ 50,433.75
1002	450.00	Daniel	ISA Conference	Manufacturing	02-01-2019	22-03-2019	79	New Business	Loss	\$4,10,977.00			
1003	46,485.00	Sarah	Other	Manufacturing	04-01-2019	11-03-2019	66	New Business	Closed Won	\$4,10,977.00	100.00%	100.00%	\$ 46,485.00
1003	51,750.00	Sarah	Other	Manufacturing	06-01-2019	28-03-2019	81	Existing Business	Closed Won	\$4,10,977.00	100.00%	100.00%	\$ 51,750.00
1003	89,100.00	Sarah	Other	Manufacturing	05-01-2019	30-03-2019	84	New Business	Closed Won	\$4,10,977.00	100.00%	100.00%	\$ 89,100.00
1003	1,26,978.75	Sarah	Self-Generated	Manufacturing	03-01-2019	10-03-2019	66	New Business	Closed Won	\$4,10,977.00	100.00%	100.00%	\$ 1,26,978.75
1004	27,000.00	Sam	Self-Generated	Other	09-01-2019	17-03-2019	67	Existing Business	Closed Won	\$2,46,586.00	100.00%	100.00%	\$ 27,000.00
1004	90,000.00	Sam	Web	Other	08-01-2019	19-03-2019	70	Existing Business	Closed Won	\$2,46,586.00	100.00%	100.00%	\$ 90,000.00
1004	72,000.00	Sam	Web	Other	07-01-2019	24-03-2019	76	New Business	Closed Won	\$2,46,586.00	100.00%	100.00%	\$ 72,000.00
1005	5,03,831.25	Cliff	Other	Consulting Services	10-01-2019	26-03-2019	75	New Business	Closed Won	\$2,05,489.00	100.00%	100.00%	\$ 5,03,831.25
1006	24,705.00	Daniel	Self-Generated	Heavy Duty Trucking	11-01-2019	23-02-2019	43	Existing Business	Closed Won	\$2,46,586.00	100.00%	100.00%	\$ 24,705.00
1007	36,787.50	Daniel	Other	Industrial	13-01-2019	24-02-2019	42	Existing Business	Closed Won	\$2,46,586.00	100.00%	100.00%	\$ 36,787.50
1007	3,72,836.25	Daniel	Referral	Industrial	12-01-2019	03-03-2019	50	Existing Business	Closed Won	\$2,46,586.00	100.00%	100.00%	\$ 3,72,836.25
1008	2,860.31	Daniel	Call In	Financial Services	14-01-2019	11-03-2019	56	New Business	Loss	\$2,87,684.00			
1009	69,682.50	Cliff	Web	Transportation/Logistics	15-01-2019	26-02-2019	42	New Business	Closed Won	\$2,46,586.00	100.00%	100.00%	\$ 69,682.50
1010	4,495.50	Daniel	Other	Agriculture	16-01-2019	04-03-2019	47	New Business	Closed Won	\$8,21,954.00	100.00%	100.00%	\$ 4,495.50
1011	2,812.50	Sarah	Referral	Construction	17-01-2019	03-03-2019	45	New Business	Loss	\$2,05,489.00			
1012	15,468.75	Sam	Other	Healthcare	19-01-2019	10-03-2019	50	Existing Business	Closed Won	\$6,16,466.00	100.00%	100.00%	\$ 15,468.75
Total	1,95,28,741.53										84.38%	99.54%	\$ 1,94,39,672.47