

Legacy Baton Rouge Crime Incident Analysis

93.45%
% None Privention Crime

4.56%
% of Crime Privention

200K


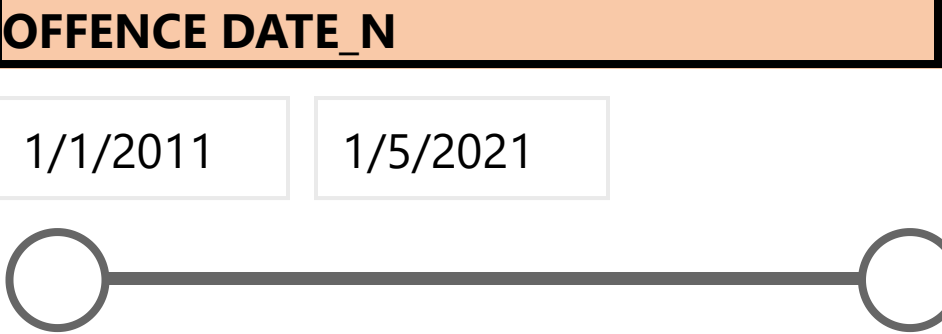
Total Crime

196K

CRIME COMMITTED

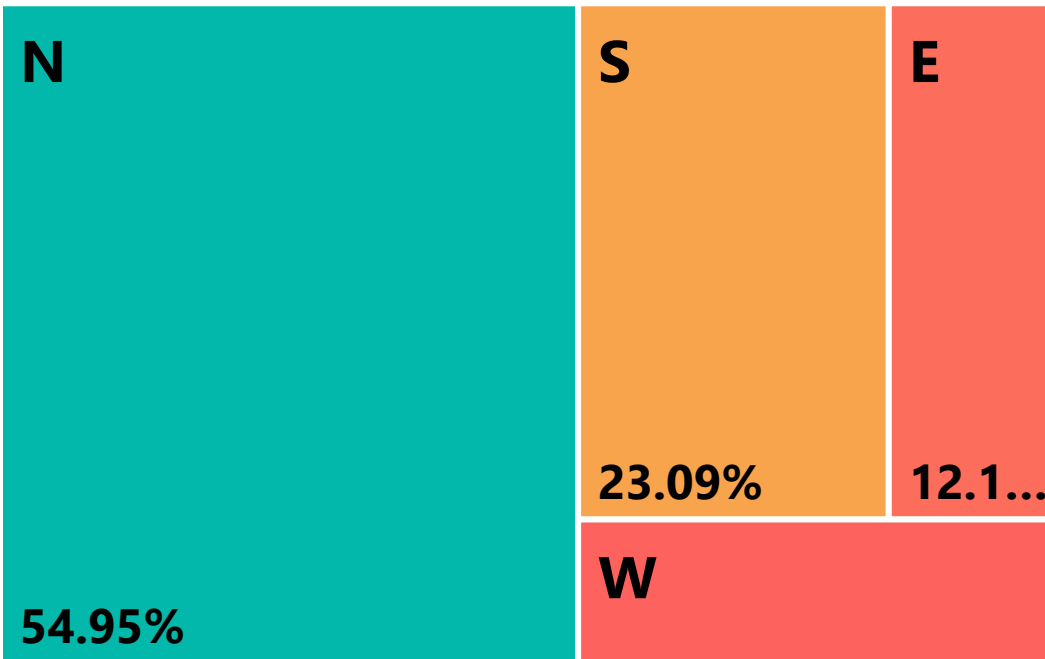
4157

CRIME ATTEMPTED

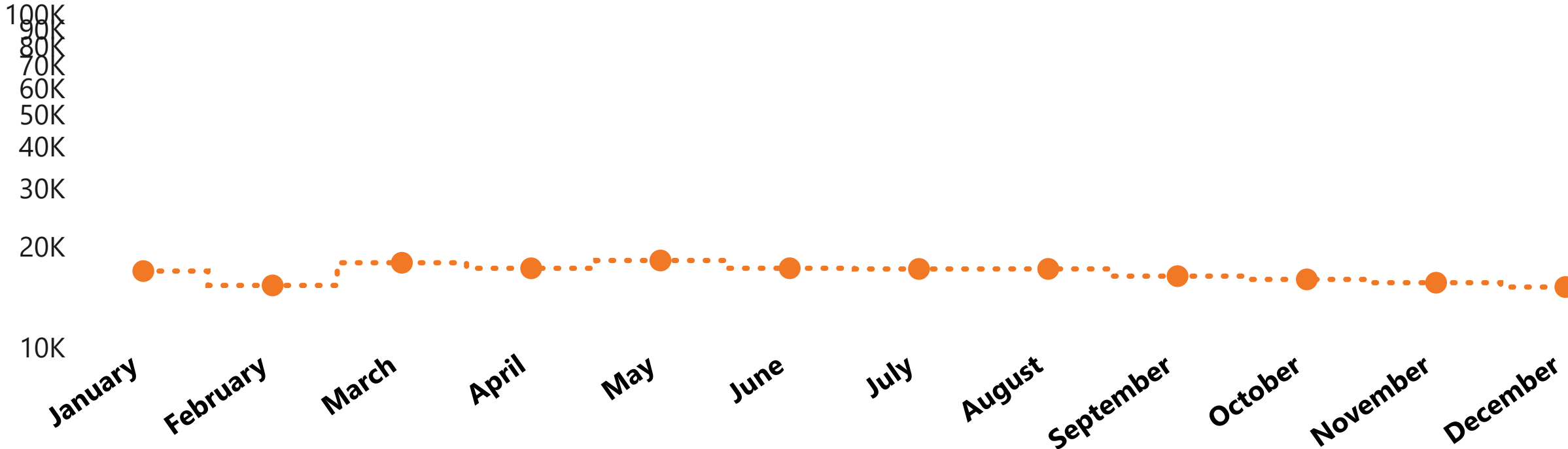


STREET DIRECTION

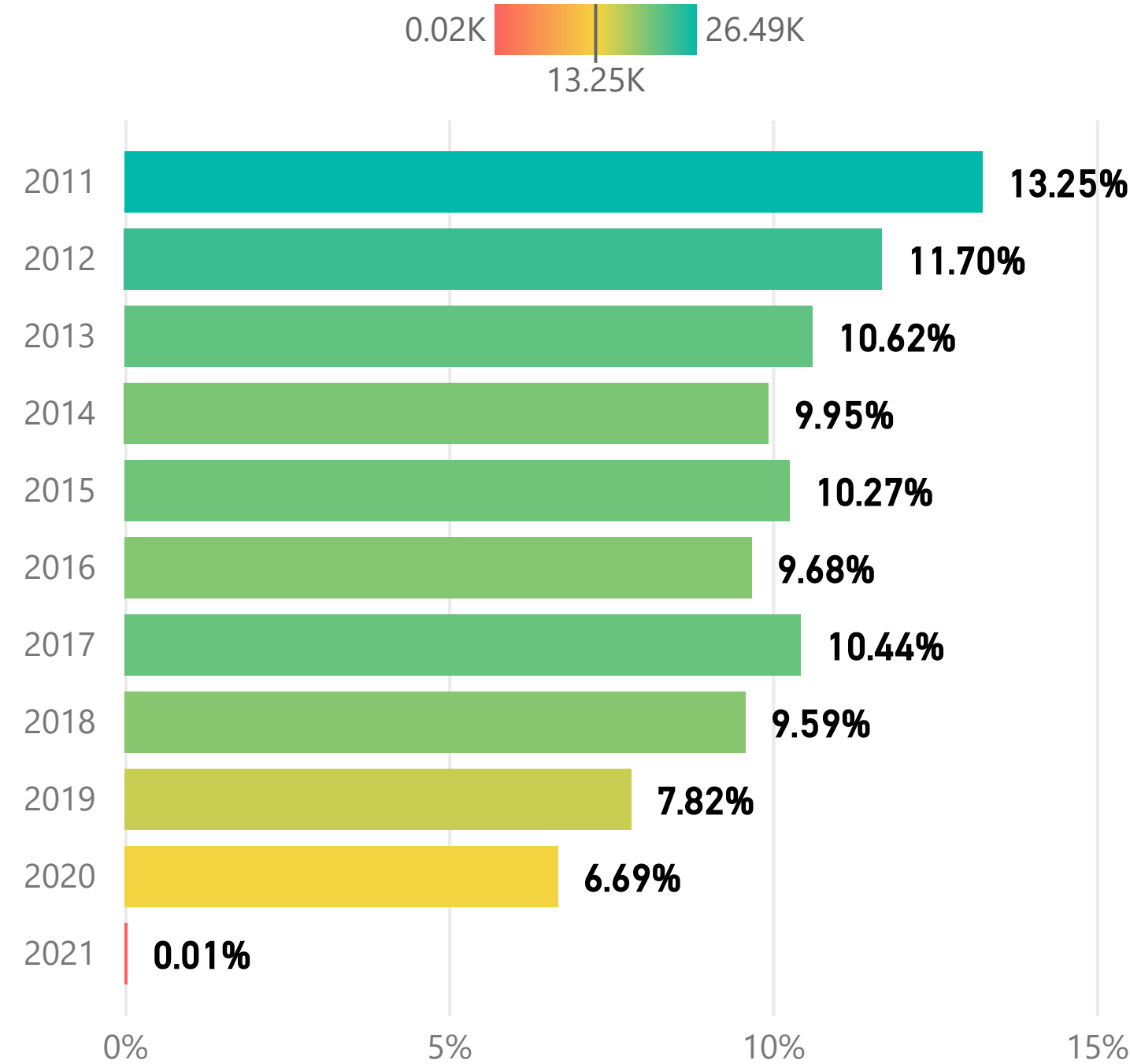
N S E W



Per Day Crime record



CRIME by Year

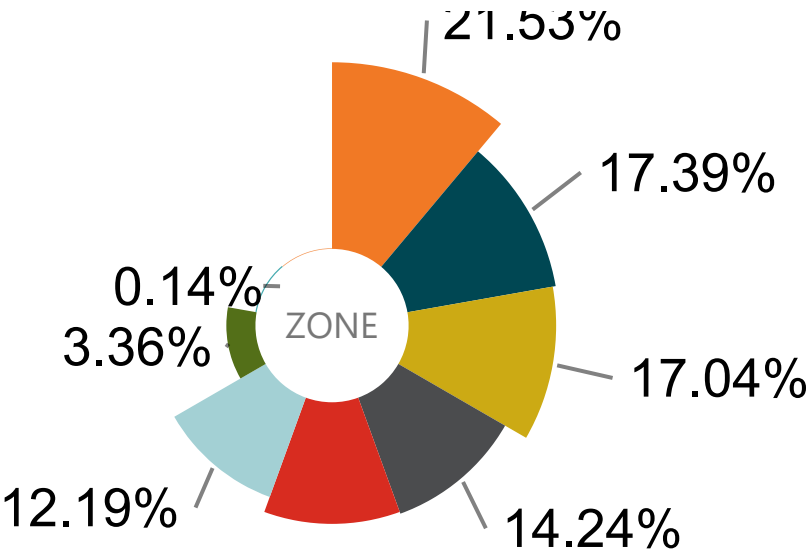


Top 20 Locations Most Crime Happen



ZONE

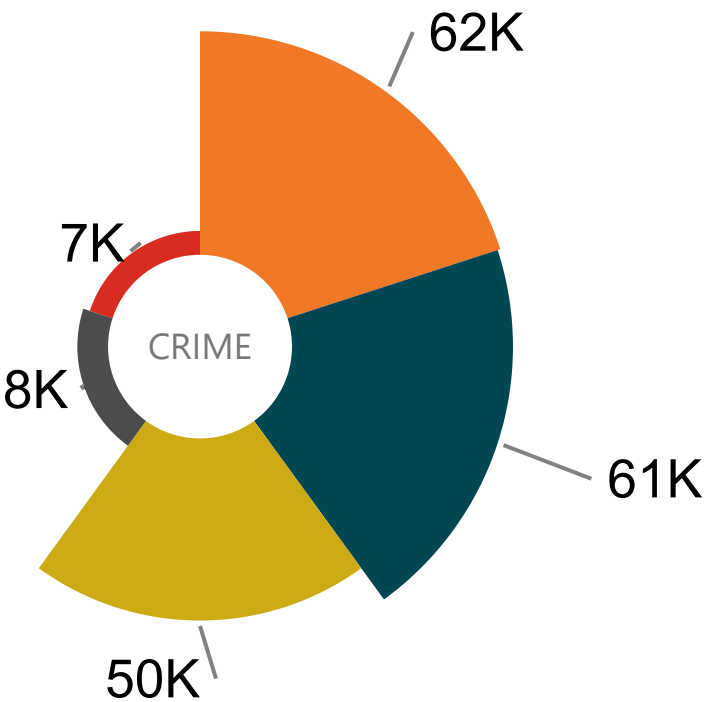
ZONE C D B F A E G T H



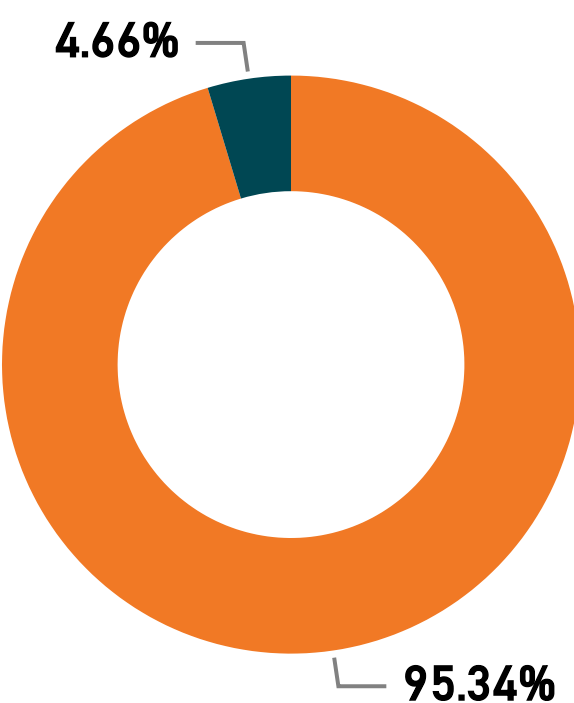
CRIME

VICE
VEHICLE BUR...
THEFT
SEXUAL ASS...
RESIDENTIAL...

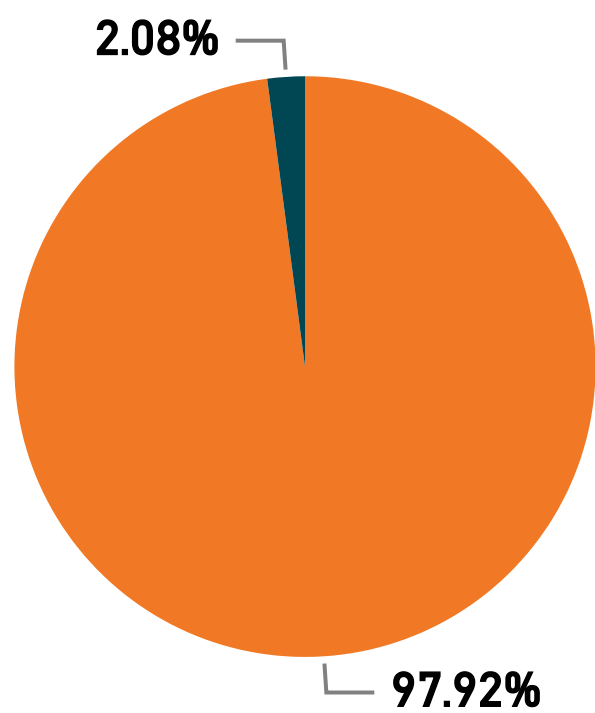
Top Most Crime



% of Crime Privention



CRIME by COMMITTED & ATTEMPTED



OFFENCE DATE_N

1/1/2011

1/5/2021

DIRECTIONS

STREET DIRECTION	% of Attempted	% of Comitted
N	2.14%	97.86%
W	2.09%	97.91%
S	2.01%	97.99%
E	1.94%	98.06%
Total	2.08%	97.92%

Top 20 Crime streat Name

STREET NAME	%GT Count of CRIME
ACADIAN	2.24%
AIRLINE	12.28%
ARDENWOOD	2.98%
BOB PETTIT	4.03%
CHOCTAW	2.23%
COLLEGE	3.18%
CORTANA	2.40%
FLORIDA	15.04%
FOSTER	4.15%
GOVERNMENT	4.05%
GREENWELL SPRINGS	3.02%
HIGHLAND	5.64%
LOBDELL	2.41%
NICHOLSON	3.37%
NORTH	3.56%
PERKINS	4.00%
PLANK	12.95%
SCENIC	5.00%
SHERWOOD FOREST	5.13%
Total	100.00%

ZONE: All

A

B

C

D

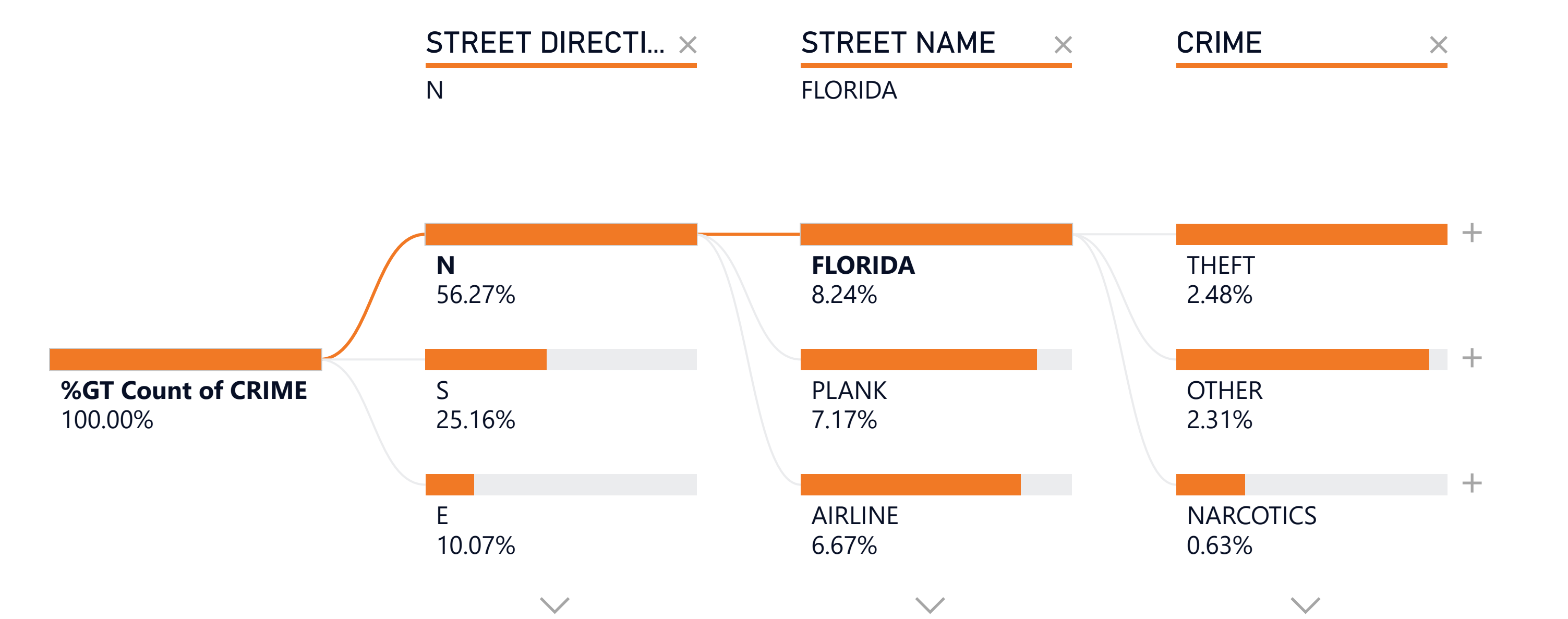
E

F

G

H

T



Zone wise crime

CRIME	A	B	C	D	E	F	G	H	T
VICE	19.51%	19.25%	18.60%	15.25%	10.34%	11.76%	3.49%		1.81%
VEHICLE BURGLARY	14.65%	16.47%	23.63%	15.97%	13.61%	11.83%	3.81%		0.02%
THEFT	12.22%	19.98%	18.08%	16.09%	13.95%	13.79%	5.54%	0.27%	0.07%
SEXUAL ASSAULT	15.51%	15.83%	20.47%	18.28%	14.07%	12.79%	3.04%		
RESIDENTIAL BURGLARY	12.50%	13.40%	21.28%	19.18%	14.88%	17.00%	1.74%		0.02%
OTHER	14.63%	16.47%	25.21%	17.03%	10.23%	13.49%	2.86%	0.03%	0.05%
NUISANCE	20.63%	16.17%	20.74%	16.70%	8.45%	15.11%	2.03%	0.14%	0.02%
NON-RESIDENTIAL BURGLARY	16.31%	17.86%	16.66%	18.75%	11.48%	14.53%	4.37%	0.02%	0.03%
NARCOTICS	14.54%	16.01%	23.47%	16.39%	12.81%	13.67%	2.24%	0.03%	0.84%
JUVENILE	12.27%	15.18%	21.64%	19.41%	12.97%	15.43%	2.88%	0.09%	0.12%
INDIVIDUAL ROBBERY	14.59%	17.39%	20.08%	18.21%	12.82%	15.44%	1.47%		
HOMICIDE	13.45%	19.02%	18.84%	19.90%	10.89%	15.21%	2.57%		0.13%
FIREARM	12.67%	16.62%	20.85%	18.67%	11.92%	15.50%	3.08%		0.71%
CRIMINAL DAMAGE TO PROPERTY	13.88%	15.57%	20.62%	19.62%	12.28%	15.12%	2.88%	0.01%	0.02%
BUSINESS ROBBERY	15.22%	19.81%	25.85%	13.53%	9.90%	13.04%	2.66%		
BATTERY	11.48%	16.15%	19.82%	18.91%	12.06%	16.12%	2.38%	0.01%	0.02%
Total	14.03%	17.04%	21.53%	17.39%	12.19%	14.24%	3.36%	0.08%	0.14%