



Welcome to the AUSTINTEL Real Estate Insights Tool!

In this tool, you will find a variety of views to help you evaluate current listings in the Austin, Texas area. Please use the buttons to the right to navigate these views and have fun exploring!



Tool Designed by Piyush Dhondiyal



Summary Insights: An overview of current properties available in Austin, Texas, including metrics around pricing, living area and lot size.



Location View: An interactive map to help you find the right properties for your search. Hover on any property to learn more and filter to discover more.



School View: Evaluate Austin, Texas properties based on nearby schools and find communities in the area that fit your family's education preferences.



Feature View: Uncover more about the latest trends in Austin housing using AI tools to surface what home features are driving current home prices in the area.

Austin Housing Data Insights : Summary

View



Filter Panel

Property count

15,171

Median Home Price

\$4,05,000

Median of Living Area (Sq.Feet)

1,975

Median of Lot Size (Sq.Feet)

8,276

Average Home Price : \$5,12,768

Most Expensive Home : \$13.5M

Least Expensive Home : \$5.5K

Average Living Area : 2,208

Largest Living Area : 1,09,292

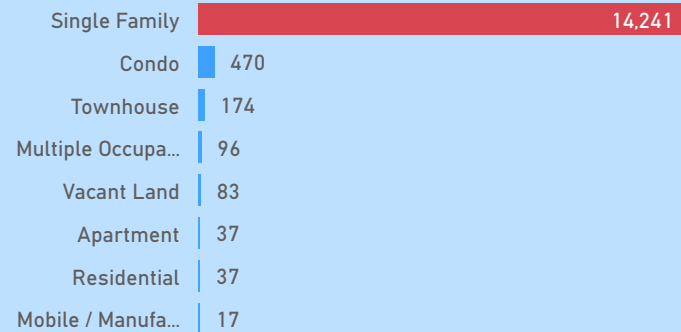
Smallest Living Area : 300

Average of Lot Size : 1,19,084

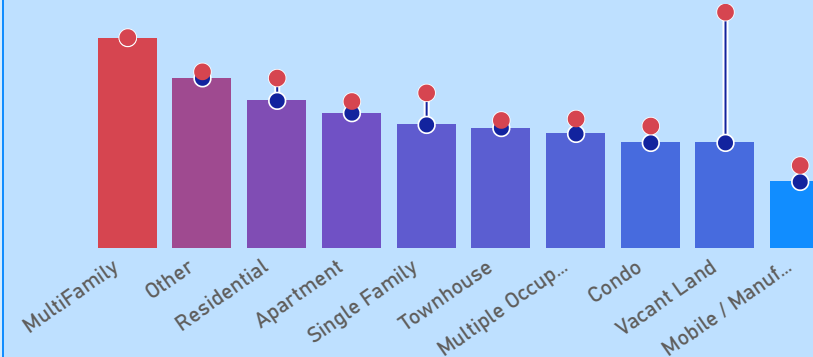
Largest Lot Size : 1,50,84,82,800

Smallest Lot Size : 100

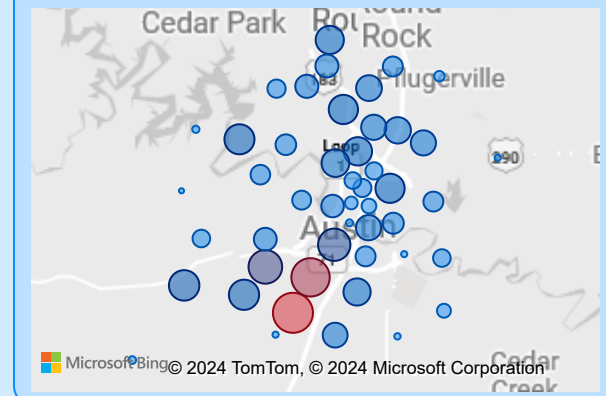
of Properties Available by Home Type



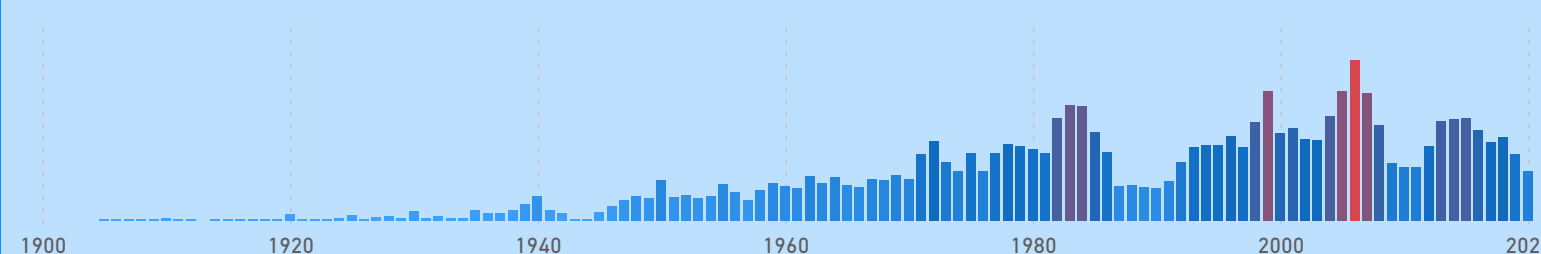
Difference Between Median And Average Home Price



Of Properties Available By Zipcode



Of Properties Available By Built Year



Of Properties By Feature

