



## Count of Employee ID

8.17K

### Average of Salary

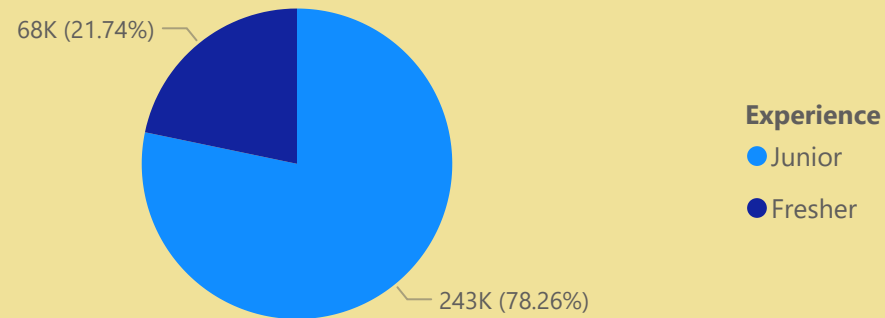
11

## Count of Department

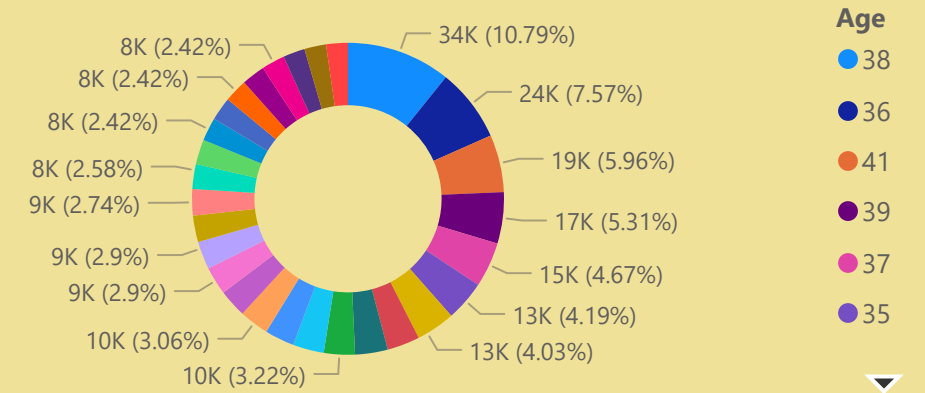
## Country

- ☐ Australia
- ☐ India
- ☐ Mexico
- ☐ South Korea
- ☐ USA

### Sum of Salary by Experience

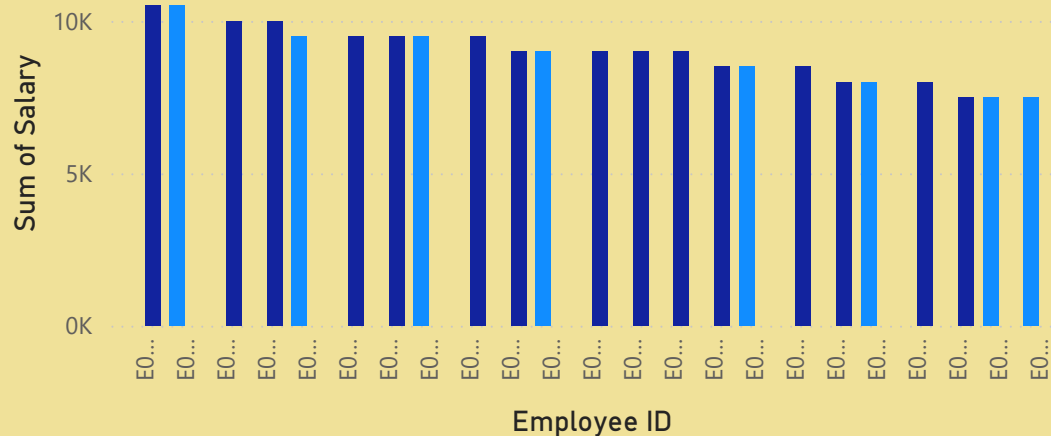


### Sum of Salary by Age



## Sum of Salary by Employee ID and Date of Join

**Date of Join** ● 2020 ● 2022



## Sum of Salary by Department

Department	Sum of Salary
Business	16000
Creative	7000
Customer Service	14000
Data	17000
Finance	23000
HR	9000
Human Resources	18500
Marketing	63000
Operations	26000
Sales	26500
Technology	90500

### Sum of Year by Total Attendance and Gender

**Gender** ● Female ● Male

