

Super Store Sales Dashboard

Central

East

South

West

Sales

522.44K

Sum of Sales

Quantity

7298

Sum of Quantity

Profit

68K

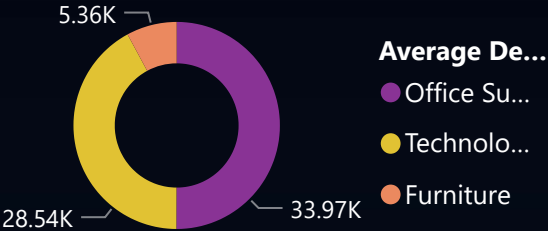
Sum of Profit

Sales

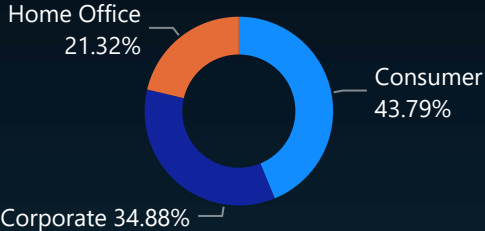
9

Average of AvgDeli...

AverageProfitByCategory

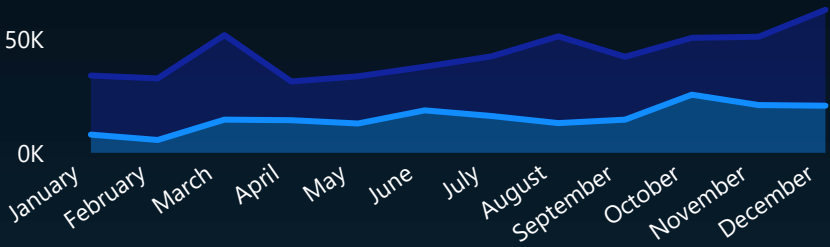


Sum of Sales by Segment



Sum of Sales by Month and Year

Year ● 2019 ● 2020



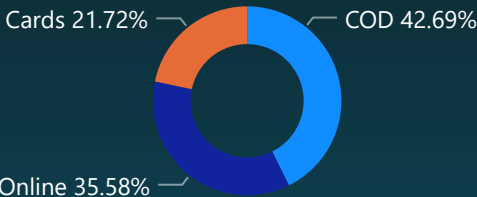
Sum of Sales by Ship Mode



Sum of Profit by State

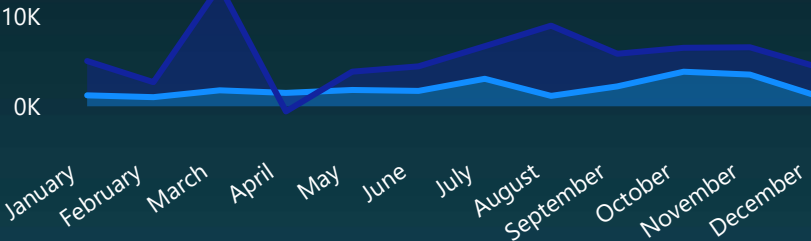


Sum of Sales by Payment Mode

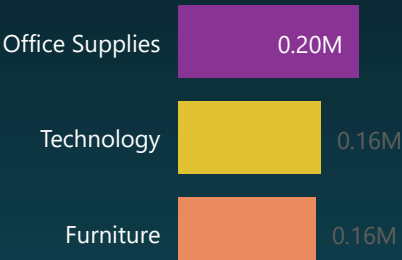


Sum of Profit by Month and Year

Year ● 2019 ● 2020



Sum of Sales by Category



Sum of Sales by Sub-Category



Sales Forecasting

