



Maharashtra State Board of Technical Education

HALL TICKET FOR MS-CIT EXAMINATION (July 2022)

Seat No. : N316871133 **MKCL Learner ID** : 318427982205311 **Person with Disability** : No
Candidate Name : DURGULE SAKSHI ANIL
Mode of Study : Regular **Gender** : Female **Date of Birth** : 25-09-2004

Exam Center : 32210036


NOBLE COMPUTER INSTITUTE

BULDANA ROAD, OPP. OF G. V. M. HIGH SCHOOL, MALKAPUR, TAH MALKAPUR DIST BULDHANA
 City:MALKAPUR, Tal.:MALKAPUR, Dist.:BULDHANA
 Pincode:443101 Phone:9423762451



Candidate's Photograph

Exam Date : 12-Aug-2022
Reporting Time : 10:15 AM
Exam Time : 10:45 AM-11:45 AM



Candidate's Signature

[Signature]

Secretary

M.S.Board of Technical Education

Note: If there is any complaint from any candidate about malpractice regarding this examination, the candidate can send e-mail directly to mscitexam@msbte.com

Instructions

- The candidate having incorrect Name printed on the Hall Ticket should submit their application for name correction as per MSBTE Circular dated 21 June 2008, within 20 days from the date of displaying candidate Hall Tickets for respective exam event.
- Candidates are informed that they are liable for punishment for involvement in Malpractice as per MSBTE Circular dated 19 March 2012.
- For ensuring fair conduct and transparency of the examination, candidate's Video, Audio and Random screen shots will be recorded throughout the exam duration by Camera. This recorded data will be used for the monitoring purpose of examination.
- For rescheduling criteria please refer MSBTE circular No. MSBTE/D70/MSCIT/2010/2478 Dt. 19 May 2010.
- The candidate having wrong photo on the MS-CIT exam Hall Ticket will not be allowed for appearing the MS-CIT exam. Even if it is informed by the ALC or Candidate that the uploaded photograph is not of the candidate after the exam is over, the same examination shall also be treated as cancelled.
- Candidates are informed to appear for this Exam, only if the Photo, Signature and Name (Spelling) is correct on Hall Ticket.
- Report at Exam Center 30 minutes before Exam Schedule.
- Candidate should present this Hall Ticket for verification along with at least one original(not photocopy or scanned copy) Valid Photo Identity Card/Proof like Passport/Election Card/Pancard/Driving License/Aadhaar-UID Card/Govt. ID Card/School ID/College ID while appearing for the examination.
- Click on Start Examination button to start the examination. Your time of 60 minutes(1 Hour) starts only after you select Start Examination button.
- Total no. of questions is 50, with One mark each.
- All the questions in the examination are divided into 3 levels.
 - Level 1 = Low Difficulty
 - Level 2 = Medium Difficulty
 - Level 3 = High Difficulty
- Each level consists of Objective and Practical questions
- Candidate should click on **Objective** / **Practical** button of any level to solve the questions.
- All the questions of a particular type in a particular level will be displayed in a vertically scrolled window.
- Candidate must Click the **Submit Answer** button displayed after every question, after selecting the option so as to submit the answer.
- A question once submitted, shall be removed from the list and its number shall be disabled in the question display.
- It is mandatory to pass in each section: Objective and Practical.
 Minimum percentage (%) of passing in each section is 40%
 - Minimum marks for passing in Practical = 14
 - Minimum marks for passing in Objective = 6
 - Total minimum marks for passing = 20
- Examination can be terminated by clicking on **End Examination** button. It will be automatically terminated if the total time set to solve the exam is over.
- In case the examination terminates due to Software/ Hardware issues (if the machine/ software hangs), the Candidate will be rescheduled and allowed to reappear for the examination. In such case, the elapsed time, question record, i.e. solved and unsolved questions, and answers, till the time of exam termination shall be maintained by the examination software. Remaining questions shall be displayed for the rescheduled attempt to be solved in remaining time.
- You are requested to spend a moment to fill the **Feedback Form** after completion of exam, without which the provisional eCertificate will not be issued.
- You are requested to collect your **Provisional Statement of Marks** from Exam Controller/Exam Center after the completion of exam.
- Click on **Start Examination** button to start the examination. Your time of 60 minutes (1 Hour) starts only after you select **Start Examination** button.



Maharashtra State Board of Technical Education

HALL TICKET FOR MS-CIT EXAMINATION (July 2022)

Seat No. : N316858147 **MKCL Learner ID** : 317466052205261 **Person with Disability** : No
Candidate Name : GAIKWAD PALLAVI RAJU
Mode of Study : Regular **Gender** : Female **Date of Birth** : 13-10-2004

Exam Center : 32210036


NOBLE COMPUTER INSTITUTE

BULDANA ROAD, OPP. OF G. V. M. HIGH SCHOOL, MALKAPUR, TAH MALKAPUR DIST BULDHANA
 City:MALKAPUR, Tal.:MALKAPUR, Dist.:BULDHANA
 Pincode:443101 Phone:9423762451



Candidate's Photograph

Exam Date : 12-Aug-2022
Reporting Time : 10:15 AM
Exam Time : 10:45 AM-11:45 AM



Candidate's Signature

[Signature]

Secretary

M.S.Board of Technical Education

Note: If there is any complaint from any candidate about malpractice regarding this examination, the candidate can send e-mail directly to mscitexam@msbte.com

Instructions

- The candidate having incorrect Name printed on the Hall Ticket should submit their application for name correction as per MSBTE Circular dated 21 June 2008, within 20 days from the date of displaying candidate Hall Tickets for respective exam event.
- Candidates are informed that they are liable for punishment for involvement in Malpractice as per MSBTE Circular dated 19 March 2012.
- For ensuring fair conduct and transparency of the examination, candidate's Video, Audio and Random screen shots will be recorded throughout the exam duration by Camera. This recorded data will be used for the monitoring purpose of examination.
- For rescheduling criteria please refer MSBTE circular No. MSBTE/D70/MSCIT/2010/2478 Dt. 19 May 2010.
- The candidate having wrong photo on the MS-CIT exam Hall Ticket will not be allowed for appearing the MS-CIT exam. Even if it is informed by the ALC or Candidate that the uploaded photograph is not of the candidate after the exam is over, the same examination shall also be treated as cancelled.
- Candidates are informed to appear for this Exam, only if the Photo, Signature and Name (Spelling) is correct on Hall Ticket.
- Report at Exam Center 30 minutes before Exam Schedule.
- Candidate should present this Hall Ticket for verification along with at least one original(not photocopy or scanned copy) Valid Photo Identity Card/Proof like Passport/Election Card/Pancard/Driving License/Aadhaar-UID Card/Govt. ID Card/School ID/College ID while appearing for the examination.
- Click on Start Examination button to start the examination. Your time of 60 minutes(1 Hour) starts only after you select Start Examination button.
- Total no. of questions is 50, with One mark each.
- All the questions in the examination are divided into 3 levels.
 - Level 1 = Low Difficulty
 - Level 2 = Medium Difficulty
 - Level 3 = High Difficulty
- Each level consists of Objective and Practical questions
- Candidate should click on **Objective** / **Practical** button of any level to solve the questions.
- All the questions of a particular type in a particular level will be displayed in a vertically scrolled window.
- Candidate must Click the **Submit Answer** button displayed after every question, after selecting the option so as to submit the answer.
- A question once submitted, shall be removed from the list and its number shall be disabled in the question display.
- It is mandatory to pass in each section: Objective and Practical.
 Minimum percentage (%) of passing in each section is 40%
 - Minimum marks for passing in Practical = 14
 - Minimum marks for passing in Objective = 6
 - Total minimum marks for passing = 20
- Examination can be terminated by clicking on **End Examination** button. It will be automatically terminated if the total time set to solve the exam is over.
- In case the examination terminates due to Software/ Hardware issues (if the machine/ software hangs), the Candidate will be rescheduled and allowed to reappear for the examination. In such case, the elapsed time, question record, i.e. solved and unsolved questions, and answers, till the time of exam termination shall be maintained by the examination software. Remaining questions shall be displayed for the rescheduled attempt to be solved in remaining time.
- You are requested to spend a moment to fill the **Feedback Form** after completion of exam, without which the provisional eCertificate will not be issued.
- You are requested to collect your **Provisional Statement of Marks** from Exam Controller/Exam Center after the completion of exam.
- Click on **Start Examination** button to start the examination. Your time of 60 minutes (1 Hour) starts only after you select **Start Examination** button.



Maharashtra State Board of Technical Education

HALL TICKET FOR MS-CIT EXAMINATION (July 2022)

Seat No. : N316858146 **MKCL Learner ID** : 317466042205261 **Person with Disability** : No
Candidate Name : GANTIRE GAURI RAJU
Mode of Study : Regular **Gender** : Female **Date of Birth** : 20-09-2004

Exam Center : 32210036

NOBLE COMPUTER INSTITUTE

BULDANA ROAD, OPP. OF G. V. M. HIGH SCHOOL, MALKAPUR, TAH MALKAPUR DIST BULDHANA
 City:MALKAPUR, Tal.:MALKAPUR, Dist.:BULDHANA
 Pincode:443101 Phone:9423762451



Candidate's Photograph

Exam Date : 12-Aug-2022
Reporting Time : 10:15 AM
Exam Time : 10:45 AM-11:45 AM

G.R. Gantire

Candidate's Signature

Secretary

M.S.Board of Technical Education

Note: If there is any complaint from any candidate about malpractice regarding this examination, the candidate can send e-mail directly to mscitexam@msbte.com

Instructions

- The candidate having incorrect Name printed on the Hall Ticket should submit their application for name correction as per MSBTE Circular dated 21 June 2008, within 20 days from the date of displaying candidate Hall Tickets for respective exam event.
- Candidates are informed that they are liable for punishment for involvement in Malpractice as per MSBTE Circular dated 19 March 2012.
- For ensuring fair conduct and transparency of the examination, candidate's Video, Audio and Random screen shots will be recorded throughout the exam duration by Camera. This recorded data will be used for the monitoring purpose of examination.
- For rescheduling criteria please refer MSBTE circular No. MSBTE/D70/MSCIT/2010/2478 Dt. 19 May 2010.
- The candidate having wrong photo on the MS-CIT exam Hall Ticket will not be allowed for appearing the MS-CIT exam. Even if it is informed by the ALC or Candidate that the uploaded photograph is not of the candidate after the exam is over, the same examination shall also be treated as cancelled.
- Candidates are informed to appear for this Exam, only if the Photo, Signature and Name (Spelling) is correct on Hall Ticket.
- Report at Exam Center 30 minutes before Exam Schedule.
- Candidate should present this Hall Ticket for verification along with at least one original(not photocopy or scanned copy) Valid Photo Identity Card/Proof like Passport/Election Card/Pancard/Driving License/Aadhaar-UID Card/Govt. ID Card/School ID/College ID while appearing for the examination.
- Click on Start Examination button to start the examination. Your time of 60 minutes(1 Hour) starts only after you select Start Examination button.
- Total no. of questions is 50, with One mark each.
- All the questions in the examination are divided into 3 levels.
 - Level 1 = Low Difficulty
 - Level 2 = Medium Difficulty
 - Level 3 = High Difficulty
- Each level consists of Objective and Practical questions
- Candidate should click on **Objective** / **Practical** button of any level to solve the questions.
- All the questions of a particular type in a particular level will be displayed in a vertically scrolled window.
- Candidate must Click the **Submit Answer** button displayed after every question, after selecting the option so as to submit the answer.
- A question once submitted, shall be removed from the list and its number shall be disabled in the question display.
- It is mandatory to pass in each section: Objective and Practical.
 Minimum percentage (%) of passing in each section is 40%
 - Minimum marks for passing in Practical = 14
 - Minimum marks for passing in Objective = 6
 - Total minimum marks for passing = 20
- Examination can be terminated by clicking on **End Examination** button. It will be automatically terminated if the total time set to solve the exam is over.
- In case the examination terminates due to Software/ Hardware issues (if the machine/ software hangs), the Candidate will be rescheduled and allowed to reappear for the examination. In such case, the elapsed time, question record, i.e. solved and unsolved questions, and answers, till the time of exam termination shall be maintained by the examination software. Remaining questions shall be displayed for the rescheduled attempt to be solved in remaining time.
- You are requested to spend a moment to fill the **Feedback Form** after completion of exam, without which the provisional eCertificate will not be issued.
- You are requested to collect your **Provisional Statement of Marks** from Exam Controller/Exam Center after the completion of exam.
- Click on **Start Examination** button to start the examination. Your time of 60 minutes (1 Hour) starts only after you select **Start Examination** button.



Maharashtra State Board of Technical Education

HALL TICKET FOR MS-CIT EXAMINATION (July 2022)

Seat No. : N316871173 **MKCL Learner ID** : 318435232205311 **Person with Disability** : No
Candidate Name : GHATE JIJABAI SANTOSH
Mode of Study : Regular **Gender** : Female **Date of Birth** : 12-01-2007

Exam Center : 32210036

NOBLE COMPUTER INSTITUTE

BULDANA ROAD, OPP. OF G. V. M. HIGH SCHOOL, MALKAPUR, TAH MALKAPUR DIST BULDHANA
 City:MALKAPUR, Tal.:MALKAPUR, Dist.:BULDHANA
 Pincode:443101 Phone:9423762451



Candidate's Photograph

Exam Date : 12-Aug-2022
Reporting Time : 10:15 AM
Exam Time : 10:45 AM-11:45 AM

J. S. Ghate

Candidate's Signature

Secretary

M.S.Board of Technical Education

Note: If there is any complaint from any candidate about malpractice regarding this examination, the candidate can send e-mail directly to mscitexam@msbte.com

Instructions

- The candidate having incorrect Name printed on the Hall Ticket should submit their application for name correction as per MSBTE Circular dated 21 June 2008, within 20 days from the date of displaying candidate Hall Tickets for respective exam event.
- Candidates are informed that they are liable for punishment for involvement in Malpractice as per MSBTE Circular dated 19 March 2012.
- For ensuring fair conduct and transparency of the examination, candidate's Video, Audio and Random screen shots will be recorded throughout the exam duration by Camera. This recorded data will be used for the monitoring purpose of examination.
- For rescheduling criteria please refer MSBTE circular No. MSBTE/D70/MSCIT/2010/2478 Dt. 19 May 2010.
- The candidate having wrong photo on the MS-CIT exam Hall Ticket will not be allowed for appearing the MS-CIT exam. Even if it is informed by the ALC or Candidate that the uploaded photograph is not of the candidate after the exam is over, the same examination shall also be treated as cancelled.
- Candidates are informed to appear for this Exam, only if the Photo, Signature and Name (Spelling) is correct on Hall Ticket.
- Report at Exam Center 30 minutes before Exam Schedule.
- Candidate should present this Hall Ticket for verification along with at least one original(not photocopy or scanned copy) Valid Photo Identity Card/Proof like Passport/Election Card/Pancard/Driving License/Aadhaar-UID Card/Govt. ID Card/School ID/College ID while appearing for the examination.
- Click on Start Examination button to start the examination. Your time of 60 minutes(1 Hour) starts only after you select Start Examination button.
- Total no. of questions is 50, with One mark each.
- All the questions in the examination are divided into 3 levels.
 - Level 1 = Low Difficulty
 - Level 2 = Medium Difficulty
 - Level 3 = High Difficulty
- Each level consists of Objective and Practical questions
- Candidate should click on **Objective** / **Practical** button of any level to solve the questions.
- All the questions of a particular type in a particular level will be displayed in a vertically scrolled window.
- Candidate must Click the **Submit Answer** button displayed after every question, after selecting the option so as to submit the answer.
- A question once submitted, shall be removed from the list and its number shall be disabled in the question display.
- It is mandatory to pass in each section: Objective and Practical.
 Minimum percentage (%) of passing in each section is 40%
 - Minimum marks for passing in Practical = 14
 - Minimum marks for passing in Objective = 6
 - Total minimum marks for passing = 20
- Examination can be terminated by clicking on **End Examination** button. It will be automatically terminated if the total time set to solve the exam is over.
- In case the examination terminates due to Software/ Hardware issues (if the machine/ software hangs), the Candidate will be rescheduled and allowed to reappear for the examination. In such case, the elapsed time, question record, i.e. solved and unsolved questions, and answers, till the time of exam termination shall be maintained by the examination software. Remaining questions shall be displayed for the rescheduled attempt to be solved in remaining time.
- You are requested to spend a moment to fill the **Feedback Form** after completion of exam, without which the provisional eCertificate will not be issued.
- You are requested to collect your **Provisional Statement of Marks** from Exam Controller/Exam Center after the completion of exam.
- Click on **Start Examination** button to start the examination. Your time of 60 minutes (1 Hour) starts only after you select **Start Examination** button.



Maharashtra State Board of Technical Education

HALL TICKET FOR MS-CIT EXAMINATION (July 2022)

Seat No. : N316871132 **MKCL Learner ID** : 318427972205311 **Person with Disability** : No
Candidate Name : HOLE SRUSHTI ATUL
Mode of Study : Regular **Gender** : Female **Date of Birth** : 27-05-2006

Exam Center : 32210036

NOBLE COMPUTER INSTITUTE

BULDANA ROAD, OPP. OF G. V. M. HIGH SCHOOL, MALKAPUR, TAH MALKAPUR DIST BULDHANA
 City:MALKAPUR, Tal.:MALKAPUR, Dist.:BULDHANA
 Pincode:443101 Phone:9423762451



Candidate's Photograph

Exam Date : 12-Aug-2022
Reporting Time : 10:15 AM
Exam Time : 10:45 AM-11:45 AM

Hole

Candidate's Signature

[Signature]

Secretary

M.S.Board of Technical Education

Note: If there is any complaint from any candidate about malpractice regarding this examination, the candidate can send e-mail directly to mscitexam@msbte.com

Instructions

- The candidate having incorrect Name printed on the Hall Ticket should submit their application for name correction as per MSBTE Circular dated 21 June 2008, within 20 days from the date of displaying candidate Hall Tickets for respective exam event.
- Candidates are informed that they are liable for punishment for involvement in Malpractice as per MSBTE Circular dated 19 March 2012.
- For ensuring fair conduct and transparency of the examination, candidate's Video, Audio and Random screen shots will be recorded throughout the exam duration by Camera. This recorded data will be used for the monitoring purpose of examination.
- For rescheduling criteria please refer MSBTE circular No. MSBTE/D70/MSCIT/2010/2478 Dt. 19 May 2010.
- The candidate having wrong photo on the MS-CIT exam Hall Ticket will not be allowed for appearing the MS-CIT exam. Even if it is informed by the ALC or Candidate that the uploaded photograph is not of the candidate after the exam is over, the same examination shall also be treated as cancelled.
- Candidates are informed to appear for this Exam, only if the Photo, Signature and Name (Spelling) is correct on Hall Ticket.
- Report at Exam Center 30 minutes before Exam Schedule.
- Candidate should present this Hall Ticket for verification along with at least one original(not photocopy or scanned copy) Valid Photo Identity Card/Proof like Passport/Election Card/Pancard/Driving License/Aadhaar-UID Card/Govt. ID Card/School ID/College ID while appearing for the examination.
- Click on Start Examination button to start the examination. Your time of 60 minutes(1 Hour) starts only after you select Start Examination button.
- Total no. of questions is 50, with One mark each.
- All the questions in the examination are divided into 3 levels.
 - Level 1 = Low Difficulty
 - Level 2 = Medium Difficulty
 - Level 3 = High Difficulty
- Each level consists of Objective and Practical questions
- Candidate should click on **Objective** / **Practical** button of any level to solve the questions.
- All the questions of a particular type in a particular level will be displayed in a vertically scrolled window.
- Candidate must Click the **Submit Answer** button displayed after every question, after selecting the option so as to submit the answer.
- A question once submitted, shall be removed from the list and its number shall be disabled in the question display.
- It is mandatory to pass in each section: Objective and Practical.
 Minimum percentage (%) of passing in each section is 40%
 - Minimum marks for passing in Practical = 14
 - Minimum marks for passing in Objective = 6
 - Total minimum marks for passing = 20
- Examination can be terminated by clicking on **End Examination** button. It will be automatically terminated if the total time set to solve the exam is over.
- In case the examination terminates due to Software/ Hardware issues (if the machine/ software hangs), the Candidate will be rescheduled and allowed to reappear for the examination. In such case, the elapsed time, question record, i.e. solved and unsolved questions, and answers, till the time of exam termination shall be maintained by the examination software. Remaining questions shall be displayed for the rescheduled attempt to be solved in remaining time.
- You are requested to spend a moment to fill the **Feedback Form** after completion of exam, without which the provisional eCertificate will not be issued.
- You are requested to collect your **Provisional Statement of Marks** from Exam Controller/Exam Center after the completion of exam.
- Click on **Start Examination** button to start the examination. Your time of 60 minutes (1 Hour) starts only after you select **Start Examination** button.



Maharashtra State Board of Technical Education

HALL TICKET FOR MS-CIT EXAMINATION (July 2022)

Seat No. : N316865243 **MKCL Learner ID** : 318008682205311 **Person with Disability** : No
Candidate Name : HONALE ARPITA NIVRUTTI
Mode of Study : Regular **Gender** : Female **Date of Birth** : 22-09-2003

Exam Center : 32210036

NOBLE COMPUTER INSTITUTE

BULDANA ROAD, OPP. OF G. V. M. HIGH SCHOOL, MALKAPUR, TAH MALKAPUR DIST BULDHANA
 City:MALKAPUR, Tal.:MALKAPUR, Dist.:BULDHANA
 Pincode:443101 Phone:9423762451



Candidate's Photograph

Exam Date : 12-Aug-2022
Reporting Time : 10:15 AM
Exam Time : 10:45 AM-11:45 AM

A. A. Honale

Candidate's Signature

Secretary

M.S.Board of Technical Education

Note: If there is any complaint from any candidate about malpractice regarding this examination, the candidate can send e-mail directly to mscitexam@msbte.com

Instructions

- The candidate having incorrect Name printed on the Hall Ticket should submit their application for name correction as per MSBTE Circular dated 21 June 2008, within 20 days from the date of displaying candidate Hall Tickets for respective exam event.
- Candidates are informed that they are liable for punishment for involvement in Malpractice as per MSBTE Circular dated 19 March 2012.
- For ensuring fair conduct and transparency of the examination, candidate's Video, Audio and Random screen shots will be recorded throughout the exam duration by Camera. This recorded data will be used for the monitoring purpose of examination.
- For rescheduling criteria please refer MSBTE circular No. MSBTE/D70/MSCIT/2010/2478 Dt. 19 May 2010.
- The candidate having wrong photo on the MS-CIT exam Hall Ticket will not be allowed for appearing the MS-CIT exam. Even if it is informed by the ALC or Candidate that the uploaded photograph is not of the candidate after the exam is over, the same examination shall also be treated as cancelled.
- Candidates are informed to appear for this Exam, only if the Photo, Signature and Name (Spelling) is correct on Hall Ticket.
- Report at Exam Center 30 minutes before Exam Schedule.
- Candidate should present this Hall Ticket for verification along with at least one original(not photocopy or scanned copy) Valid Photo Identity Card/Proof like Passport/Election Card/Pancard/Driving License/Aadhaar-UID Card/Govt. ID Card/School ID/College ID while appearing for the examination.
- Click on Start Examination button to start the examination. Your time of 60 minutes(1 Hour) starts only after you select Start Examination button.
- Total no. of questions is 50, with One mark each.
- All the questions in the examination are divided into 3 levels.
 - Level 1 = Low Difficulty
 - Level 2 = Medium Difficulty
 - Level 3 = High Difficulty
- Each level consists of Objective and Practical questions
- Candidate should click on **Objective** / **Practical** button of any level to solve the questions.
- All the questions of a particular type in a particular level will be displayed in a vertically scrolled window.
- Candidate must Click the **Submit Answer** button displayed after every question, after selecting the option so as to submit the answer.
- A question once submitted, shall be removed from the list and its number shall be disabled in the question display.
- It is mandatory to pass in each section: Objective and Practical.
 Minimum percentage (%) of passing in each section is 40%
 - Minimum marks for passing in Practical = 14
 - Minimum marks for passing in Objective = 6
 - Total minimum marks for passing = 20
- Examination can be terminated by clicking on **End Examination** button. It will be automatically terminated if the total time set to solve the exam is over.
- In case the examination terminates due to Software/ Hardware issues (if the machine/ software hangs), the Candidate will be rescheduled and allowed to reappear for the examination. In such case, the elapsed time, question record, i.e. solved and unsolved questions, and answers, till the time of exam termination shall be maintained by the examination software. Remaining questions shall be displayed for the rescheduled attempt to be solved in remaining time.
- You are requested to spend a moment to fill the **Feedback Form** after completion of exam, without which the provisional eCertificate will not be issued.
- You are requested to collect your **Provisional Statement of Marks** from Exam Controller/Exam Center after the completion of exam.
- Click on **Start Examination** button to start the examination. Your time of 60 minutes (1 Hour) starts only after you select **Start Examination** button.



Maharashtra State Board of Technical Education

HALL TICKET FOR MS-CIT EXAMINATION (July 2022)

Seat No. : N316875529 **MKCL Learner ID** : 318902812206021 **Person with Disability** : No
Candidate Name : INGLE KIRAN RAJESH
Mode of Study : Regular **Gender** : Female **Date of Birth** : 02-12-2004

Exam Center : 32210036

NOBLE COMPUTER INSTITUTE

BULDANA ROAD, OPP. OF G. V. M. HIGH SCHOOL, MALKAPUR, TAH MALKAPUR DIST BULDHANA
 City:MALKAPUR, Tal.:MALKAPUR, Dist.:BULDHANA
 Pincode:443101 Phone:9423762451



Candidate's Photograph

Exam Date : 12-Aug-2022
Reporting Time : 10:15 AM
Exam Time : 10:45 AM-11:45 AM

K.R.Ingle.

Candidate's Signature

Secretary

M.S.Board of Technical Education

Note: If there is any complaint from any candidate about malpractice regarding this examination, the candidate can send e-mail directly to mscitexam@msbte.com

Instructions

- The candidate having incorrect Name printed on the Hall Ticket should submit their application for name correction as per MSBTE Circular dated 21 June 2008, within 20 days from the date of displaying candidate Hall Tickets for respective exam event.
- Candidates are informed that they are liable for punishment for involvement in Malpractice as per MSBTE Circular dated 19 March 2012.
- For ensuring fair conduct and transparency of the examination, candidate's Video, Audio and Random screen shots will be recorded throughout the exam duration by Camera. This recorded data will be used for the monitoring purpose of examination.
- For rescheduling criteria please refer MSBTE circular No. MSBTE/D70/MSCIT/2010/2478 Dt. 19 May 2010.
- The candidate having wrong photo on the MS-CIT exam Hall Ticket will not be allowed for appearing the MS-CIT exam. Even if it is informed by the ALC or Candidate that the uploaded photograph is not of the candidate after the exam is over, the same examination shall also be treated as cancelled.
- Candidates are informed to appear for this Exam, only if the Photo, Signature and Name (Spelling) is correct on Hall Ticket.
- Report at Exam Center 30 minutes before Exam Schedule.
- Candidate should present this Hall Ticket for verification along with at least one original(not photocopy or scanned copy) Valid Photo Identity Card/Proof like Passport/Election Card/Pancard/Driving License/Aadhaar-UID Card/Govt. ID Card/School ID/College ID while appearing for the examination.
- Click on Start Examination button to start the examination. Your time of 60 minutes(1 Hour) starts only after you select Start Examination button.
- Total no. of questions is 50, with One mark each.
- All the questions in the examination are divided into 3 levels.
 - Level 1 = Low Difficulty
 - Level 2 = Medium Difficulty
 - Level 3 = High Difficulty
- Each level consists of Objective and Practical questions
- Candidate should click on **Objective** / **Practical** button of any level to solve the questions.
- All the questions of a particular type in a particular level will be displayed in a vertically scrolled window.
- Candidate must Click the **Submit Answer** button displayed after every question, after selecting the option so as to submit the answer.
- A question once submitted, shall be removed from the list and its number shall be disabled in the question display.
- It is mandatory to pass in each section: Objective and Practical.
 Minimum percentage (%) of passing in each section is 40%
 - Minimum marks for passing in Practical = 14
 - Minimum marks for passing in Objective = 6
 - Total minimum marks for passing = 20
- Examination can be terminated by clicking on **End Examination** button. It will be automatically terminated if the total time set to solve the exam is over.
- In case the examination terminates due to Software/ Hardware issues (if the machine/ software hangs), the Candidate will be rescheduled and allowed to reappear for the examination. In such case, the elapsed time, question record, i.e. solved and unsolved questions, and answers, till the time of exam termination shall be maintained by the examination software. Remaining questions shall be displayed for the rescheduled attempt to be solved in remaining time.
- You are requested to spend a moment to fill the **Feedback Form** after completion of exam, without which the provisional eCertificate will not be issued.
- You are requested to collect your **Provisional Statement of Marks** from Exam Controller/Exam Center after the completion of exam.
- Click on **Start Examination** button to start the examination. Your time of 60 minutes (1 Hour) starts only after you select **Start Examination** button.



Maharashtra State Board of Technical Education

HALL TICKET FOR MS-CIT EXAMINATION (July 2022)

Seat No. : N316864466 **MKCL Learner ID** : 317953712205301 **Person with Disability** : No
Candidate Name : JAISWAL KHUSHI DIPAK
Mode of Study : Regular **Gender** : Female **Date of Birth** : 18-07-2006

Exam Center : 32210036

NOBLE COMPUTER INSTITUTE

BULDANA ROAD, OPP. OF G. V. M. HIGH SCHOOL, MALKAPUR, TAH MALKAPUR DIST BULDHANA
 City:MALKAPUR, Tal.:MALKAPUR, Dist.:BULDHANA
 Pincode:443101 Phone:9423762451



Candidate's Photograph

Exam Date : 12-Aug-2022
Reporting Time : 10:15 AM
Exam Time : 10:45 AM-11:45 AM

K. D. Jaiswal

Candidate's Signature

[Signature]

Secretary

M.S.Board of Technical Education

Note: If there is any complaint from any candidate about malpractice regarding this examination, the candidate can send e-mail directly to mscitexam@msbte.com

Instructions

- The candidate having incorrect Name printed on the Hall Ticket should submit their application for name correction as per MSBTE Circular dated 21 June 2008, within 20 days from the date of displaying candidate Hall Tickets for respective exam event.
- Candidates are informed that they are liable for punishment for involvement in Malpractice as per MSBTE Circular dated 19 March 2012.
- For ensuring fair conduct and transparency of the examination, candidate's Video, Audio and Random screen shots will be recorded throughout the exam duration by Camera. This recorded data will be used for the monitoring purpose of examination.
- For rescheduling criteria please refer MSBTE circular No. MSBTE/D70/MSCIT/2010/2478 Dt. 19 May 2010.
- The candidate having wrong photo on the MS-CIT exam Hall Ticket will not be allowed for appearing the MS-CIT exam. Even if it is informed by the ALC or Candidate that the uploaded photograph is not of the candidate after the exam is over, the same examination shall also be treated as cancelled.
- Candidates are informed to appear for this Exam, only if the Photo, Signature and Name (Spelling) is correct on Hall Ticket.
- Report at Exam Center 30 minutes before Exam Schedule.
- Candidate should present this Hall Ticket for verification along with at least one original(not photocopy or scanned copy) Valid Photo Identity Card/Proof like Passport/Election Card/Pancard/Driving License/Aadhaar-UID Card/Govt. ID Card/School ID/College ID while appearing for the examination.
- Click on Start Examination button to start the examination. Your time of 60 minutes(1 Hour) starts only after you select Start Examination button.
- Total no. of questions is 50, with One mark each.
- All the questions in the examination are divided into 3 levels.
 - Level 1 = Low Difficulty
 - Level 2 = Medium Difficulty
 - Level 3 = High Difficulty
- Each level consists of Objective and Practical questions
- Candidate should click on **Objective** / **Practical** button of any level to solve the questions.
- All the questions of a particular type in a particular level will be displayed in a vertically scrolled window.
- Candidate must Click the **Submit Answer** button displayed after every question, after selecting the option so as to submit the answer.
- A question once submitted, shall be removed from the list and its number shall be disabled in the question display.
- It is mandatory to pass in each section: Objective and Practical.
 Minimum percentage (%) of passing in each section is 40%
 - Minimum marks for passing in Practical = 14
 - Minimum marks for passing in Objective = 6
 - Total minimum marks for passing = 20
- Examination can be terminated by clicking on **End Examination** button. It will be automatically terminated if the total time set to solve the exam is over.
- In case the examination terminates due to Software/ Hardware issues (if the machine/ software hangs), the Candidate will be rescheduled and allowed to reappear for the examination. In such case, the elapsed time, question record, i.e. solved and unsolved questions, and answers, till the time of exam termination shall be maintained by the examination software. Remaining questions shall be displayed for the rescheduled attempt to be solved in remaining time.
- You are requested to spend a moment to fill the **Feedback Form** after completion of exam, without which the provisional eCertificate will not be issued.
- You are requested to collect your **Provisional Statement of Marks** from Exam Controller/Exam Center after the completion of exam.
- Click on **Start Examination** button to start the examination. Your time of 60 minutes (1 Hour) starts only after you select **Start Examination** button.



Maharashtra State Board of Technical Education

HALL TICKET FOR MS-CIT EXAMINATION (July 2022)

Seat No. : N316864462 **MKCL Learner ID** : 317953672205301 **Person with Disability** : No
Candidate Name : JAISWAL PRIYANKA BABALU
Mode of Study : Regular **Gender** : Female **Date of Birth** : 11-06-2001

Exam Center : 32210036

NOBLE COMPUTER INSTITUTE

BULDANA ROAD, OPP. OF G. V. M. HIGH SCHOOL, MALKAPUR, TAH MALKAPUR DIST BULDHANA
 City:MALKAPUR, Tal.:MALKAPUR, Dist.:BULDHANA
 Pincode:443101 Phone:9423762451



Candidate's Photograph

Exam Date : 12-Aug-2022
Reporting Time : 10:15 AM
Exam Time : 10:45 AM-11:45 AM

P. B. Jaiswal

Candidate's Signature

Secretary

M.S.Board of Technical Education

Note: If there is any complaint from any candidate about malpractice regarding this examination, the candidate can send e-mail directly to mscitexam@msbte.com

Instructions

- The candidate having incorrect Name printed on the Hall Ticket should submit their application for name correction as per MSBTE Circular dated 21 June 2008, within 20 days from the date of displaying candidate Hall Tickets for respective exam event.
- Candidates are informed that they are liable for punishment for involvement in Malpractice as per MSBTE Circular dated 19 March 2012.
- For ensuring fair conduct and transparency of the examination, candidate's Video, Audio and Random screen shots will be recorded throughout the exam duration by Camera. This recorded data will be used for the monitoring purpose of examination.
- For rescheduling criteria please refer MSBTE circular No. MSBTE/D70/MSCIT/2010/2478 Dt. 19 May 2010.
- The candidate having wrong photo on the MS-CIT exam Hall Ticket will not be allowed for appearing the MS-CIT exam. Even if it is informed by the ALC or Candidate that the uploaded photograph is not of the candidate after the exam is over, the same examination shall also be treated as cancelled.
- Candidates are informed to appear for this Exam, only if the Photo, Signature and Name (Spelling) is correct on Hall Ticket.
- Report at Exam Center 30 minutes before Exam Schedule.
- Candidate should present this Hall Ticket for verification along with at least one original(not photocopy or scanned copy) Valid Photo Identity Card/Proof like Passport/Election Card/Pancard/Driving License/Aadhaar-UID Card/Govt. ID Card/School ID/College ID while appearing for the examination.
- Click on Start Examination button to start the examination. Your time of 60 minutes(1 Hour) starts only after you select Start Examination button.
- Total no. of questions is 50, with One mark each.
- All the questions in the examination are divided into 3 levels.
 - Level 1 = Low Difficulty
 - Level 2 = Medium Difficulty
 - Level 3 = High Difficulty
- Each level consists of Objective and Practical questions
- Candidate should click on **Objective** / **Practical** button of any level to solve the questions.
- All the questions of a particular type in a particular level will be displayed in a vertically scrolled window.
- Candidate must Click the **Submit Answer** button displayed after every question, after selecting the option so as to submit the answer.
- A question once submitted, shall be removed from the list and its number shall be disabled in the question display.
- It is mandatory to pass in each section: Objective and Practical.
 Minimum percentage (%) of passing in each section is 40%
 - Minimum marks for passing in Practical = 14
 - Minimum marks for passing in Objective = 6
 - Total minimum marks for passing = 20
- Examination can be terminated by clicking on **End Examination** button. It will be automatically terminated if the total time set to solve the exam is over.
- In case the examination terminates due to Software/ Hardware issues (if the machine/ software hangs), the Candidate will be rescheduled and allowed to reappear for the examination. In such case, the elapsed time, question record, i.e. solved and unsolved questions, and answers, till the time of exam termination shall be maintained by the examination software. Remaining questions shall be displayed for the rescheduled attempt to be solved in remaining time.
- You are requested to spend a moment to fill the **Feedback Form** after completion of exam, without which the provisional eCertificate will not be issued.
- You are requested to collect your **Provisional Statement of Marks** from Exam Controller/Exam Center after the completion of exam.
- Click on **Start Examination** button to start the examination. Your time of 60 minutes (1 Hour) starts only after you select **Start Examination** button.



Maharashtra State Board of Technical Education

HALL TICKET FOR MS-CIT EXAMINATION (July 2022)

Seat No. : N316862639 **MKCL Learner ID** : 317823242205261 **Person with Disability** : No
Candidate Name : JAISWAL SWATI ASHISH
Mode of Study : Regular **Gender** : Female **Date of Birth** : 06-07-1993

Exam Center : 32210036


NOBLE COMPUTER INSTITUTE

BULDANA ROAD, OPP. OF G. V. M. HIGH SCHOOL, MALKAPUR, TAH MALKAPUR DIST BULDHANA
 City:MALKAPUR, Tal.:MALKAPUR, Dist.:BULDHANA
 Pincode:443101 Phone:9423762451



Candidate's Photograph

Exam Date : 12-Aug-2022
Reporting Time : 10:15 AM
Exam Time : 10:45 AM-11:45 AM



Candidate's Signature


 Secretary

M.S.Board of Technical Education

Note: If there is any complaint from any candidate about malpractice regarding this examination, the candidate can send e-mail directly to mscitexam@msbte.com

Instructions

- The candidate having incorrect Name printed on the Hall Ticket should submit their application for name correction as per MSBTE Circular dated 21 June 2008, within 20 days from the date of displaying candidate Hall Tickets for respective exam event.
- Candidates are informed that they are liable for punishment for involvement in Malpractice as per MSBTE Circular dated 19 March 2012.
- For ensuring fair conduct and transparency of the examination, candidate's Video, Audio and Random screen shots will be recorded throughout the exam duration by Camera. This recorded data will be used for the monitoring purpose of examination.
- For rescheduling criteria please refer MSBTE circular No. MSBTE/D70/MSCIT/2010/2478 Dt. 19 May 2010.
- The candidate having wrong photo on the MS-CIT exam Hall Ticket will not be allowed for appearing the MS-CIT exam. Even if it is informed by the ALC or Candidate that the uploaded photograph is not of the candidate after the exam is over, the same examination shall also be treated as cancelled.
- Candidates are informed to appear for this Exam, only if the Photo, Signature and Name (Spelling) is correct on Hall Ticket.
- Report at Exam Center 30 minutes before Exam Schedule.
- Candidate should present this Hall Ticket for verification along with at least one original(not photocopy or scanned copy) Valid Photo Identity Card/Proof like Passport/Election Card/Pancard/Driving License/Aadhaar-UID Card/Govt. ID Card/School ID/College ID while appearing for the examination.
- Click on Start Examination button to start the examination. Your time of 60 minutes(1 Hour) starts only after you select Start Examination button.
- Total no. of questions is 50, with One mark each.
- All the questions in the examination are divided into 3 levels.
 - Level 1 = Low Difficulty
 - Level 2 = Medium Difficulty
 - Level 3 = High Difficulty
- Each level consists of Objective and Practical questions
- Candidate should click on **Objective** / **Practical** button of any level to solve the questions.
- All the questions of a particular type in a particular level will be displayed in a vertically scrolled window.
- Candidate must Click the **Submit Answer** button displayed after every question, after selecting the option so as to submit the answer.
- A question once submitted, shall be removed from the list and its number shall be disabled in the question display.
- It is mandatory to pass in each section: Objective and Practical.
 Minimum percentage (%) of passing in each section is 40%
 - Minimum marks for passing in Practical = 14
 - Minimum marks for passing in Objective = 6
 - Total minimum marks for passing = 20
- Examination can be terminated by clicking on **End Examination** button. It will be automatically terminated if the total time set to solve the exam is over.
- In case the examination terminates due to Software/ Hardware issues (if the machine/ software hangs), the Candidate will be rescheduled and allowed to reappear for the examination. In such case, the elapsed time, question record, i.e. solved and unsolved questions, and answers, till the time of exam termination shall be maintained by the examination software. Remaining questions shall be displayed for the rescheduled attempt to be solved in remaining time.
- You are requested to spend a moment to fill the **Feedback Form** after completion of exam, without which the provisional eCertificate will not be issued.
- You are requested to collect your **Provisional Statement of Marks** from Exam Controller/Exam Center after the completion of exam.
- Click on **Start Examination** button to start the examination. Your time of 60 minutes (1 Hour) starts only after you select **Start Examination** button.