

Credit Card Transaction Report

Revenue

55M

Amount

45M

Total Interest

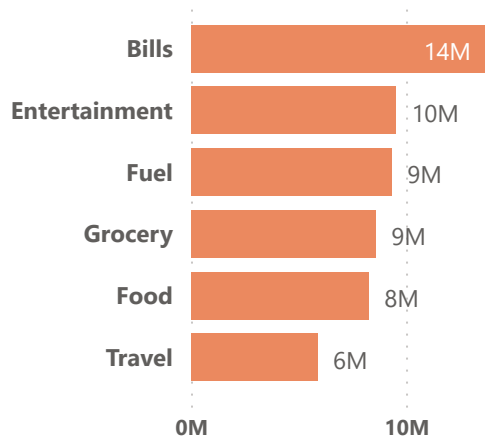
7.8M

Count

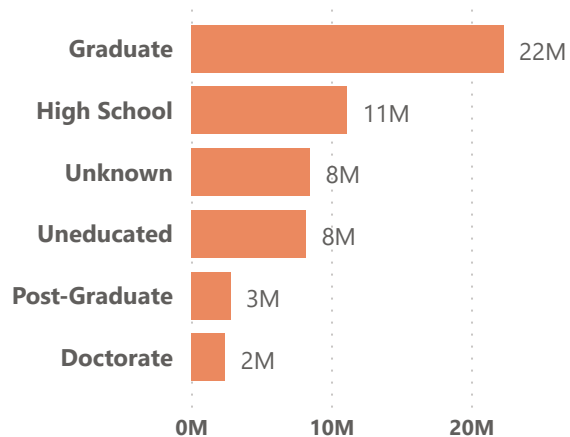
656K

Card_Category	Sum of Revenue	Sum of Total_Trans_Amt	Sum of Interest_Earned
Blue	46139398	36957875	6495888
Gold	2454072	2024078	373784
Platinum	1135608	953314	161629
Silver	5586332	4586746	812081
Total	55315410	44522013	7843382

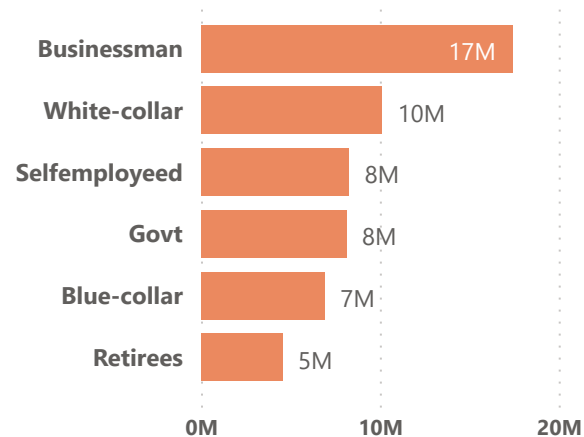
Revenue by Expenditure



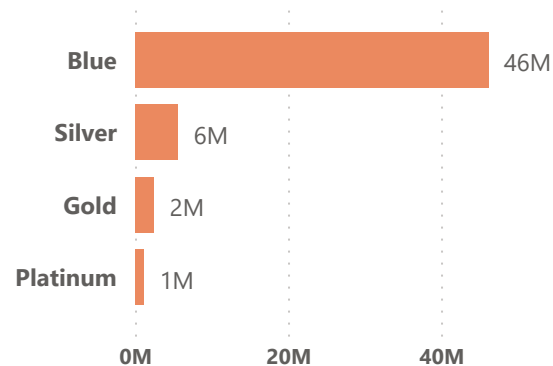
Revenue by Education



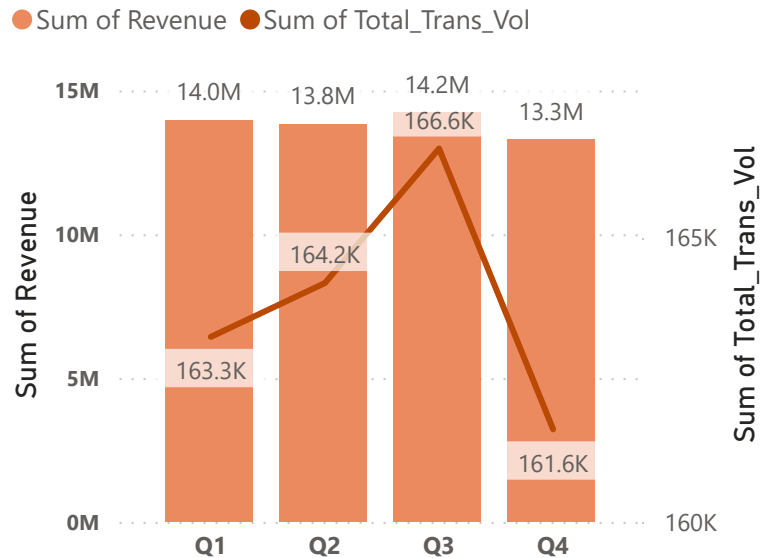
Revenue by Job



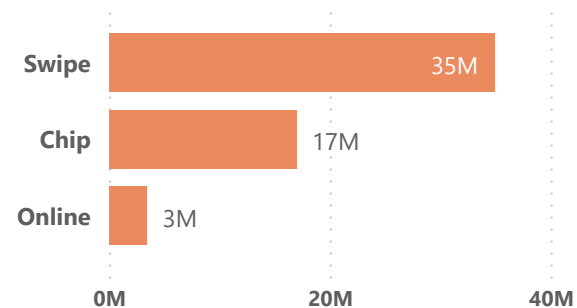
Revenue by Card Category



QTR Revenue and Total Trans count



Revenue by Use Chip



Credit Card Customer Report

Revenue

55M

Income

576M

Total Interest

7.8M

CSS

3.19

Q4

Q3

Q2

Q1

Week_Start_Date

All

M

30M

F

25M

Swipe

Online

Chip

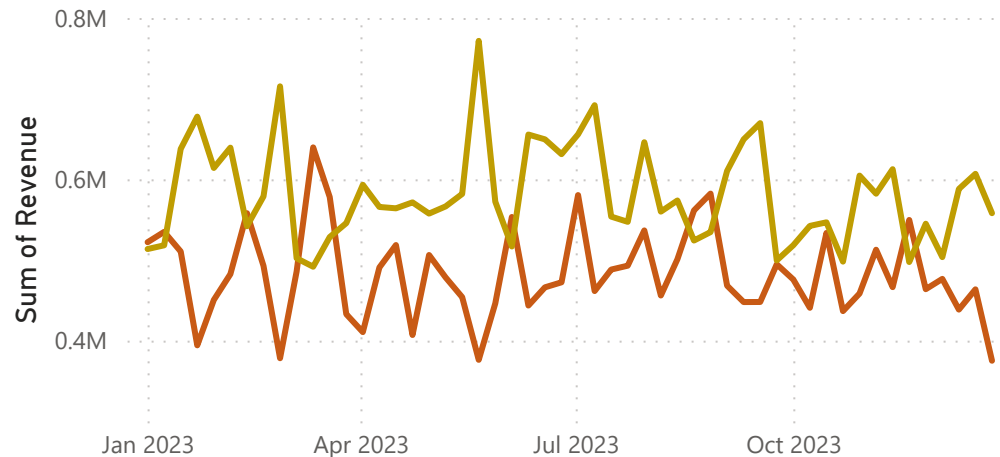
Silver

Blue

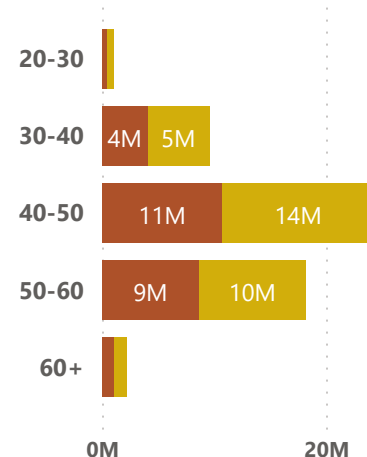
Gold

Platinum

Gender ● F ● M

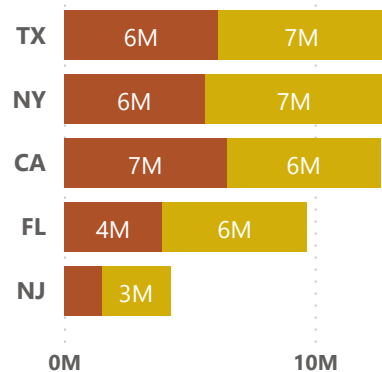


Revenue by AgeGroup

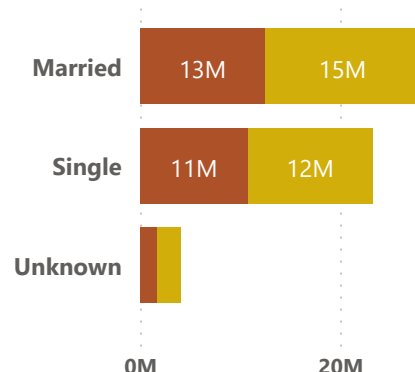


Customer_Job	sum of Revenue	Total_Trans_Amt	Interest_Earned
Retirees	4535184	3623120	630359
Blue-collar	6904279	5488838	952801
Govt	8111701	6507875	1160016
Selfemployeed	8261758	6395026	1119742
White-collar	10114656	8221742	1441074
Businessman	17387832	14285412	2539390
Total	55315410	44522013	7843382

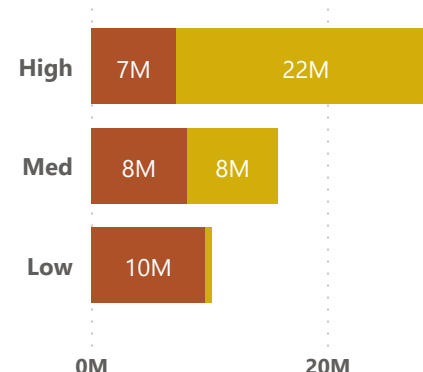
Top 5 States



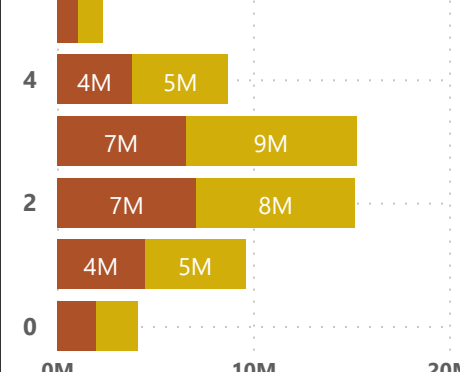
Revenue by Marital Satus



Revenue by Income Group



Revenue by Dependent



Revenue by Education

