

Visit Our 2024 Super Tuesday Coverage

Live Coverage

Results

Claudia Tenney, Republican, wins New York's 22nd Congressional District ›

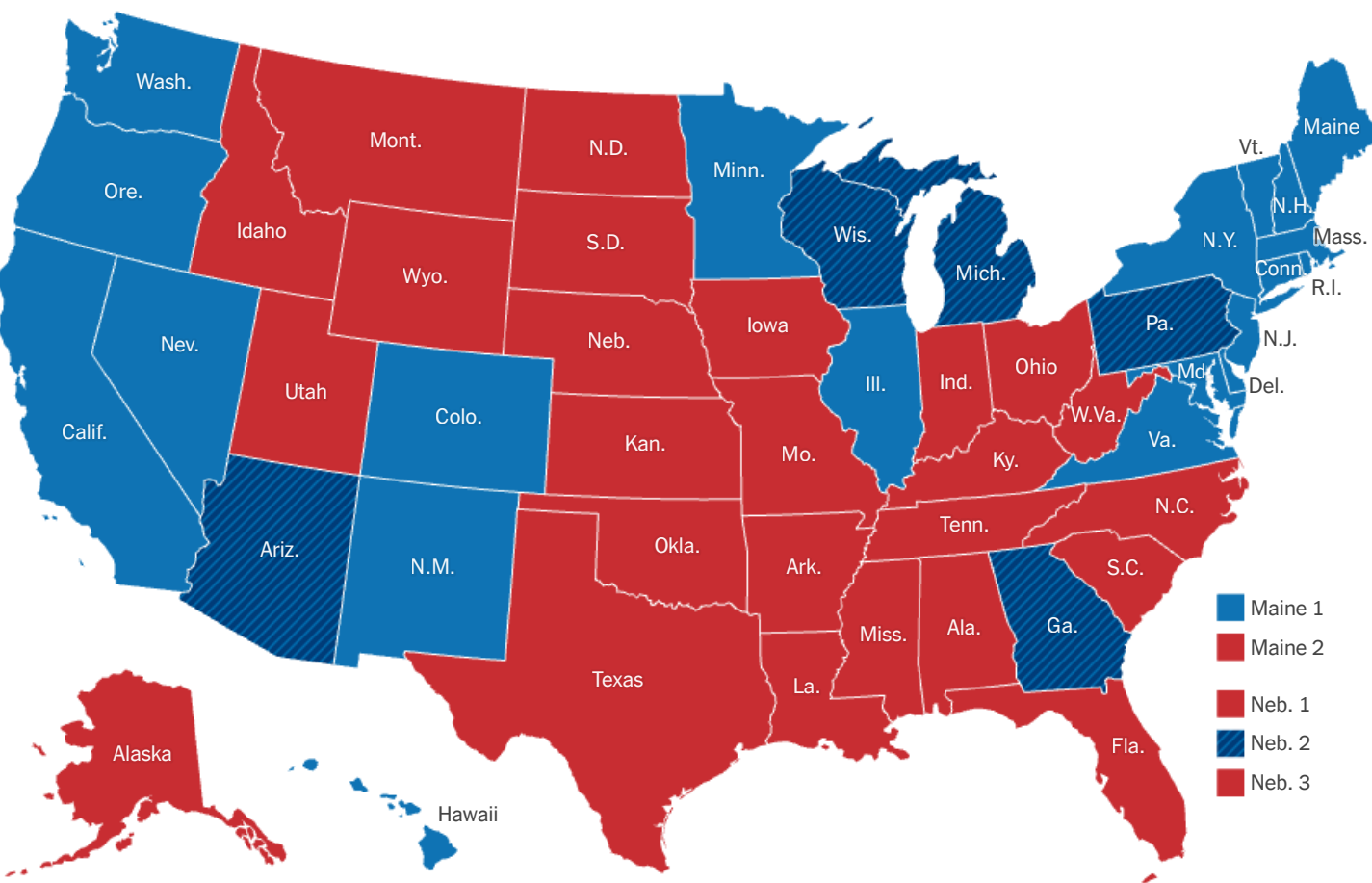
Presidential Election Results: Biden Wins

Joseph R. Biden Jr. was elected the 46th president of the United States. Mr. Biden defeated President Trump after winning Pennsylvania, which put his total of Electoral College votes above the 270 he needed to clinch the presidency.

306
Biden

270
TO WIN

232
Trump



Biden

Trump

Win Flip

Win Flip

By winner

Electoral votes

Size of lead

Shift from 2016

Battleground states to watch

Some states will report a vast majority of votes on Election Day, while others will take several days to count mail-in and provisional ballots. See which states have certified their results here.

	E.V.	MARGIN		VOTE MARGIN	% RPT.
Ariz. >	11	Biden +0.31		+10,457	100%
Ga. >	16	Biden +0.24		+11,779	100%
Mich. >	16	Biden +3		+154,188	100%
Minn. >	10	Biden +7		+233,012	100%
Nev. >	6	Biden +2		+33,596	100%
	E.V.	MARGIN		VOTE MARGIN	% RPT.
Pa. >	20	Biden +1.2		+81,660	100%
Wis. >	10	Biden +0.63		+20,682	100%
Fla. >	29	Trump +3		+371,686	100%
N.C. >	15	Trump +1.3		+74,483	100%
Ohio >	18	Trump +8		+475,669	100%

Latest updates



Maggie Astor Jan. 7, 2021

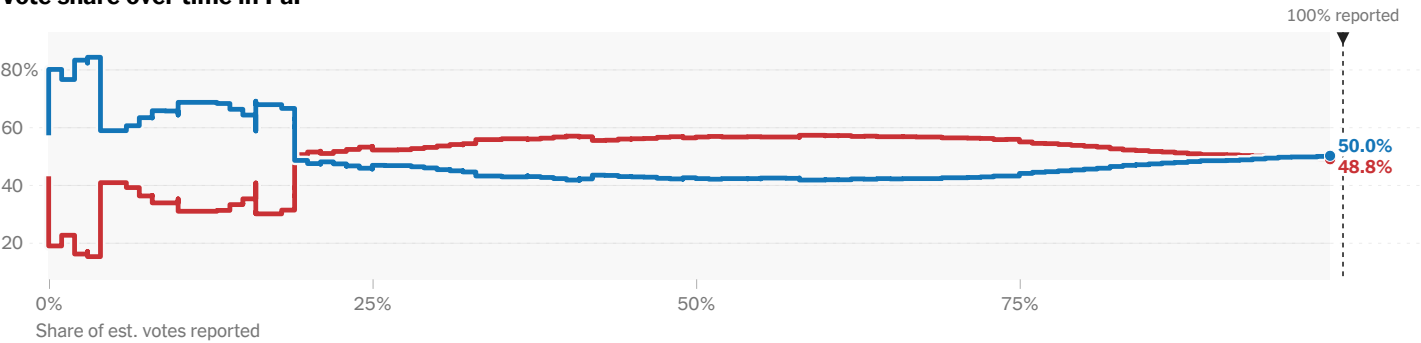
Vice President Mike Pence affirms Joseph R. Biden Jr. and Kamala Harris as the next president and vice president.

See all updates ▾

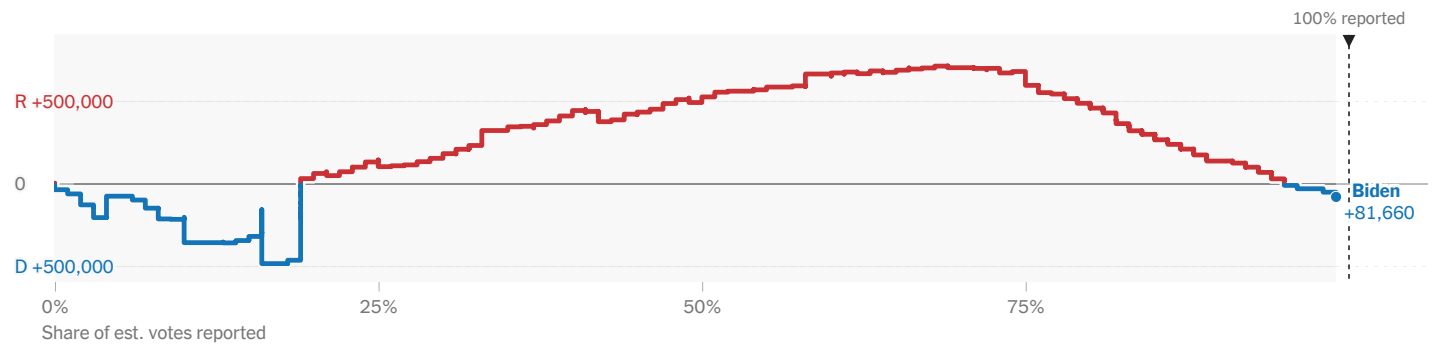
Tracking the vote count

Pennsylvania >

Vote share over time in Pa.

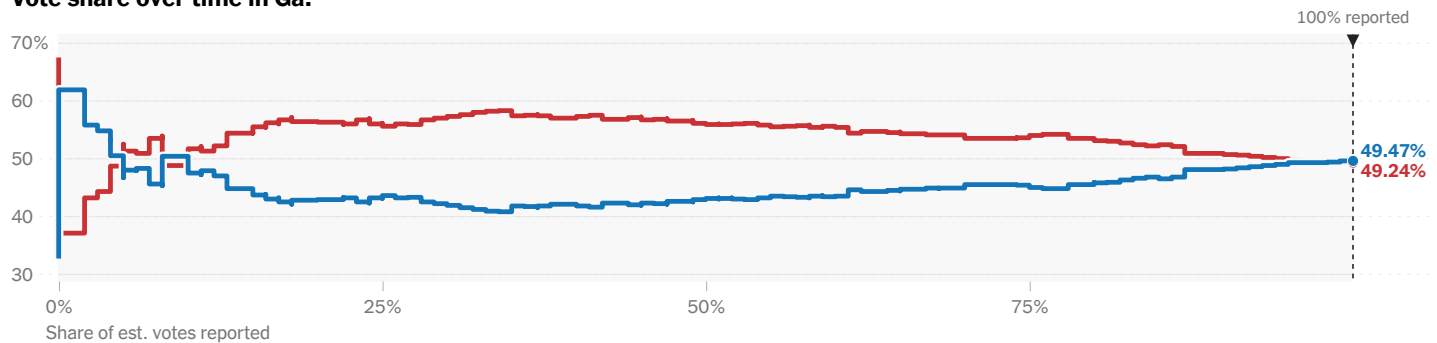


Vote margin over time in Pa.

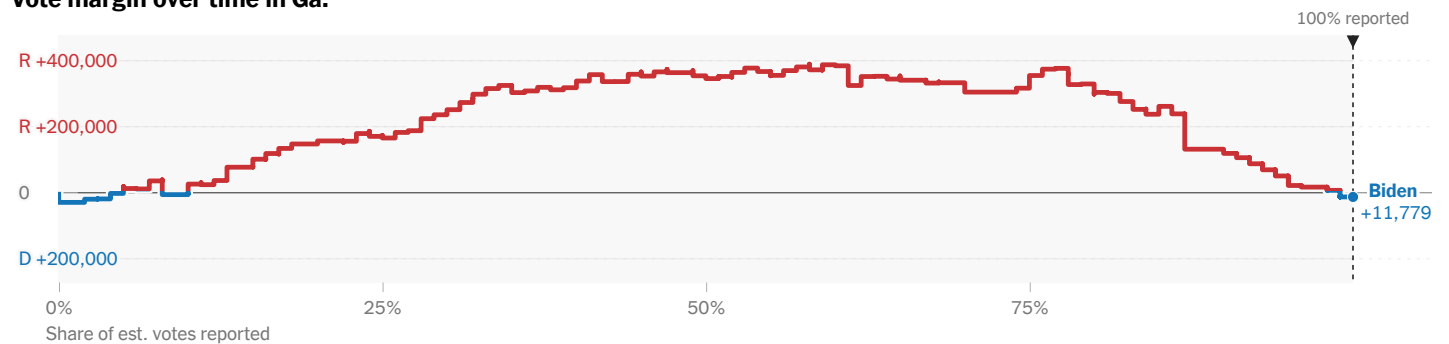


Georgia ›

Vote share over time in Ga.

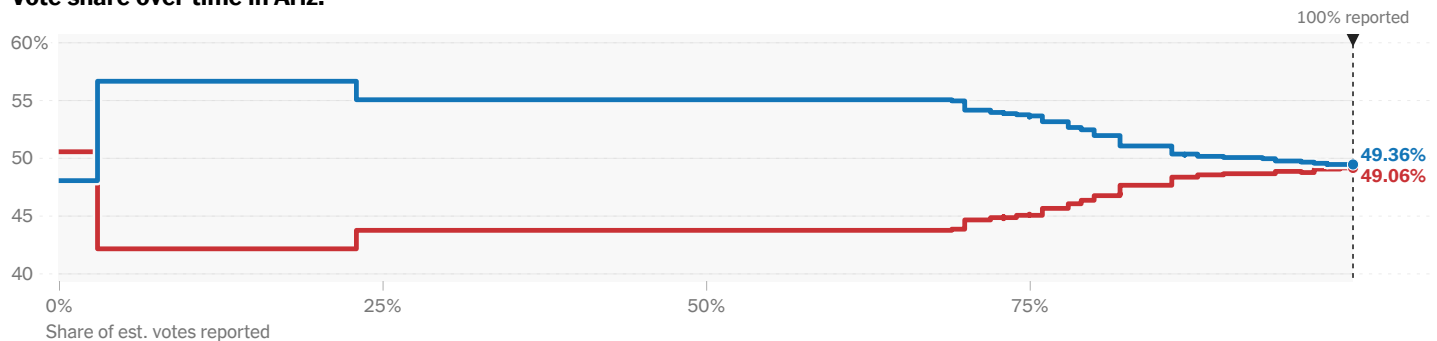


Vote margin over time in Ga.

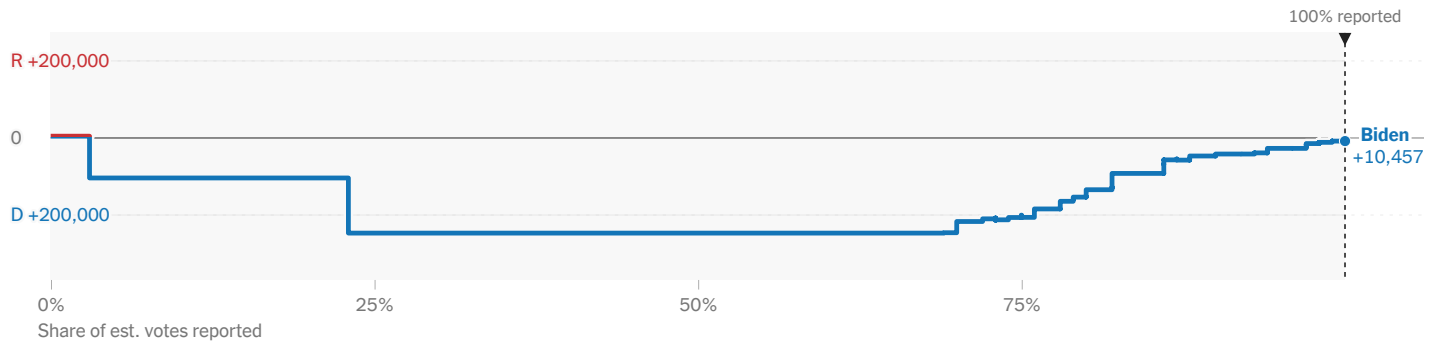


Arizona ›

Vote share over time in Ariz.

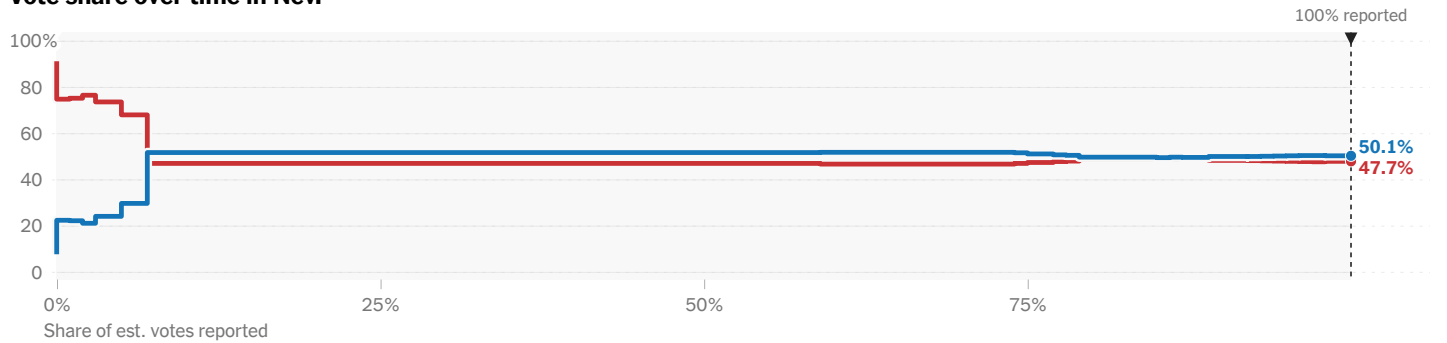


Vote margin over time in Ariz.

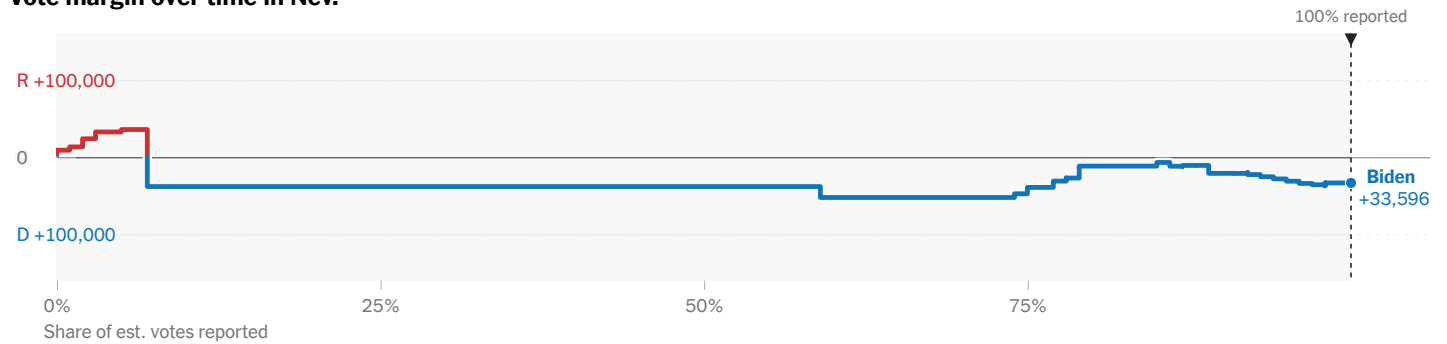


Nevada ›

Vote share over time in Nev.

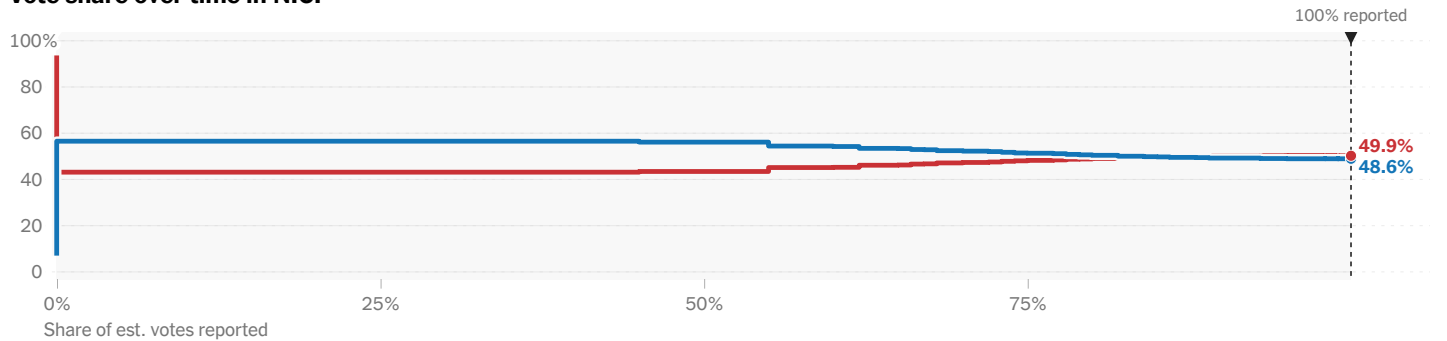


Vote margin over time in Nev.

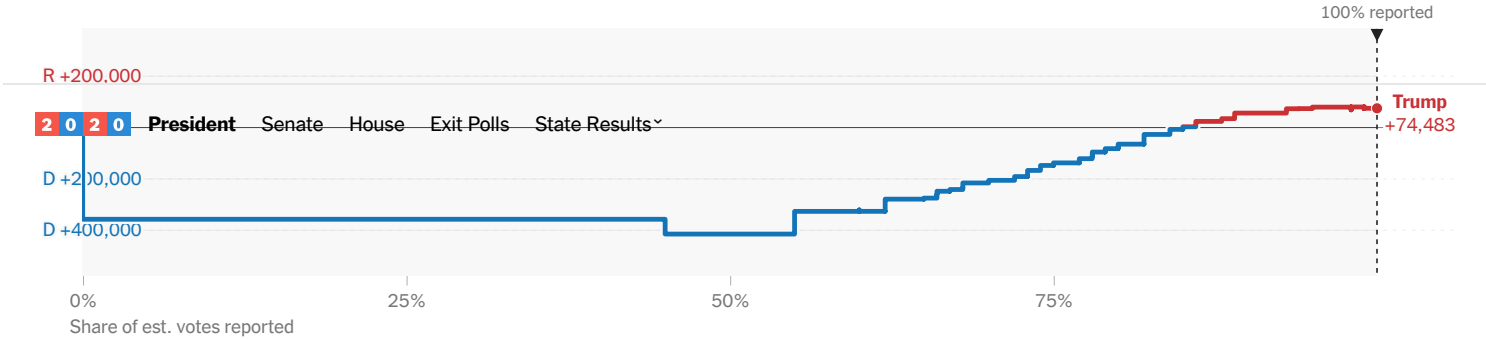


North Carolina ›

Vote share over time in N.C.



Vote margin over time in N.C.



State results

Dem. Rep.

Win Flip Win Flip

Battleground states

STATE	MARGIN	RPT.	
Ariz.	Biden +0.31	100%	>
Fla.	Trump +3	100%	>
Ga.	Biden +0.24	100%	>
Iowa	Trump +8	100%	>
Mich.	Biden +3	100%	>
Minn.	Biden +7	100%	>
Nev.	Biden +2	100%	>
N.H.	Biden +7	100%	>
N.C.	Trump +1.3	100%	>
Ohio	Trump +8	100%	>
Pa.	Biden +1.2	100%	>
Texas	Trump +6	100%	>
Wis.	Biden +0.63	100%	>

Other states

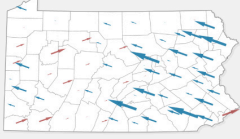
STATE	MARGIN	RPT.	
Ala.	Trump +25	100%	>
Alaska	Trump +10	99%	>
Ark.	Trump +28	100%	>
Calif.	Biden +29	100%	>
Colo.	Biden +14	100%	>
Conn.	Biden +20	100%	>
Del.	Biden +19	100%	>

STATE	MARGIN	RPT.	
D.C.	Biden +87	100%	>
Hawaii	Biden +29	100%	>
Idaho	Trump +31	100%	>
Ill.	Biden +17	100%	>
Ind.	Trump +16	100%	>
Kan.	Trump +15	100%	>
Ky.	Trump +26	100%	>
La.	Trump +19	100%	>
Maine	Biden +9	100%	>
Md.	Biden +33	100%	>
Mass.	Biden +33	100%	>
Miss.	Trump +17	100%	>
Mo.	Trump +15	100%	>
Mont.	Trump +16	100%	>
Neb.	Trump +19	100%	>
N.J.	Biden +16	100%	>
N.M.	Biden +11	100%	>
N.Y.	Biden +23	100%	>
N.D.	Trump +33	100%	>
Okla.	Trump +33	100%	>
Ore.	Biden +16	100%	>
R.I.	Biden +21	100%	>
S.C.	Trump +12	100%	>
S.D.	Trump +26	100%	>
Tenn.	Trump +23	100%	>
Utah	Trump +20	100%	>
Vt.	Biden +35	100%	>
Va.	Biden +10	100%	>
Wash.	Biden +19	100%	>
W.Va.	Trump +39	100%	>
Wyo.	Trump +43	100%	>

Read our analysis of the vote

The Vote in Battleground States

Pennsylvania

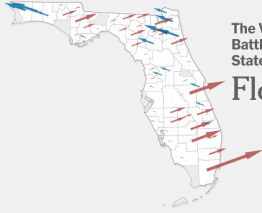


How Biden Flipped Pennsylvania

Nov. 7, 2020

The Vote in Battleground States

Florida

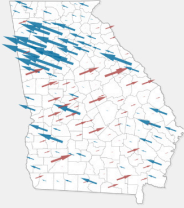


Florida Shifts Further to the Right

Nov. 4, 2020

The Vote in Battleground States

Georgia

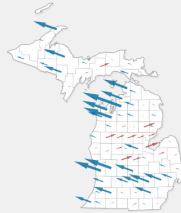


Tight Georgia Race Comes Down to Atlanta

Nov. 4, 2020

The Vote in Battleground States

Michigan



White Voters Shift Michigan Back to Democrats

Nov. 5, 2020

Source: Election results from National Election Pool/Edison Research

Race calls from The Associated Press. Race ratings from Cook Political Report. Results are unofficial until they are certified by election officials.

By Michael Andre, Aliza Aufrichtig, Gray Beltran, Matthew Bloch, Larry Buchanan, Andrew Chavez, Nate Cohn, Matthew Conlen, Annie Daniel, Asmaa Elkeurti, Andrew Fischer, Josh Holder, Will Houp, Jonathan Huang, Josh Katz, Aaron Krolik, Jasmine C. Lee, Rebecca Lieberman, Ilana Marcus, Jaymin Patel, Charlie Smart, Ben Smithgall, Umi Syam, Rumsey Taylor, Miles Watkins and Isaac White.

Additional data collection by Alice Park, Rachel Shorey, Thu Trinh and Quoctrung Bui

Candidate photo research and production by Earl Wilson, Alana Celii, Lalena Fisher, Yuriria Avila, Amanda Cordero, Laura Kaltman, Andrew Rodriguez, Alex Garces, Chris Kahley, Andy Chen, Chris O'Brien, Jim DeMaria, Dave Braun and Jessica White

Reporting contributed by Alicia Parlapiano.

2020 Election Results

- Alabama ›

Alaska ›

Arizona ›

Arkansas ›

California ›

Colorado ›

Connecticut ›

Delaware ›

D.C. ›

Florida ›

Georgia ›

Hawaii ›

Idaho ›

Illinois ›

Indiana ›

Iowa ›

Kansas ›

Kentucky ›
- Louisiana ›

Maine ›

Maryland ›

Massachusetts ›

Michigan ›

Minnesota ›

Mississippi ›

Missouri ›

Montana ›

Nebraska ›

Nevada ›

New Hampshire ›

New Jersey ›

New Mexico ›

New York ›

North Carolina ›

North Dakota ›

Ohio ›

- Oklahoma ›

Oregon ›

Pennsylvania ›

Rhode Island ›

South Carolina ›

South Dakota ›

Tennessee ›

Texas ›
- Utah ›

Vermont ›

Virginia ›

Washington ›

West Virginia ›

Wisconsin ›

Wyoming ›

Past Election Results

2020 Primaries | 2018 | 2016 | 2014 | 2012 | 2010 | 2008