

INTEGRATION DOCUMENT

pine labs

WordPress

Supported version: 3.6.3v to 7.2.2v

Introduction

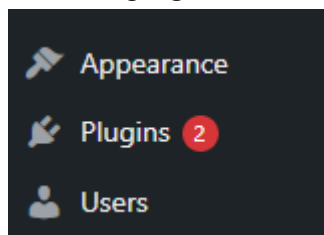
This guide will show you how to Install and configure the PinePG Edge Plugin for WordPress on your Wordpress-powered website for payments through Credit Card, Debit Card, and EMI. The plugin supports Payment through the PinePG Edge platform.

Steps to Integrate

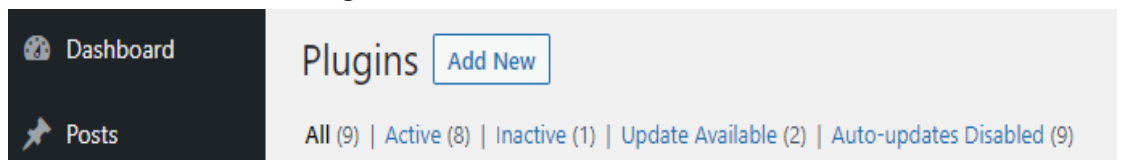
1. First, download the extension files from the download link. This will typically be in the form of a zip file.
2. The Plugin can be installed in two ways:
 - 1) WordPress plugin installer
 - 2) Manual installation

1) WordPress plugin installer

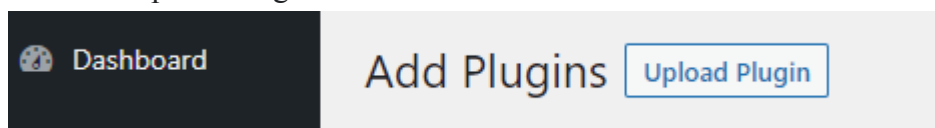
- a) Login to WordPress Admin panel
- b) Click the plugin tab



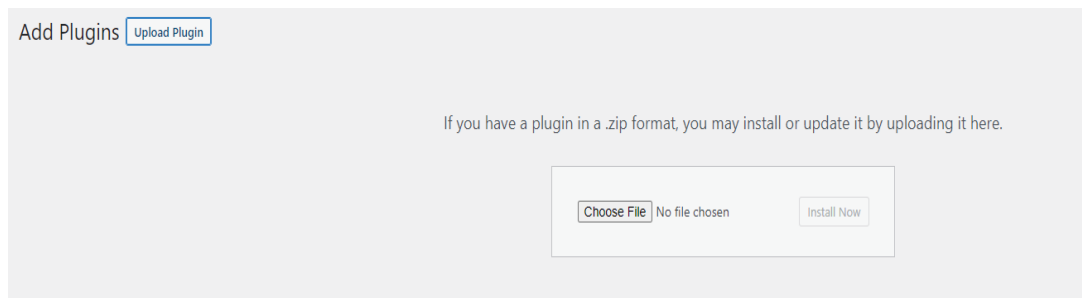
- c) Click on the Add New Plugin button



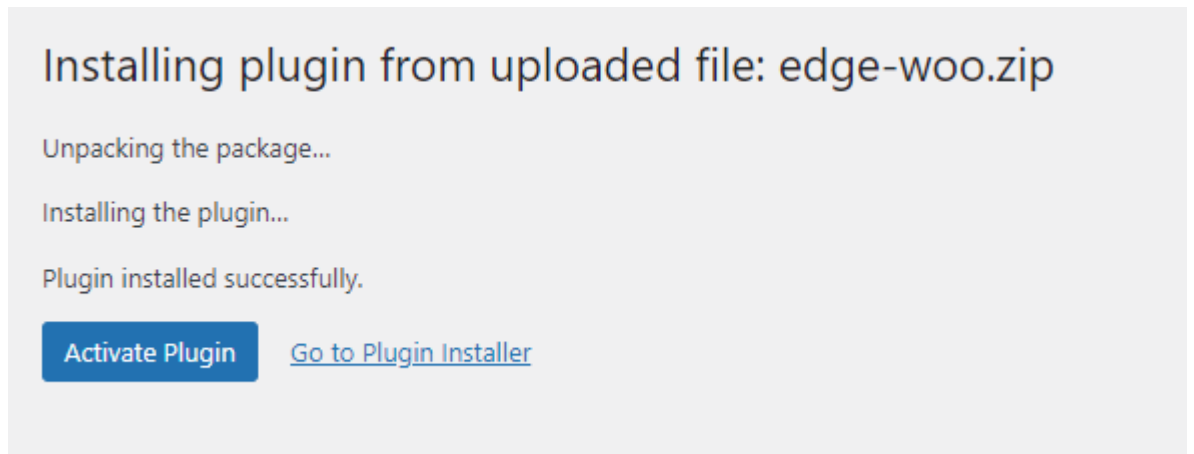
- d) Click the Upload Plugin button




- e) Choose the downloaded zip file for edge plugin



- f) After uploading the zip file click on the Install Now button
- g) Now click on the Activate button

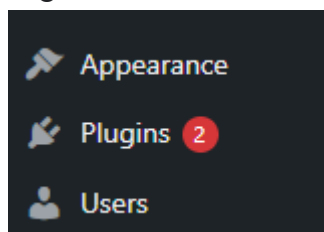


- h) You should get the plugin activated message and the installed plugin can be seen as Edge by Pine Labs for WooCommerce



2) Manual installation

- a) Unzip the file and then copy the folder from this unzip folder and paste/upload it to <wordpress root>\wp-content\plugins folder.
- b) Login to the WooCommerce admin panel and go to the Plugins

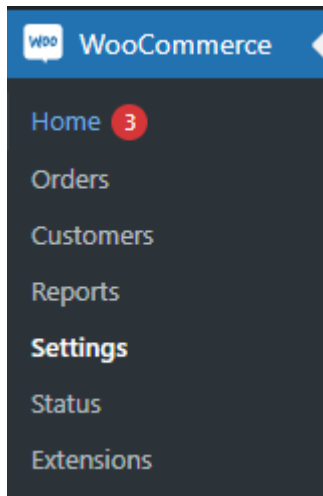


- c) Activate the Edge Plugin by clicking on the Active button

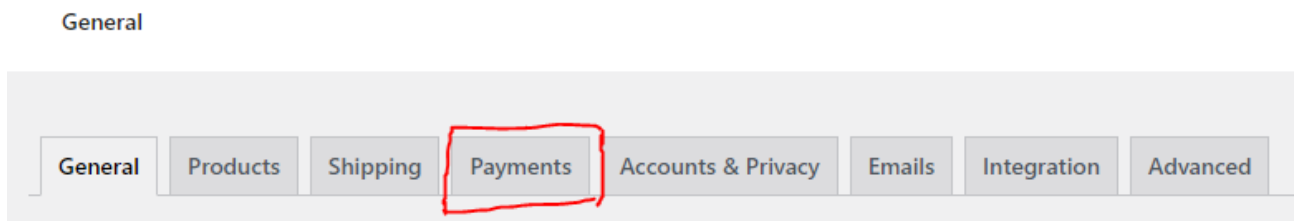


Steps for Plugin Configuration

1. Click on the WooCommerce -> setting tab



2. Click on the Payments Tab



3. Click on the Edge plugin name



4. In this list, you should see the payment method provided by the extension you installed. If it is listed there, the extension has been installed successfully and is ready for use.

In this extension fill up the required fields like Merchant Key, Access Code, Merchant secret, etc.

Edge - Payment Gateway by Pine Labs

Pine Labs is one of the leading payments solutions company in India.

Enable/Disable

☒ Enable Edge

Cart System

Multi Cart



Single or Multi Cart System

Description:

Pay securely via Edge - Payment Gateway by Pine Labs.

This controls the description which the user sees during checkout.

Gateway Mode

Sandbox



Mode of gateway subscription.

Merchant ID

Merchant ID

Secret Key

Secret Key

Payment Modes

Payment Modes as Comma Separated Values

Merchant Access Code

Merchant Access Code

Return Page

Default Pinelab Page



Page to redirect to after transaction from Payment Gateway

Save changes

4.1 Enable: 'Yes' to enable the module.

4.2 Cart System: This option has Single and Multi-Cart options. If you have credentials for a single cart, then select the Single Cart option. If you have credentials for a multi-cart, then select the Multi-Cart option.

4.3 Description: Enter the appropriate description to display on the checkout page.

4.4 Gateway Mode: Sandbox for testing the payment gateway and selecting Production for accepting the real payments.

4.5 Merchant Id: add the Id as per the selected Payment Environment (Test / Live)

4.6 Merchant Access Code: add the Access Code as per the selected Payment Environment (Test / Live)

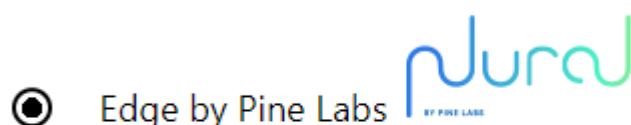
4.7 Merchant Secret: add the Merchant Secret as per the selected Payment Environment (Test / Live)

4.8 Payment Mode: Add a mode that is enabled for your merchant

4.9 Return Page: Use My Account as the default return page after payment response. You may create a custom page and select it here. However, the custom page must contain appropriate WordPress / WooCommerce codes to show custom messages. Refer WordPress / WooCommerce development guide for custom pages.

Fill in the required fields and then click on the save changes button.



5. After successfully installing the extension, you can see the Payment method of your extension on your Checkout Page.



Pay securely via Edge – Payment Gateway by
Pine Labs.


6. When you click on Place Order you will see the payment gateway window where you must choose your payment options:

In the case of a Special Offer





Merchant Transaction ID: 000000032
Total amount to be paid : ₹10827


Choose a payment option


 EMI

Special offer

 Cashback on Full payment

Special offer

 Credit Debit Cards

 KOTAK Bank Card

401200*****1112 Expiry 05/25


Registered Mobile No. 9898989898

Choose another option

Pay with another EMI type



Pay with saved card EMI

Your payment details are secured via 128 Bit encryption by Verisign




Privacy Policy | Terms of Use | Copyright © 2019-2020 Pine Labs, All rights reserved.


In the case of Standard EMI

Merchant Transaction ID: order63b432f65014f_000000003
Total amount to be paid : ₹30

Choose a payment option

 EMI


 Credit Debit Cards


Select EMI type

Standard EMI

Standard interest rates apply on these EMIs

Credit Card


 HDFC

 ICICI


or

Select Bank

Your payment details are secured via 128 Bit encryption by Verisign



7. After completing the payment successfully you will redirect to the success page:



Checkout

Thank you for shopping with us. Your account has been charged and your transaction is successful. We will be processing your order soon.

ORDER NUMBER: 189 DATE: January 9, 2023 EMAIL: [REDACTED] TOTAL: ₹10.00 PAYMENT METHOD: Edge by Pine Labs

Order details

PRODUCT	TOTAL
test1 × 1	₹10.00
Subtotal:	₹10.00
Payment method:	Edge by Pine Labs
Total:	₹10.00

8. If the payment failed then the user can redirect to the failure page.

Checkout

Unfortunately your order cannot be processed as the originating bank/merchant has declined your transaction. Please attempt your purchase again.

[Pay](#) [My account](#)

Order details

PRODUCT	TOTAL
test1 × 1	₹10.00
Subtotal:	₹10.00
Payment method:	Edge by Pine Labs
Total:	₹10.00

Note:

Pine Plugins don't handle shipping or any additional charges so cart value must be equivalent to Product value hence take the same internally.

Please note no additional charges like TDR, GST, etc are handled in our Plugins and the same need to be manually handled at the merchant end.