

# Student's Report

June Intake 224 ▲ 492

Sept intake 531 ▲ 1199

March Intake 245 ▲ 565

## Total Students

1000

## Institute and Departments

Institute, Department

- ☒ ntu
  - ☐ arts
  - ☐ engineering
  - ☐ science
- ☒ nus
  - ☐ arts
  - ☐ engineering
  - ☐ science
- ☒ smu

## Year

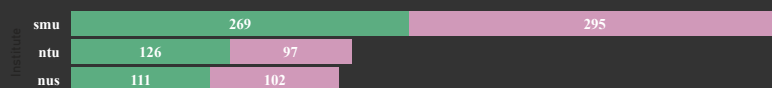
Year

Payal Mohanty



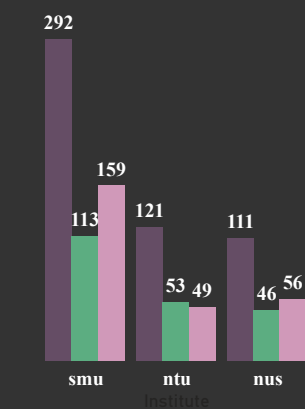
## Total Students per Institute

Status ● Active ● Withdrawn

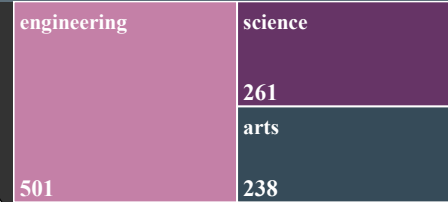


## Total Students per Institute

Qualifi... ● Phd. ● Degree ● Bachelor

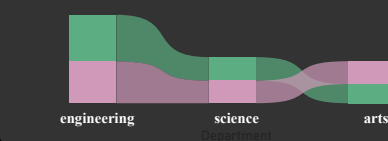


## No. of Students per Qualification



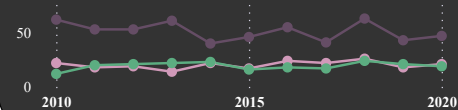
## Student's Status by Department and Status

Status ● Active ● Withdrawn



## Total Students by Year and Institute

Institute ● ntu ● nus ● smu



## Count of id by Institute, Department and Qualification

