



Overall

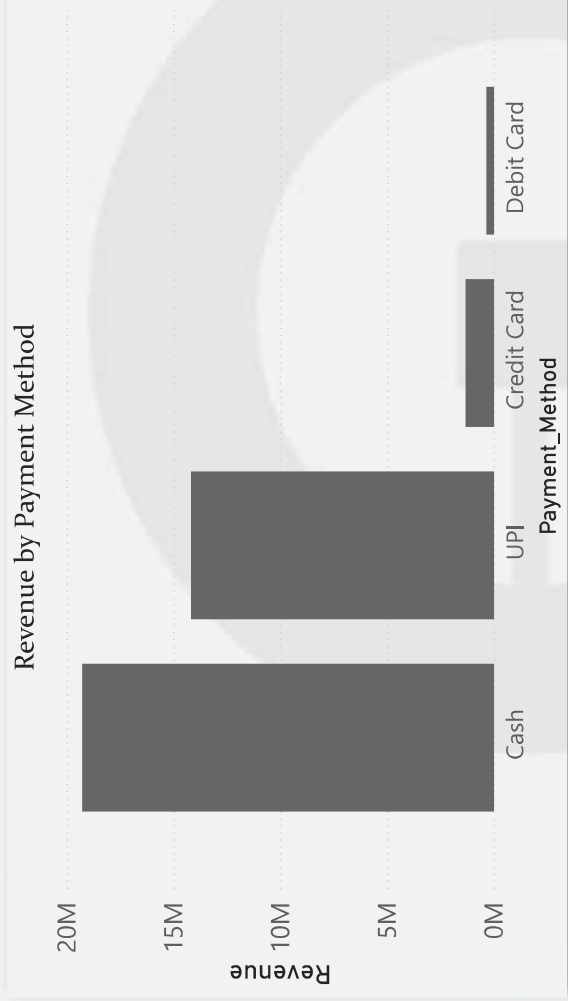
Vehicle Type

Revenue

Cancellation

Ratings

Vehicle Type	Total Booking Value	Success Booking Value	Avg. Distance Travelled	Total Distance Travelled
Prime Sedan	8.30M	5.22M	25.01	234.54K
Prime SUV	7.93M	4.88M	24.88	223.85K
Prime Plus	8.05M	5.02M	25.03	227.19K
Mini	7.99M	4.89M	24.98	24.98
Auto	8.09M	5.05M	10.04	92.04K
Bike	7.99M	4.97M	24.93	227.75K
E-Bike	8.18M	5.05M	25.15	230.84K

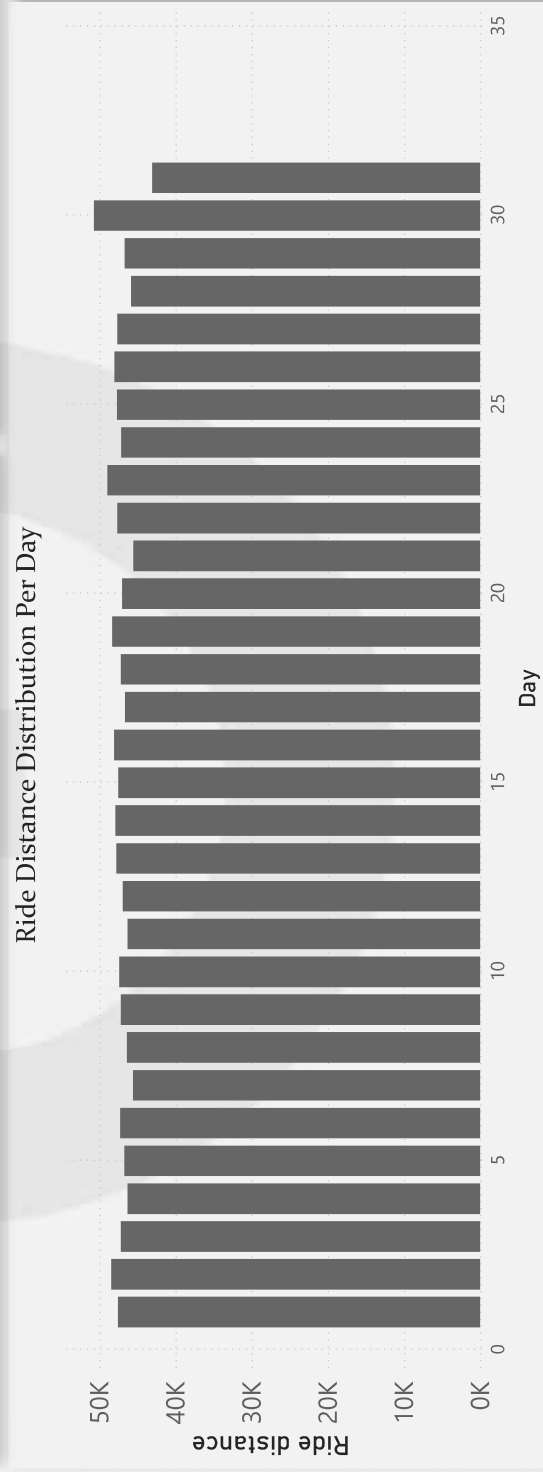


Date

All

Top 5 Customers

Customer_ID	Sum of Booking_Value
CID308763	6281
CID353074	6110
CID734557	6177
CID785112	8025
CID836942	6019
Total	32612











### Driver Ratings

	Prime Sedan	3.99		Prime SUV	4.01		Prime Plus	4.00		Mini	3.99		Auto	4.00		Bike	3.98		E-Bike	4.01
---	-------------	------	---	-----------	------	--	------------	------	---	------	------	---	------	------	---	------	------	---	--------	------

### Customers Ratings

	Prime Sedan	4.00		Prime SUV	4.00		Prime Plus	4.01		Mini	4.00		Auto	4.00		Bike	3.99		E-Bike	3.99
--	-------------	------	--	-----------	------	---	------------	------	--	------	------	--	------	------	--	------	------	--	--------	------