

View/Print Label





- 1. Ensure there are no other shipping or tracking labels attached to your package.**
Select the Print button on the print dialogue box that appears. Note: If your browser does not support this function, select Print from the File menu to print the label.
- 2. Fold the printed label at the solid line below.** Place the label in a UPS Shipping Pouch. If you do not have a pouch, affix the folded label using clear plastic shipping tape over the entire label.
- 3. GETTING YOUR SHIPMENT TO UPS**
Customers with a scheduled Pickup
 - Your driver will pickup your shipment(s) as usual.
Customers without a scheduled Pickup
 - Schedule a Pickup on [ups.com](https://www.ups.com) to have a UPS driver pickup all of your packages.
 - Take your package to any location of The UPS Store®, UPS Access Point(TM) location, UPS Drop Box, UPS Customer Center, Staples® or Authorized Shipping Outlet near you. To find the location nearest you, please visit the 'Locations' Quick link at [ups.com](https://www.ups.com).

UPS Access Point™
ADVANCE AUTO PARTS STORE
5399
5339 N INTERSTATE 35
AUSTIN TX 78723-2557

UPS Access Point™
CVS STORE # 6822
5256 BURNET RD
AUSTIN TX 78756-2403

UPS Access Point™
THE UPS STORE
8120 RESEARCH BLVD
AUSTIN TX 78758-8475

FOLD HERE

BRUCE WILCOXON 18007425877 BRUCE WILCOXON 6401 AIRPORT BLVD AUSTIN TX 78752	SHIP TO: HUNTER IMAN 8323413405 HOPSCOTCH PORTLAND 1020 SE 10TH AVE PORTLAND OR 97214	20 LBS DWT: 21,16,15	1 OF 1
		OR 972 9-08 	
UPS 2ND DAY AIR A.M. 2A TRACKING #: 1Z 103 ETG A5 3227 6220			
BILLING: P/P DIRECT DELIVERY ONLY ADULT SIGNATURE REQUIRED-MIN 21		 XOL 23.07.01 NV45 29.0A 07/2023*	