

Overview of Sales Report 2014-2017

Jan 1, 2015 - Dec 31, 2015

Record Count

337

↑ 17.0%

Total Sales

103.7K

↑ 9.6%

Total Profit

24.6K

↑ 20.9%

%Profit

23.7%

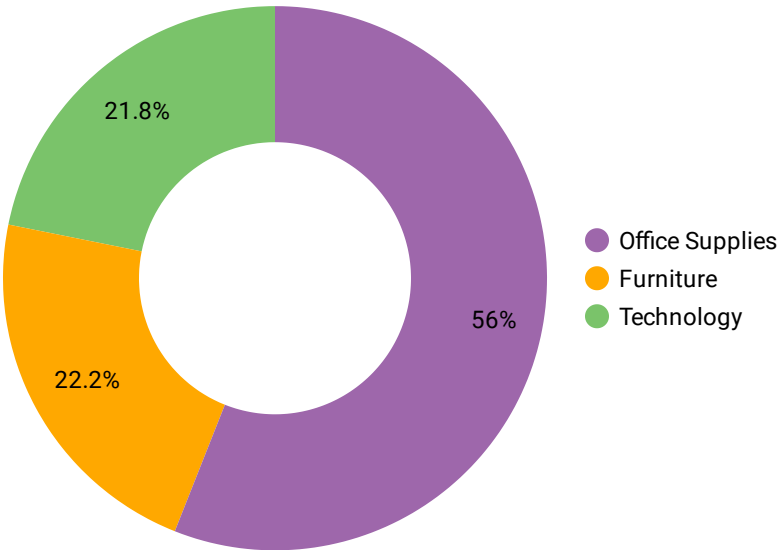
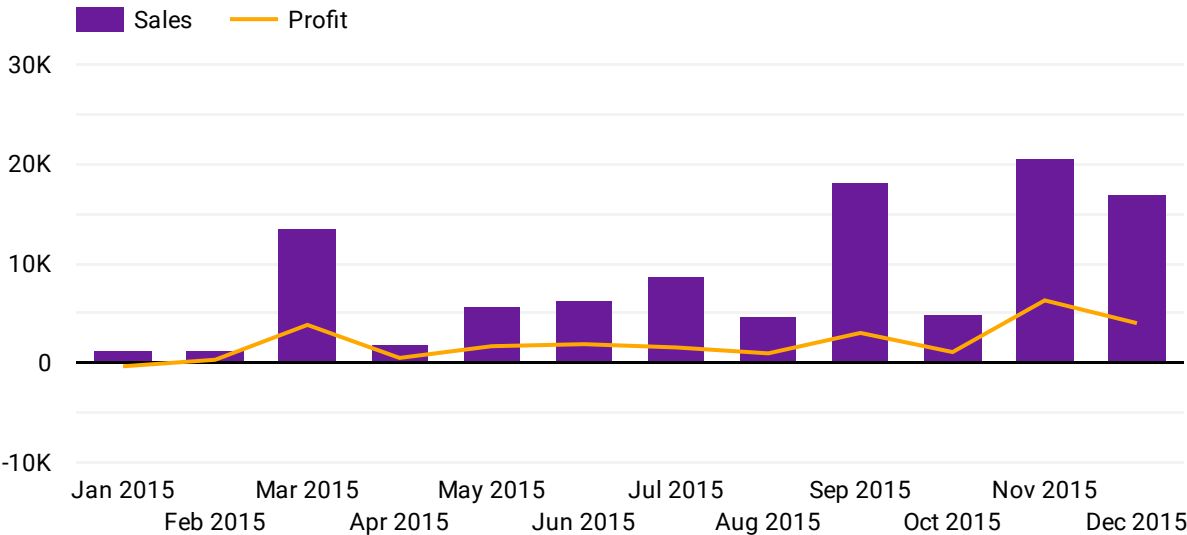
↑ 10.3%

Total Quantity

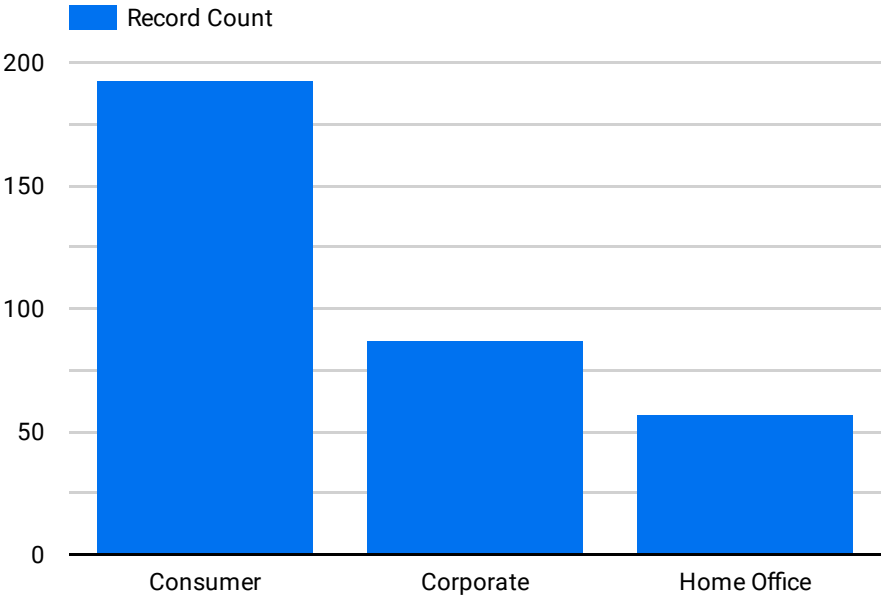
1,241

↑ 13.1%

State: Washington, New York (2)



	Customer Na...	Post...	State	City	Recor...	Avg Sales	AVG Profit
1.	Victoria Wilson	98006	Washi...	Bellevue	1	5.28	1.53
2.	Valerie Doming...	10011	New Y...	New York ...	5	444.01	168.39
3.	Tracy Hopkins	10009	New Y...	New York ...	2	98.88	35.46
4.	Tracy Collins	10024	New Y...	New York ...	2	32.86	13.15
5.	Tony Chapman	98115	Washi...	Seattle	1	141.96	22.71
6.	Tom Prescott	11520	New Y...	Freeport	1	322.59	64.52
7.	Tim Brockman	10024	New Y...	New York ...	2	327.94	157.05
8.	Ted Trevino	14609	New Y...	Rochester	2	326.21	98.69
9.	Tanja Norvell	10009	New Y...	New York ...	1	559.93	167.98
10.	Tamara Willing...	98105	Washi...	Seattle	5	842.13	119.62
11.	Tamara Manning	13021	New Y...	Auburn	6	32.21	7.46



Overview of Sales Report 2014-2017

Segment ▾

