

Blinkit

India's Last Minute App

FILTER PANEL

Outlet Location ...

All

Outlet Size

All

Item Type

All

\$1.20M

TOTAL SALES

\$141

AVG SALES

8523

NO OF ITEMS

3.9

AVG RATING

Total Sales

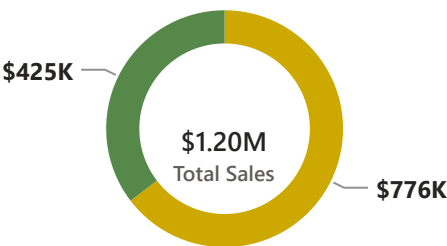
Average Sales

Avg Rating

No of Items

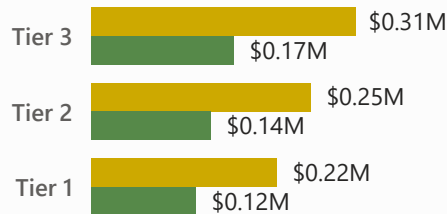
FAT CONTENT

Low Fat Regular

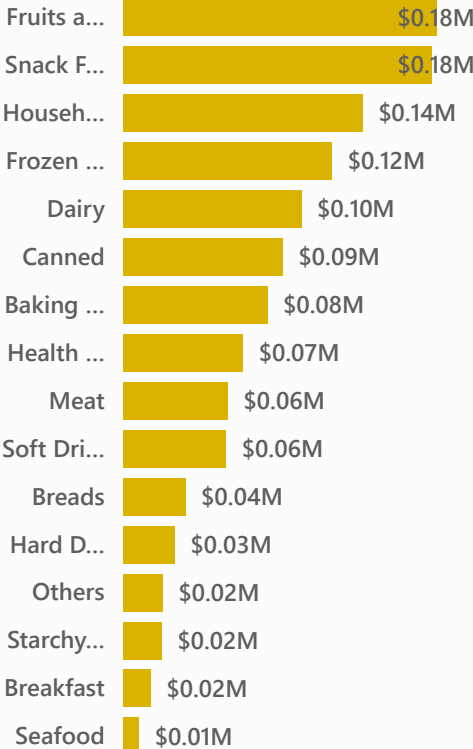


FAT BY OUTLETS

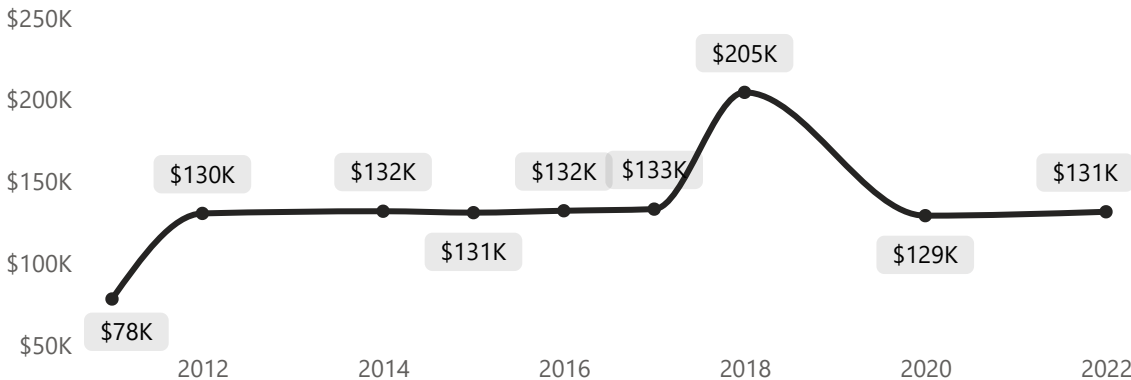
Low Fat Regular



ITEM TYPE

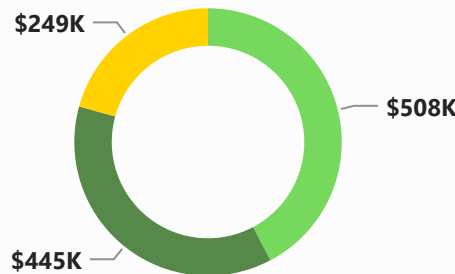


Outlet Establishment Year

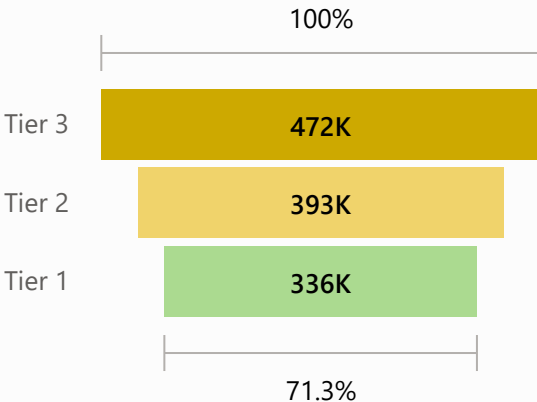


OUTLET SIZE

Medium Small High



Outlet Location



OUTLET TYPE

Outlet Type	Total Sales	No of Items	Average Sales	Avg Rating	Average c Item Visibil
Grocery Store	\$151.94K	1083	\$140	4	0.10
Supermarket Type2	\$131.48K	928	\$142	4	0.06
Supermarket Type1	\$787.55K	5577	\$141	4	0.06
Supermarket Type3	\$130.71K	935	\$140	4	0.06