




Global Analysis



Restaurant Analysis



Performance Analysis



8849

Restaurants



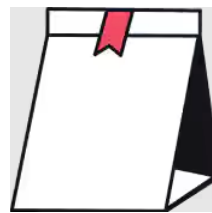
8

Countires



64

Cities



112

Cuisines

Continents

Select all

Africa


Asia

Australia

Europe

North
America

South
America



Restaurant Analysis



Country

All

City

All

Continents

Asia

Online Delivery

☐ No

☐ Yes

Has Table booking

☐ No

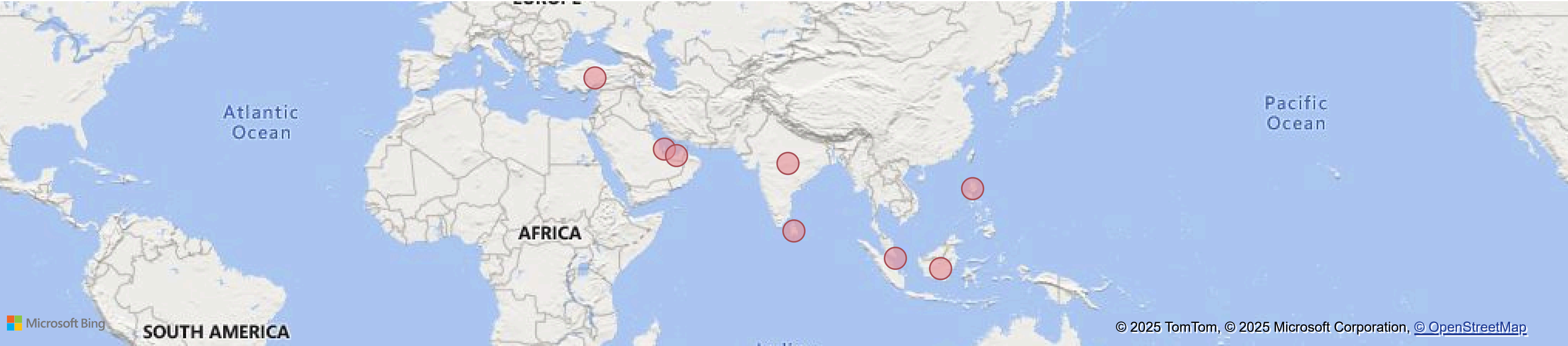
☐ Yes

8849

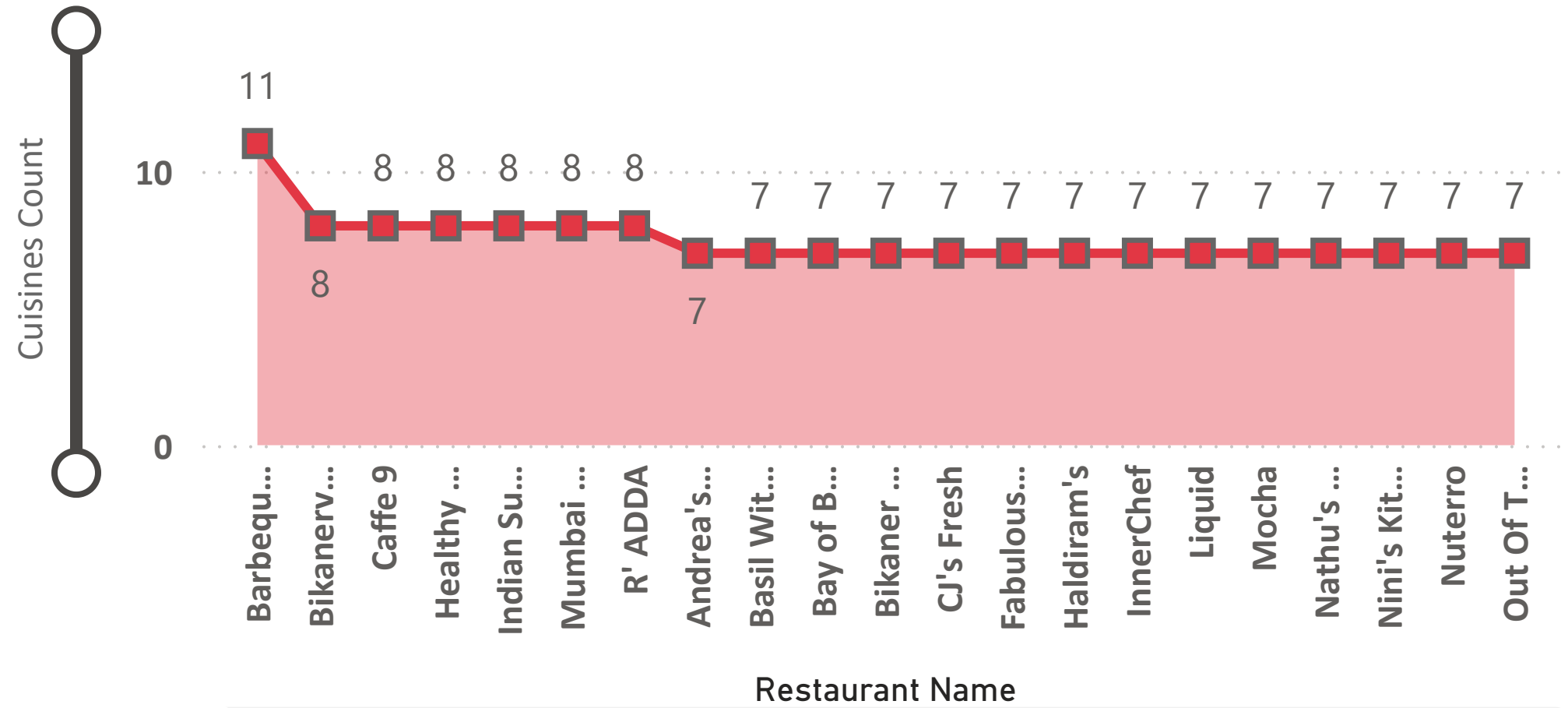
Restaurant Count

Restaurant by Continent, Country and City

Continent Asia



Cuisines Count by Restaurant Name



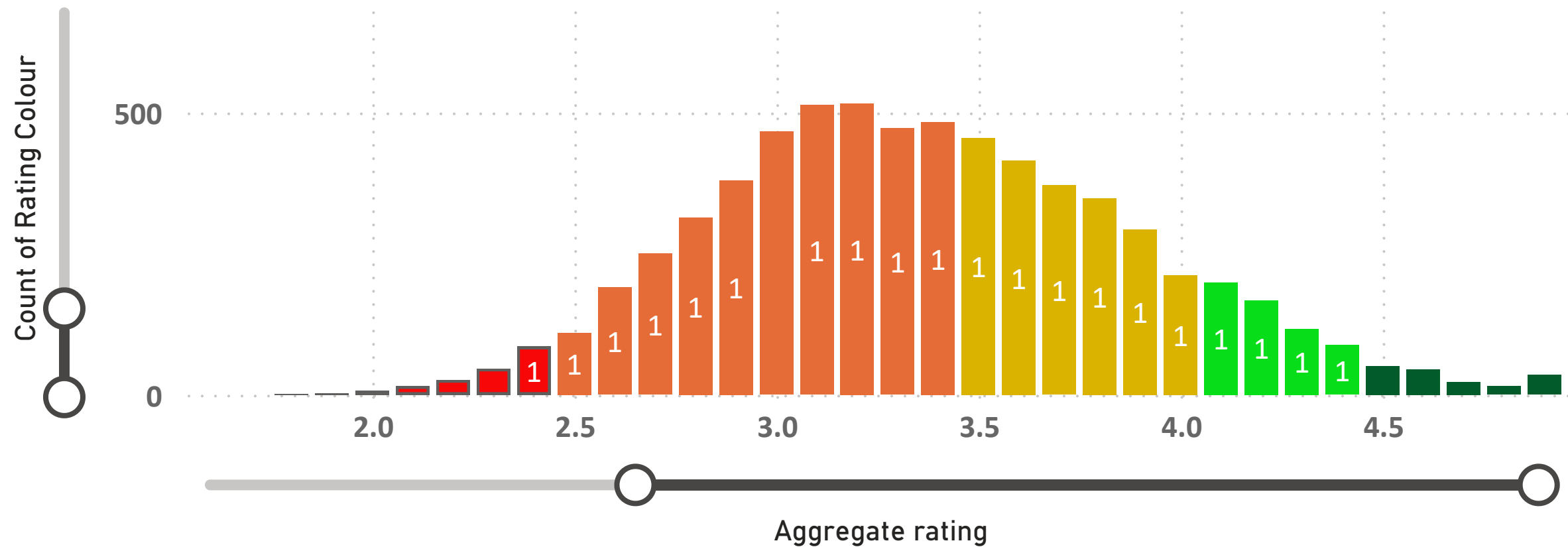
Restaurant Name	Cuisines
Zync - Rosewood Hotel	North Indian, Chinese, Continental
Zustt Yummy	North Indian, Chinese, Fast Food
Zune - Piccadily Hotel	North Indian, Kashmiri, Mughlai
Zuka Choco-la	Desserts
Zucca Pizzeria	Pizza
Zooby's Kitchen	North Indian, Mughlai, Chinese
Zombiez	Chinese, North Indian
Zolocrust - Hotel Clarks Amer	Italian, Bakery, Continental
Zoot Desserts	Bakery, Desserts



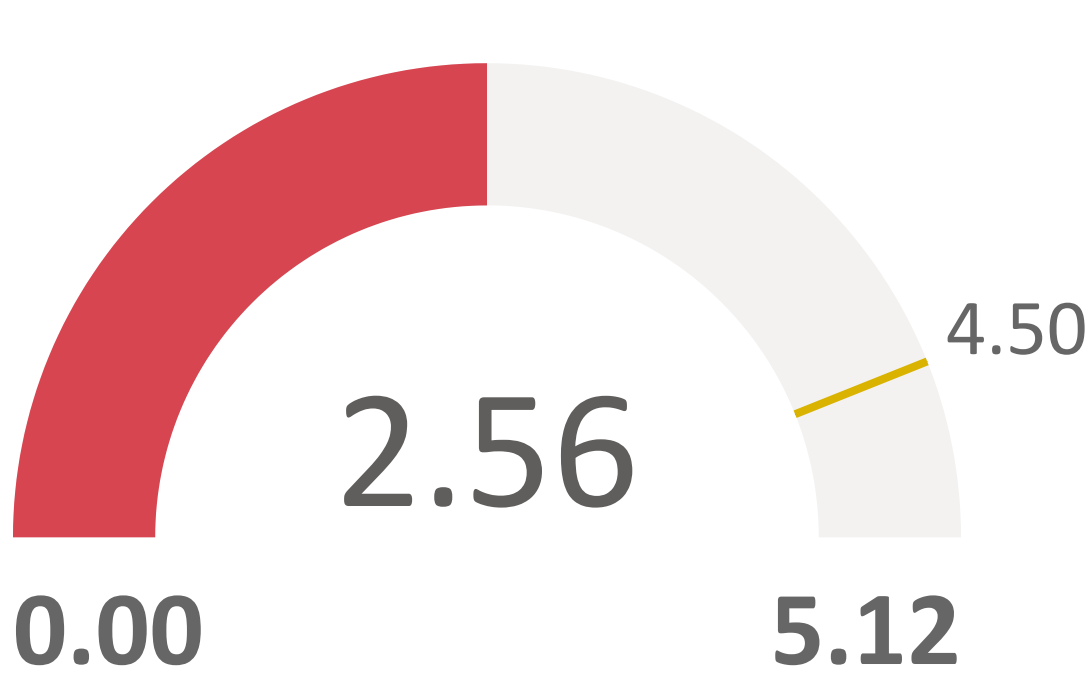
Performance Analysis

Rating as per color

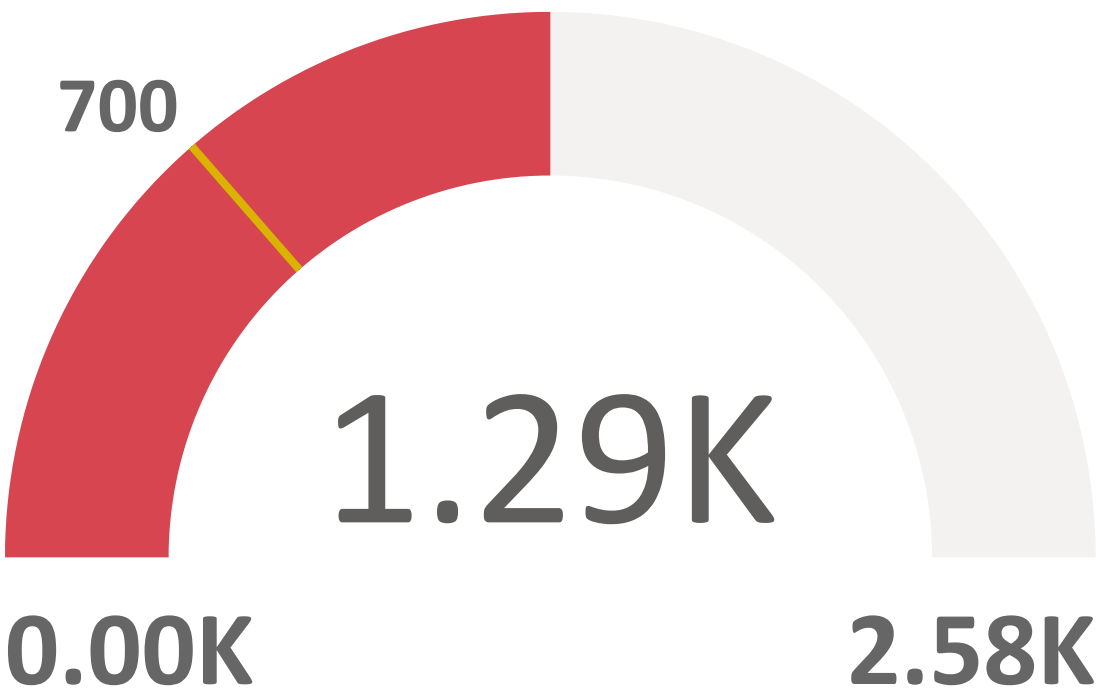
Rating Colour Blue Dark Green Green Orange Red Yellow



Average Rating



Average Cost



Restaurants with highest average rating

Restaurant Name	Average Rating	Continent	Country	City
CakeBee	4.90	Asia	India	Coimbatore
Carnival By Tresind	4.90	Asia	UAE	Dubai
Caterspoint	4.90	Asia	India	Gurgaon
Draft Gastro Pub	4.90	Asia	Turkey	Istanbul
Gaga Manjero	4.90	Asia	Turkey	Ankara
Grandson of Tunday Kababi	4.90	Asia	India	Lucknow
Indian Accent - The Manor	4.90	Asia	India	New Delhi
Mainland China Restaurant	4.90	Asia	Qatar	Doha

Restaurants with Lowest Average Cost

Restaurant Name	Average Cost	Continent	Country	City
Atmosphere Grill Cafe Sheesha	0.00	Asia	India	Kanpur
BMG - All Day Dining	0.00	Asia	India	Dehradun
Chapter 1 Cafe	0.00	Asia	India	Agra
Deena Chat Bhandar	0.00	Asia	India	Varanasi
Sheroes Hangout	0.00	Asia	India	Agra
The BrewMaster	0.00	Asia	India	Allahabad
The Latitude - Radisson Blu	0.00	Asia	India	Agra
UrbanCrave	0.00	Asia	India	Kanpur