



**Atliq Hardware**

## Business Insight 360



Report Refresh  
Date

12 April 2022

Values are in Dollars & Millions

Designed by:  
Pooja Reddy Nedhunuri



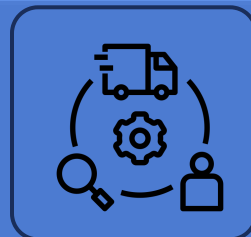
### Finance View

Get **P & L statement** for any customer / product / country or aggregation of the above over any time period and More..




### Sales View

Analyse the performance of your customer(s) over key metrics like Net Sales, Gross Margin and view in **Growth matrix.**




### Supply Chain View

Get **Forecast Accuracy**, Net Error and risk profile for product, segment, category, customer etc.



### Marketing View

Analyse the performance of product(s) over key metrics like Net Sales, **profitability / Growth matrix.**



### Executive View

A **top level dashboard** for executives consolidating top insights of business.



Support