

## **EXPERIMENT – 6**

**Objective:** To Install Mendeley and consider Mendeley desktop for academic references.

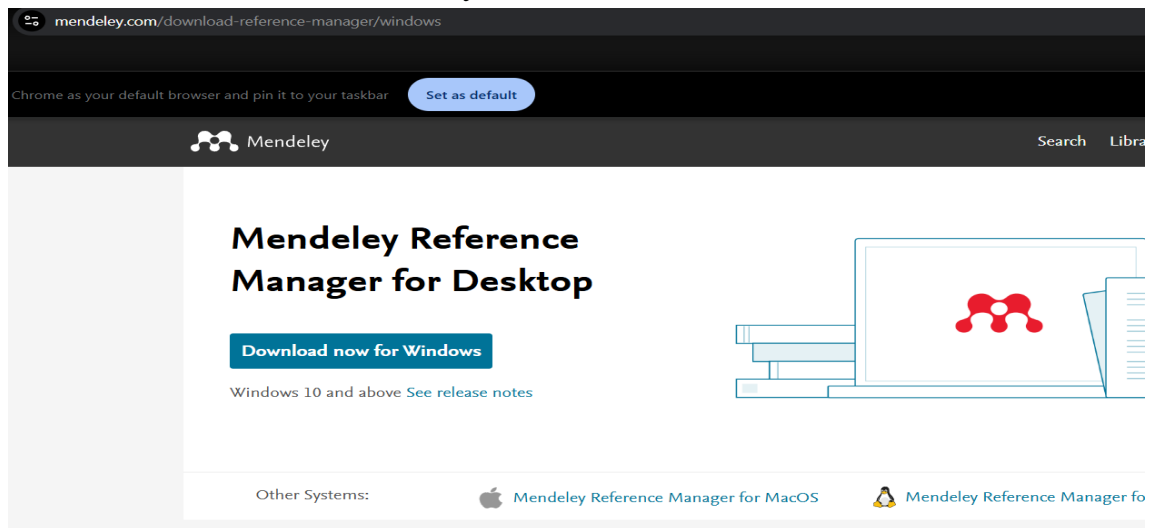
**Software and Tool used:** Mendeley desktop, Browser,

**Theory Overview:** Mendeley is a free reference manager that can help you store, organize, note, share and cite references and research data:

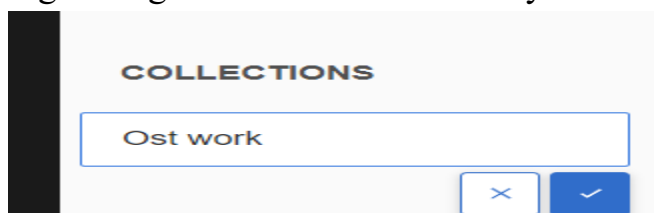
- Automatically generate bibliographies
- Collaborate easily with other researchers online
- Easily import papers from other research software
- Find relevant papers based on what you're reading
- Access your papers from anywhere online

### **Procedure:**

1. Download Mendeley desktop .  
<https://www.mendeley.com>
2. Create an account on Mendeley.



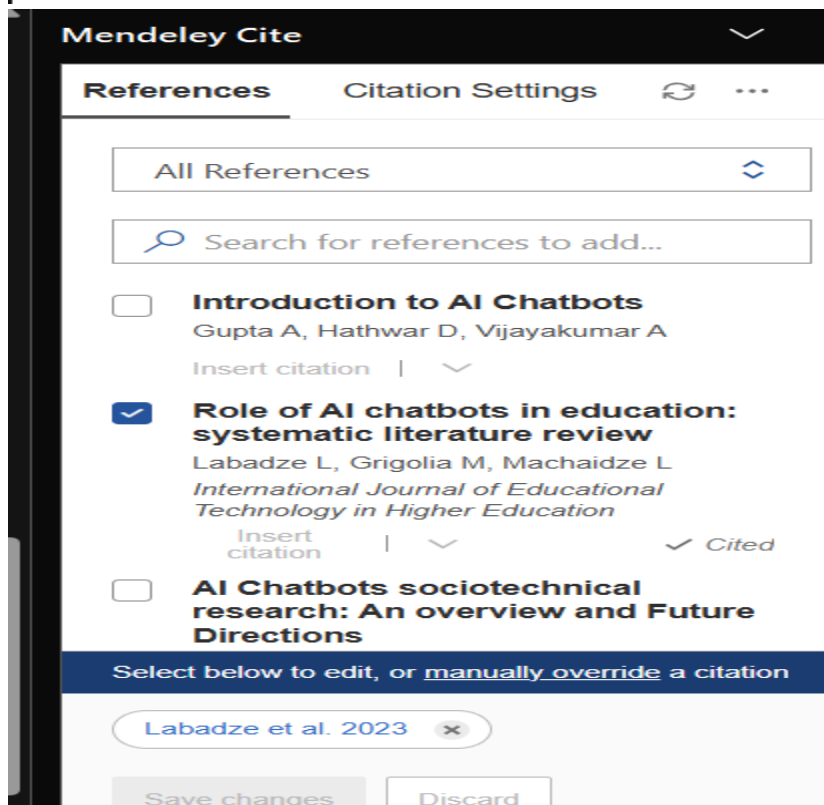
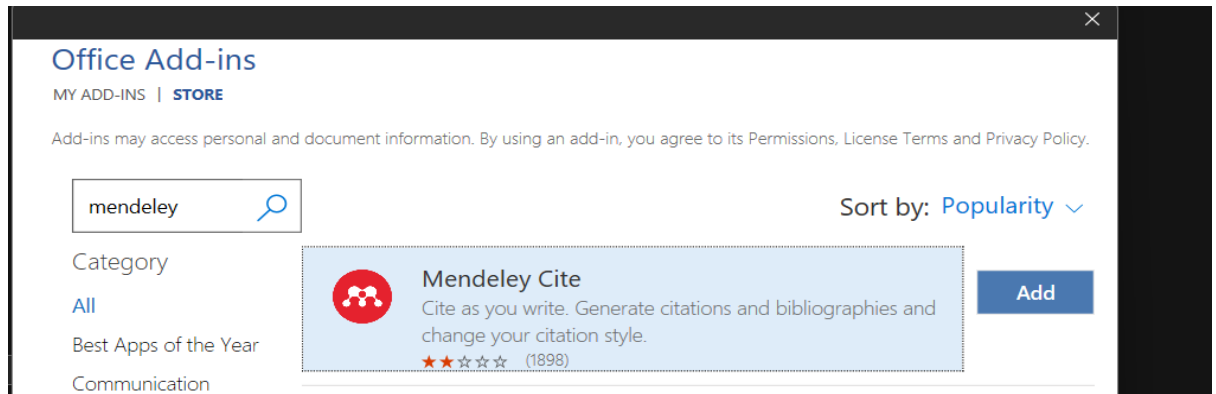
3. In the left sidebar, click "+ New Collection" to create a new folder for organizing your references.



4. Add Sample PDFs with Metadata

+ Add references		All References / Ost work		Search Filters	
Import file(s) Select files from your computer  Import folder(s) Select folder from your computer		AUTHORS	YEAR	TITLE	SOURCE
		☆ Gupta, Aishwarya; Hathwar...		Introduction to AI Chatbots	9:09 PM
		☆ Labadze, Lasha; Grigolia, ...	2023	Role of AI chatbots in education: systematic literature review	International Journal... 9:09 PM

5. In Microsoft Word, go to Insert > Get Add-ins (or Office Add-ins), search for "Mendeley Cite", and click "Add" to install the plugin.



6. Citation in IEEE Format.

