

HR ANALYTICS DASHBOARD

Human Resources

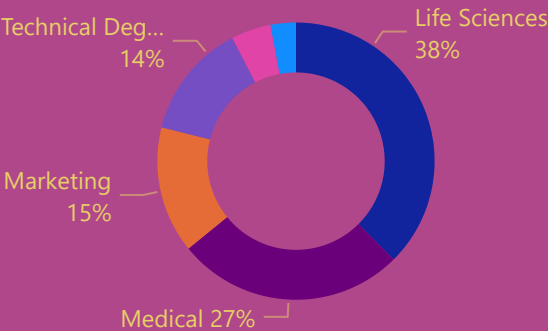
Research & Development

Sales

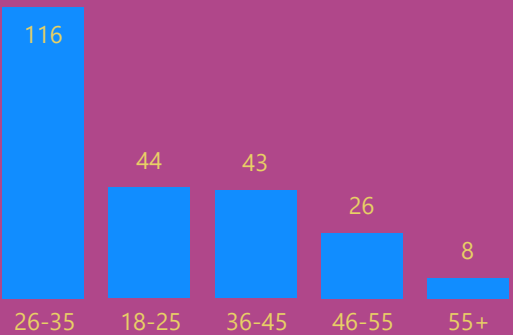
Attrition Based on Job Satisfaction

JobRole	1	2	3	4	Total
Healthcare Representative	2	2	1	4	9
Human Resources	5	2	3	2	12
Laboratory Technician	20	8	21	13	62
Manager	1	2	1	1	5
Manufacturing Director	2	2	4	2	10
Research Director	0	1	1	0	2
Research Scientist	13	10	15	9	47
Sales Executive	16	9	18	14	57
Sales Representative	7	10	9	7	33
Total	66	46	73	52	237

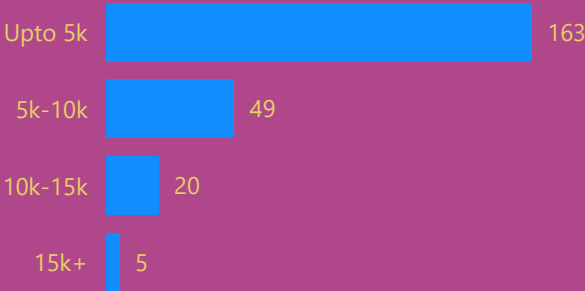
Attrition Based on Education



Attrition Based on Age



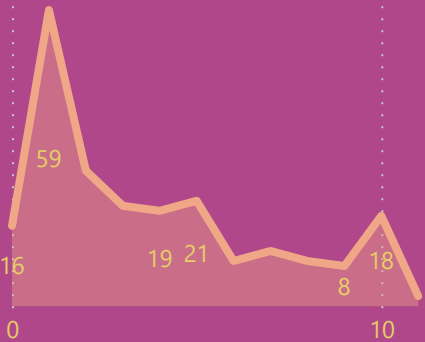
Attrition Based on Salary



Attrition Based on Job Role



Attrition Based on Years



Count of Employees

1470

Attrition

237

Attrition Rate

16.1%

Average Age of Employees

37

Average Salary of Employees

6.5K

Average Years of Experience

7