

# Super Store Sales Dashboard

Region

Central

East

South

West

Sales

2M

Quantity

22K

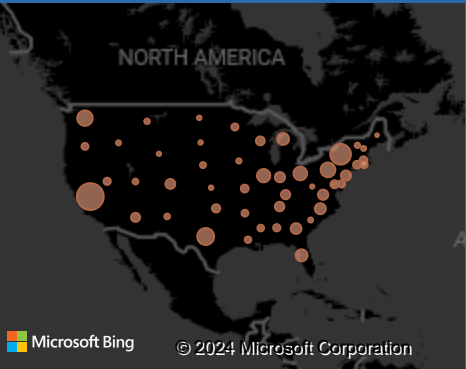
Profit

175K

Avg Delivery Date

4

Sum of Sales and Sum of Profit  
by State



Sales By Ship Mode

Stand... 0.33M

Secon... 0.11M

First C... 0.08M


Same ... 0.03M

Sum of Sales by Segment



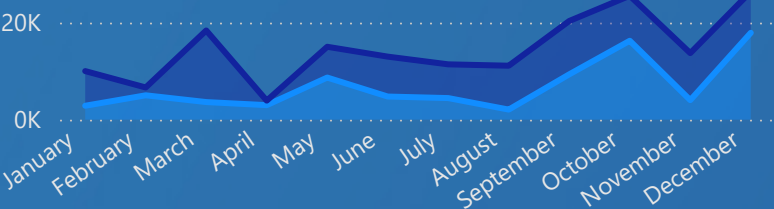
Monthly Sales By YoY

Year ● 2019 ● 2020



Monthly Profit By YoY

Year ● 2019 ● 2020



Sales By Category

Office S... 0.64M

Technol... 0.47M

Furniture 0.45M

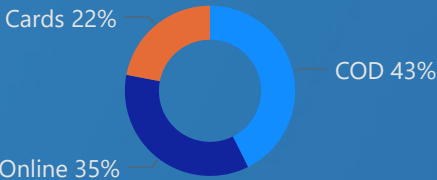
Sales By  
SubCategory

Phones 0.20M

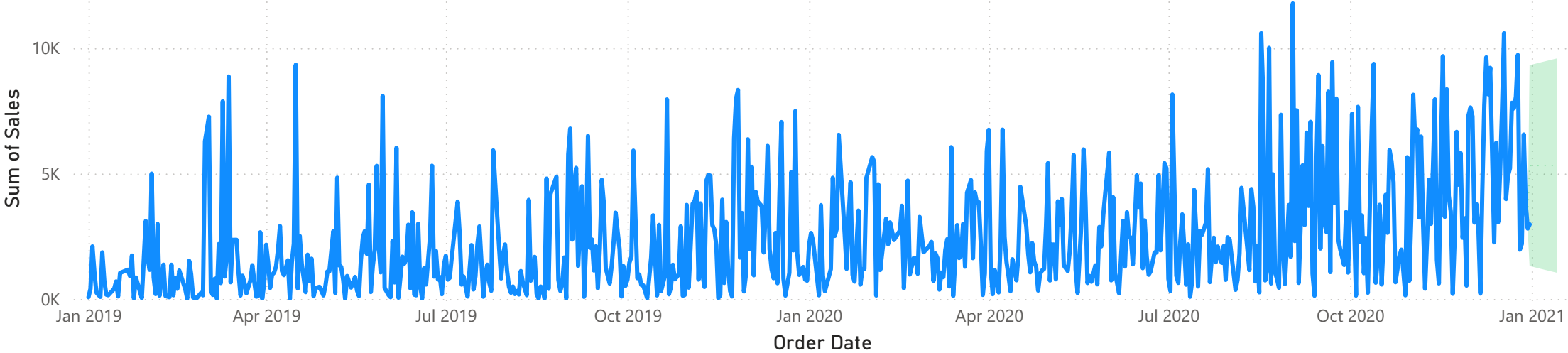
Chairs 0.18M

Binders 0.17M

Sum of Sales by Payment Mode



Sum of Sales by Order Date



Sum of Sales by Order Date

