

Credit Card Customer Report

Q4

Q3

Q2

Q1

Week_Start_Date

All

Total Revenue

23.4M

Total Income

575.9M

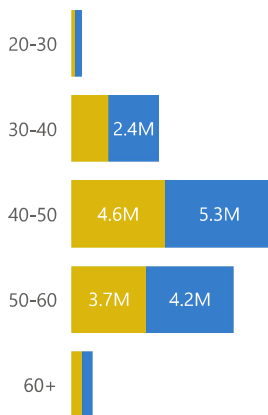
Total Interest

3M

Customer Satisfaction Score

3.2

Revenue by Age Group



M

12.62M

F

10.82M

M

F

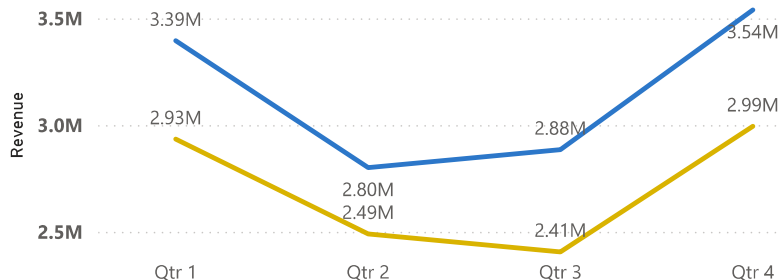
Silver

Blue

Gold

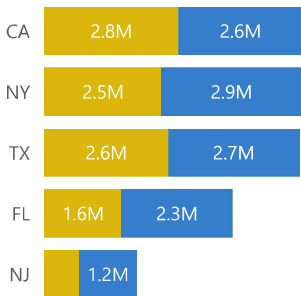
Platinum

Revenue vs Gender

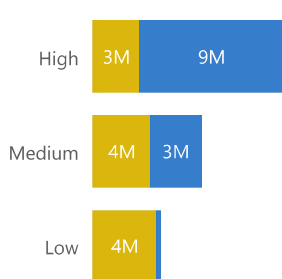


Customer_Job	Sum of Revenue	Sum of Income	Sum of Interest_Earned
Blue-collar	2,915,160.43	72262158	398,811.43
Businessman	7,139,857.71	186959919	1,036,531.71
Govt	3,233,768.88	88773989	465,498.88
Retirees	2,066,182.62	48675030	285,306.62
Selfemployeed	3,633,206.14	75313288	494,023.14
White-collar	4,454,834.27	103930055	636,078.27
Total	23,443,010.05	575914439	3,316,250.05

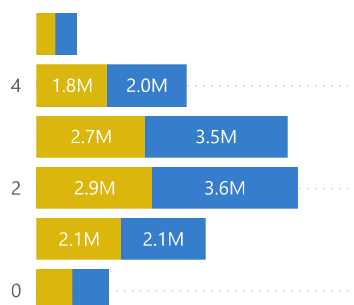
Revenue by Top 5 States



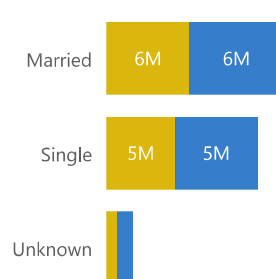
Revenue by Salary Group



Revenue by Dependent Count



Revenue by Marital Status



Revenue by Education Level

