



COFFEE SHOP SALES

SALES REPORT

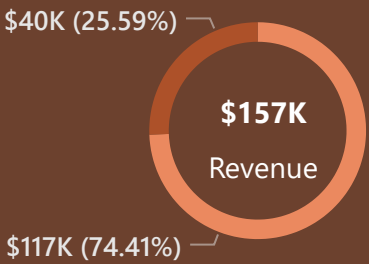
Month May 2023

May 2023

Mon	Tue	Wed	Thu	Fri	Sat	Sun
1	2	3	4	5	6	7
8	9	10	11	12	13	14
15	16	17	18	19	20	21
22	23	24	25	26	27	28
29	30	31				

Hover on this vistual to see details

sales by Weekday / weekends



sales by store_location

Hell's Kitchen \$52.60K	▲ +30.5% +12.3K vs LM
Astoria \$52.43K	▲ +32.8% +13.1K vs LM
Lower Manhattan \$51.70K	▲ +32.0% +12.5K vs LM

Total sales

\$157K

▲ +31.8% | +37.8K vs LM



Total Order

33527

▲ +32.3% | +8.2K vs LM




Total quantity sold

48233

▲ +32.3% | +11.8K vs LM



Sales Trend Over the Period



sales by Product category

Coffee \$60.36K	▲ +31.3%
Tea \$44.54K	▲ +33.5%
Bakery \$18.57K	▲ +32.4%
Drinking Chocolate \$16.32K	
Coffee beans \$8.77K	▲ ...
Branded \$2.89K	
Loose Tea \$2.40K	
Flavours \$1.91K	
Packaged Chocolate \$0.98K	

sales by Product(Top 10)

Barista Espresso \$20.42K	▲ +31.3%
Brewed Chai tea \$17.43K	▲ +31.1%
Hot chocolate \$16.32K	▲ +33.0%
Gourmet brewed coffee \$15.56K	▲ +31.6%
Brewed herbal tea \$10.93K	▲ +35.8%
Brewed Black tea \$10.78K	▲ +34.3%
Premium brewed coffee \$8.74K	▲ +33.1%
Organic brewed coffee \$8.35K	▲ +26.3%
Scone \$8.31K	▲ +29.2%
Drip coffee \$7.29K	▲ +34.6%

Sales by Day & Hour

	Mon	Tue	Wed	Thu	Fri	Sat	Sun	Total
Hour								
6								\$4,913
7								\$14,351
8								\$18,822
9								\$19,145
10								\$19,639
11								\$10,312
12								\$8,870
13								\$9,379
14								\$9,058
15								\$9,525
16								\$9,154
17								\$8,967
18								\$7,680

Total sales

01 January 2023

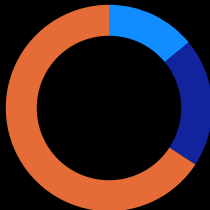
\$6,98,812

Total Order

149116

Total quantity

214470



● Orders

● Qty

● sales

▼ vs LM

Total sales

Fri

Hour No 12

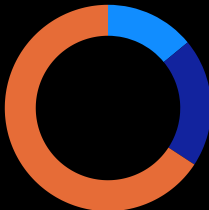
\$6,98,812

Total Order

149116

Total quantity

214470



● Orders

● Qty

● sales

▼ vs LM