

HR Analytics Dashboard

Department

Human Resources

Research & Development

Sales

1473

Sum of EmployeeCount

237

Sum of Count_attrition

36.92

Average of Age

6.50K

Average salary

16.09%

Attrition_rate

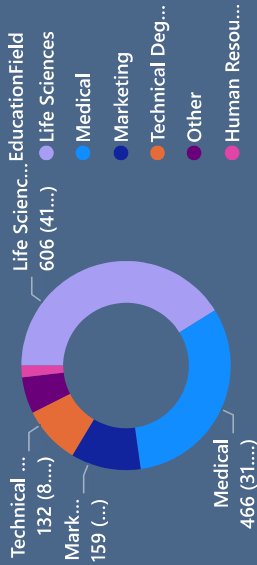
7.00

Average year

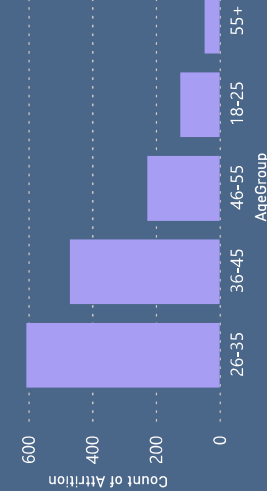
Count of Attrition by Gender



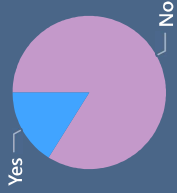
Attrition by Education



Attrition by Age Group

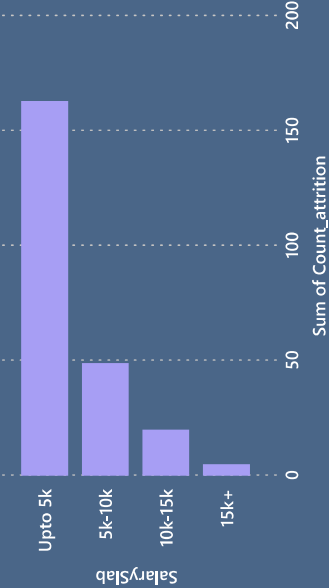


Attrition Count

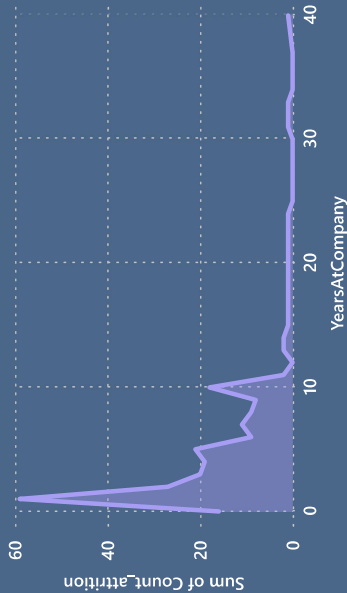


JobRole	1	2	3	4	Total
Sales Representative	7	10	9	7	33
Sales Executive	16	9	18	14	57
Research Scientist	13	10	15	9	47
Research Director	0	1	1	0	2
Manufacturing Director	2	2	4	2	10
Manager	1	2	1	1	5
Laboratory Technician	20	8	21	13	62
Human Resources	5	2	3	2	12
Total	66	46	73	52	237

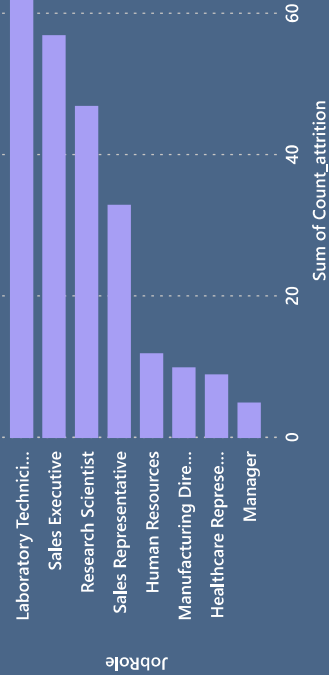
Attrition by Salary Slab



Attrition by YearsAtCompany

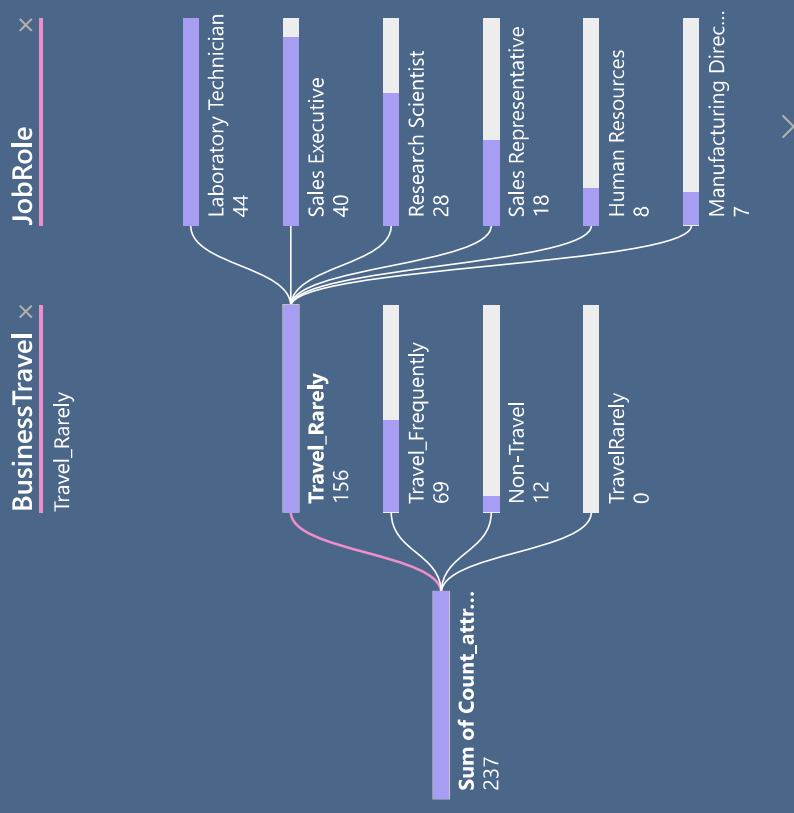
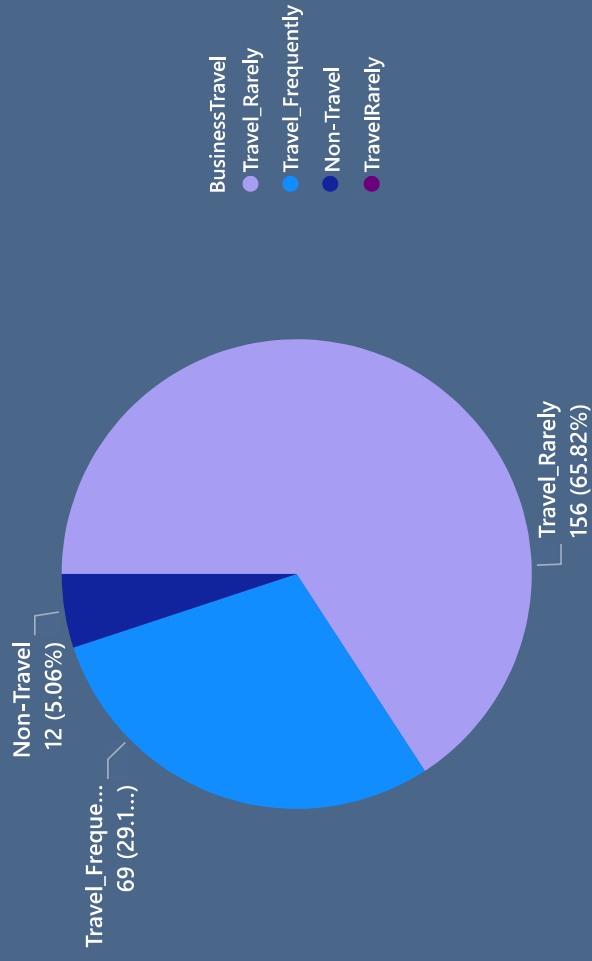


Sum of AttritionCount by JobRole



HR Analytics Attrition by Travel

Sum of Count_attrition by BusinessTravel



HR Analytics Attrition by Travel



top job roles by attrition rate



Showing results for Top 10 job role of HR analytics by attrition rate of those HR analytics

JobRole

