



Primary Producer	Producer Revenue
Producer1	40,000.00
Producer2	224,000.00
Producer3	426,720.00
Producer4	133,281.76
Producer5	766,936.94
Total	1,590,938.70

Primary Producer



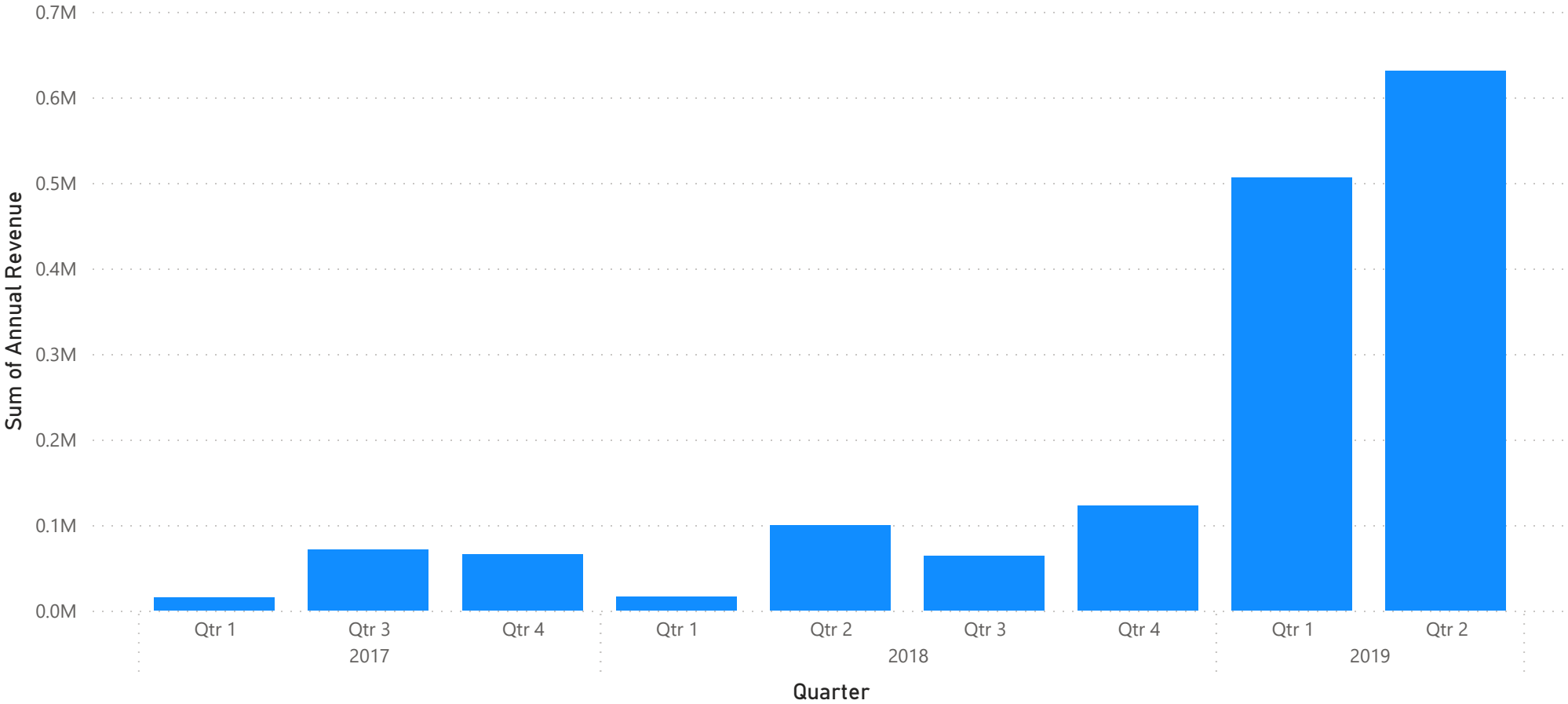
- ☐ Producer1
- ☐ Producer2
- ☐ Producer3
- ☐ Producer4
- ☐ Producer5



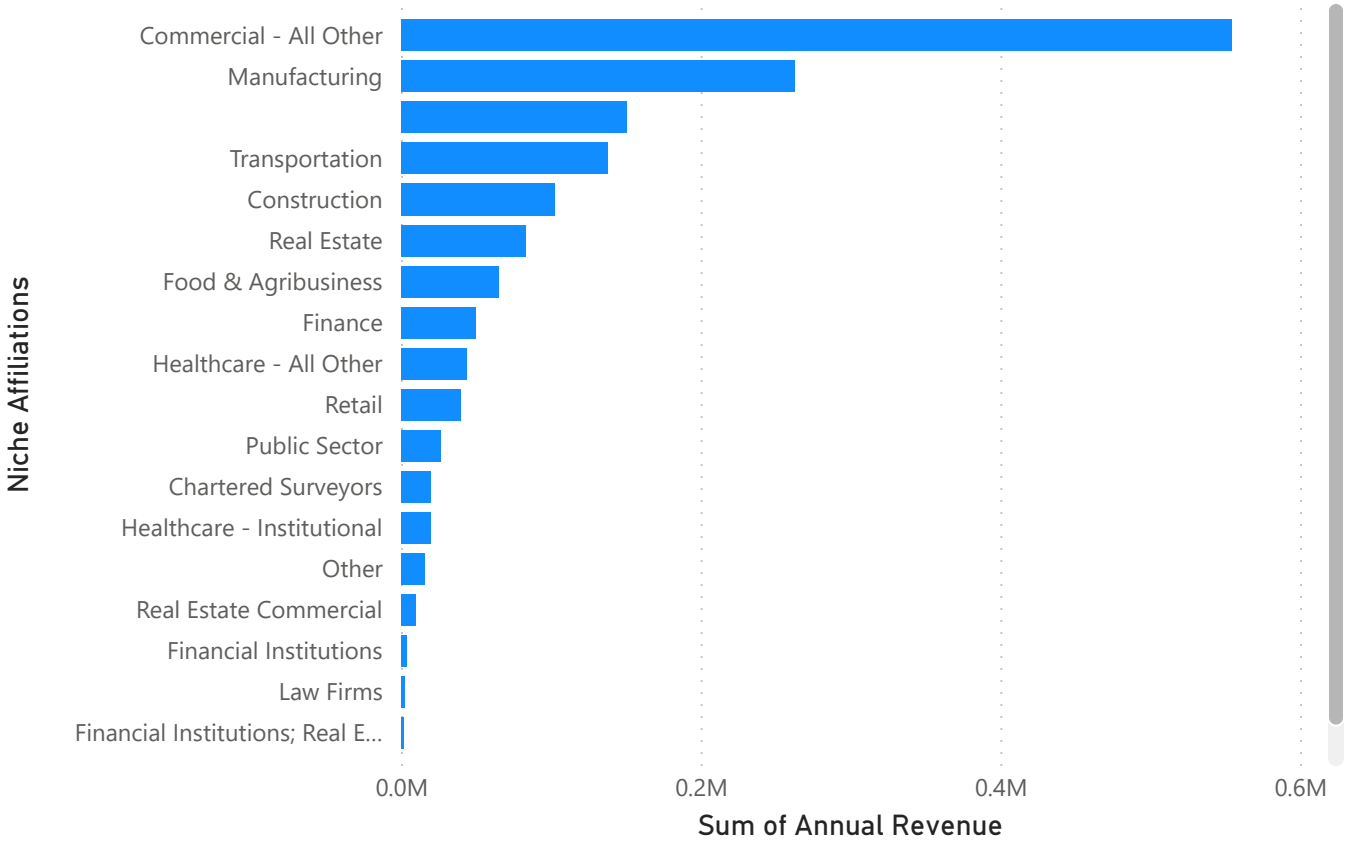
Account Name	Tier123
Adi Group Ltd	Tier1
ADI Shuttle Group, LLC	Tier1
Alltrust SIPP Limited as Trustees of the Alltrust SIPP - J Regan ISS0975	Tier3
Amada United Kingdom Limited	Tier2
Arh Group Ltd	Tier1
ARJO HUNTLEIGH INTERNATIONAL LIMITED UK	Tier1
ATP Industries Group Ltd	Tier1
B E Wedge Holdings Limited	Tier2
Barkley Plastics Ltd	Tier1
Brockhouse Group Ltd	Tier1
Brown & Co	Tier2
Career Development Institute	Tier2
CEME	Tier1
CoordSport Ltd	Tier2
Darlington Memorial Hospital	Tier1
DMN Logistics Ltd	Tier1
Elliott Nash Limited	Tier3
Ensko 1067 Limited, W J Holdings Limited, MCS Control Systems Limited, EMR (Brackley) Limited & Subsidiary Companies	Tier3
Eurocell Building Plastics Ltd	Tier1
Evolution Foods Ltd	Tier1
F Ball & Co Ltd	Tier1
Franklin Silencers Ltd	Tier2
Frederick Cooper (Birmingham) Ltd	Tier1
G T Access Ltd	Tier1
Gerrys Visa Services Ltd	Tier2
Global Invacom Ltd	Tier2
H.D. Ricketts Ltd	Tier1
H20PHS	Tier2
Harrison Randall Ltd	Tier2
Total	Tier1



Sum of Annual Revenue by Year and Quarter



Sum of Annual Revenue by Niche Affiliations



Niche Affiliations

- ☐ Chartered Surveyors
- ☐ Commercial - All Other
- ☐ Construction
- ☐ Finance
- ☐ Financial Institutions
- ☐ Financial Institutions; Real Estate
- ☐ Food & Agribusiness
- ☐ Healthcare - All Other
- ☐ Healthcare - Institutional
- ☐ Law Firms
- ☐ Manufacturing
- ☐ Other

Stage Name

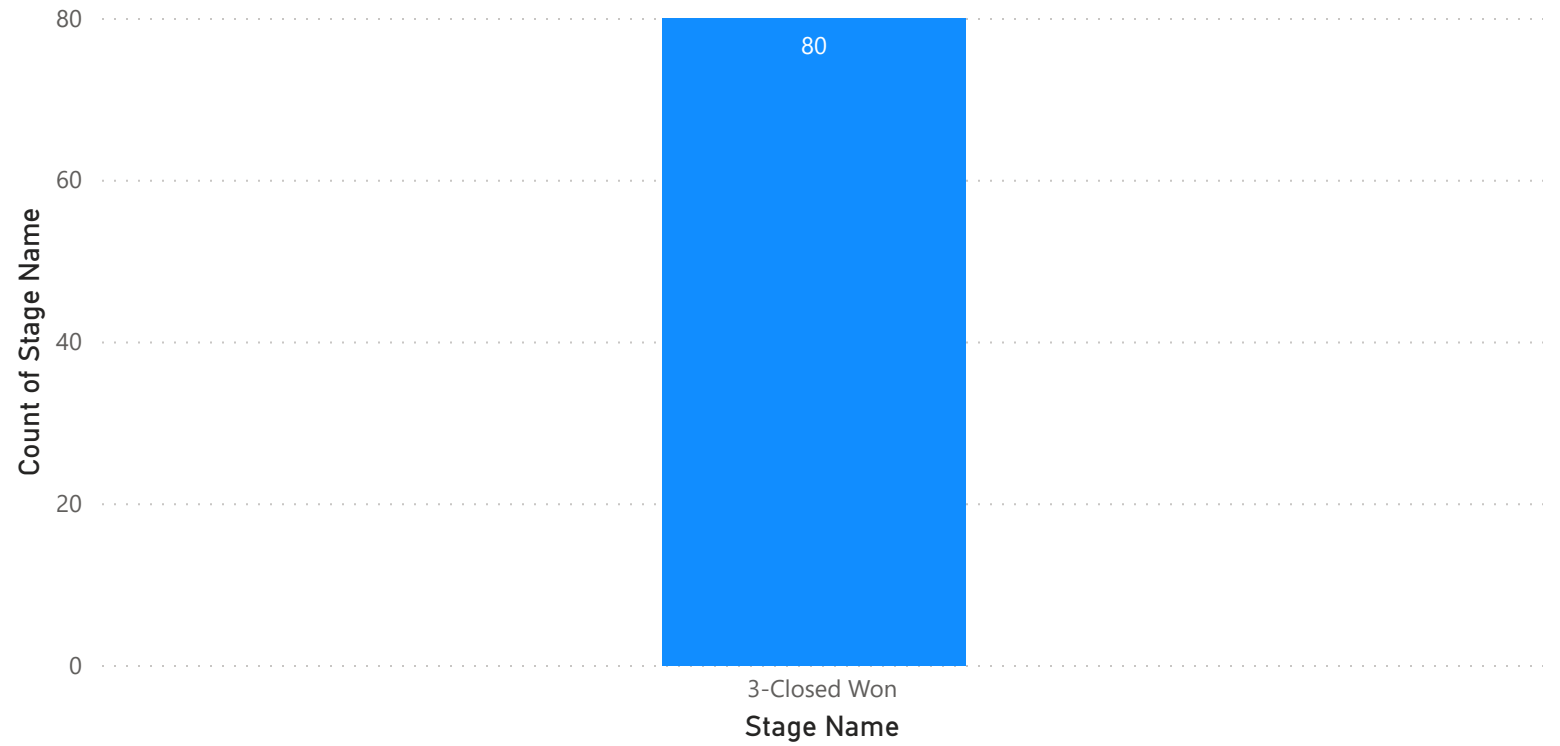


☐ 1-Met Client,Data Gather,Insurer Market

☐ 2-Client Presentation-Await Feedback

☒ 3-Closed Won

Count of Stage Name by Stage Name



Build visuals with your data

Select or drag fields from the **Data** pane onto the report canvas.

