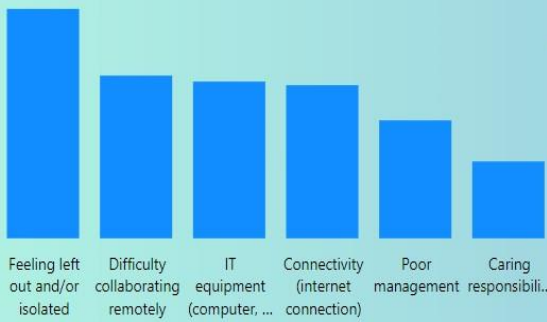


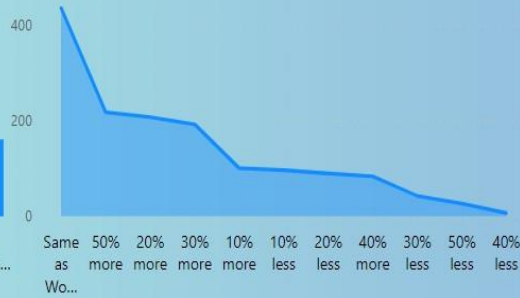


Remote Working Survey Dashboard

Remote Working Barrier



Productivity Compared to working in Workplace



Count of Response

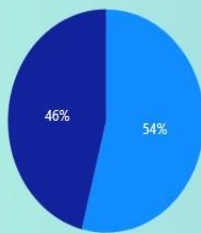
1505

Select Industry Type

All

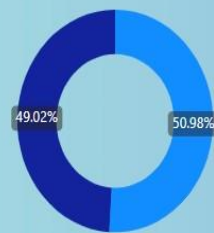
Personal and family time Remote vs Workplace

● Average of Personal and family time (R... ● Average of Personal an...



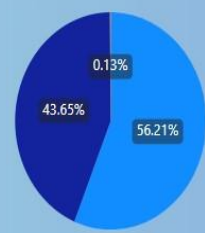
Working Hours in Remote vs Workplace

● Average of Working (Remote) ● Average of Working(Work place)



Employee Gender

Gender ● Male ● Female ● Rather not say



Airline Passengers Satisfaction

Departed Delay in Hours

31.85K

Arrival Delay in Hours

32.57K

Total Distance Covered in Miles

155M

Type of Travel

All

Class

All

Gender ● Female ● Male



Satisfaction Rate

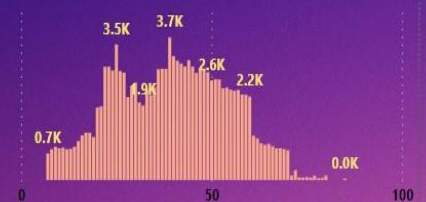


Satisfact... ● Neutral or Dissatisfied ● Satisfied

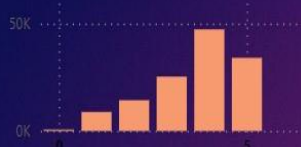
Customer Type



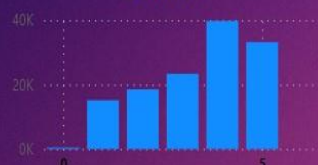
Count of Passengers by Age



Customer Rating on Flight Service



Customer Rating on Seat Comfort



Customer Rating on Food and Drinks



Customer Rating on Departure and Arrival Time Convenience

