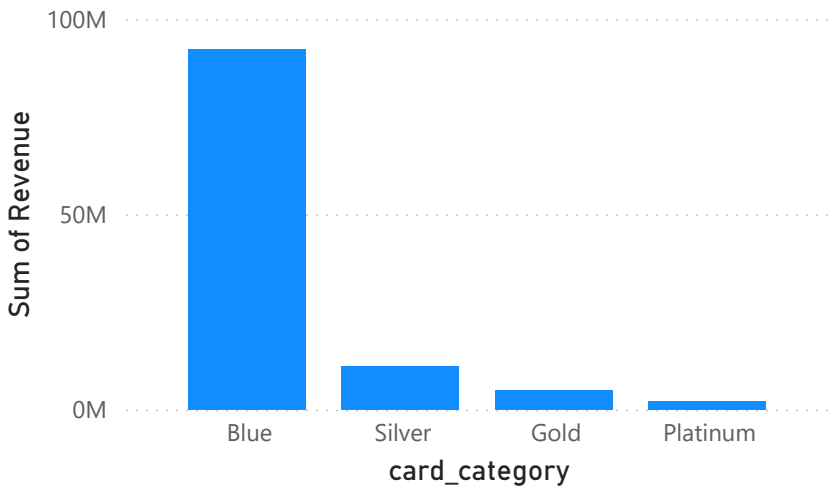



Sum of Revenue by card_category

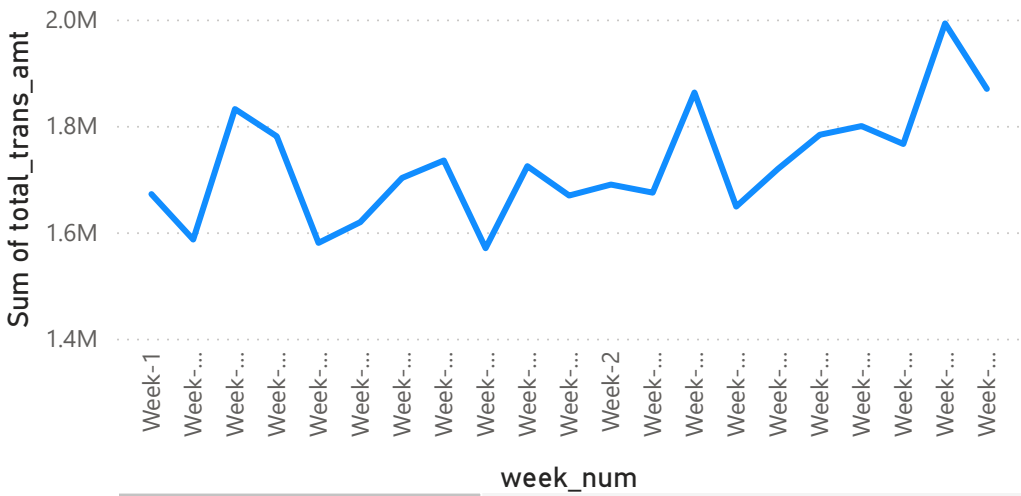


Cweek_num2	Previous_week_Reveneue	Current_week_Reveneue	wow_Revenue
52	2,140,878.20	1,866,268.86	-12.83%
51	2,053,098.22	2,140,878.20	4.28%
50	1,960,304.74	2,053,098.22	4.73%
49	2,017,553.20	1,960,304.74	-2.84%
48	2,094,240.66	2,017,553.20	-3.66%
47	2,157,830.48	2,094,240.66	-2.95%
46	2,189,853.18	2,157,830.48	-1.46%
Total	2,140,878.20	1,866,268.86	-12.83%

Sum of client_num by contact



Sum of total_trans_amt by week_num



delinquent_acc	%GT Count of delinquent_acc
1	6.07%
0	93.93%
Total	100.00%

%GT Count of activation_30_days and %GT Count...



Sum of activation_30_days and Count of client_...

