

# Cucumber Report

02-Feb-2023, 4:26:01 PM

**Start : Feb 02, 4:18:55.455 PM**

**End : Feb 02, 4:25:59.337 PM**

**Duration : 7 m 3.882 s**

*Features*

*Scenarios*

*Steps*

**PASSED - 3**

**FAILED - 3**

**SKIPPED - 0**

**PASSED - 4**

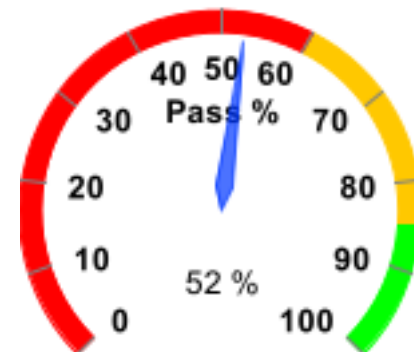
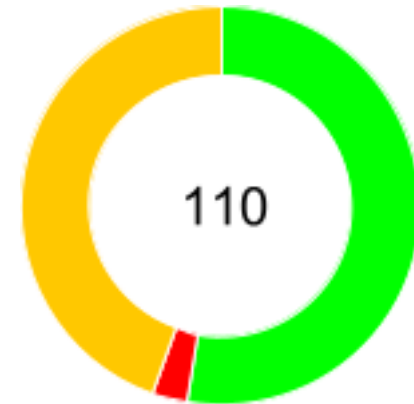
**FAILED - 3**

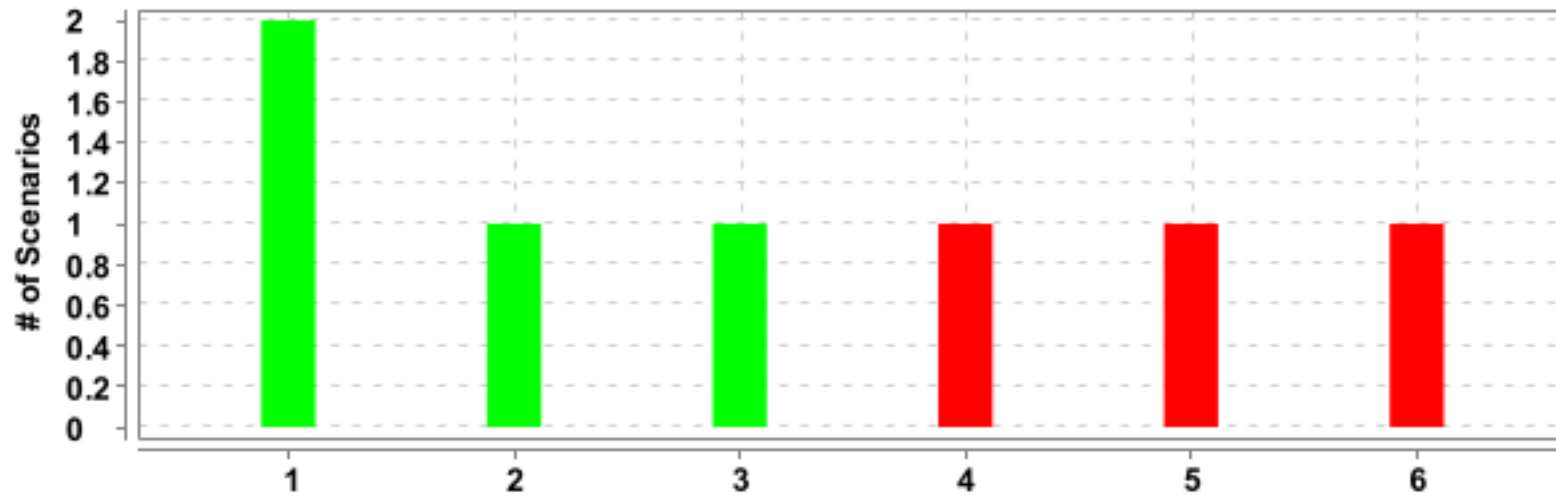
**SKIPPED - 0**

**PASSED - 58**

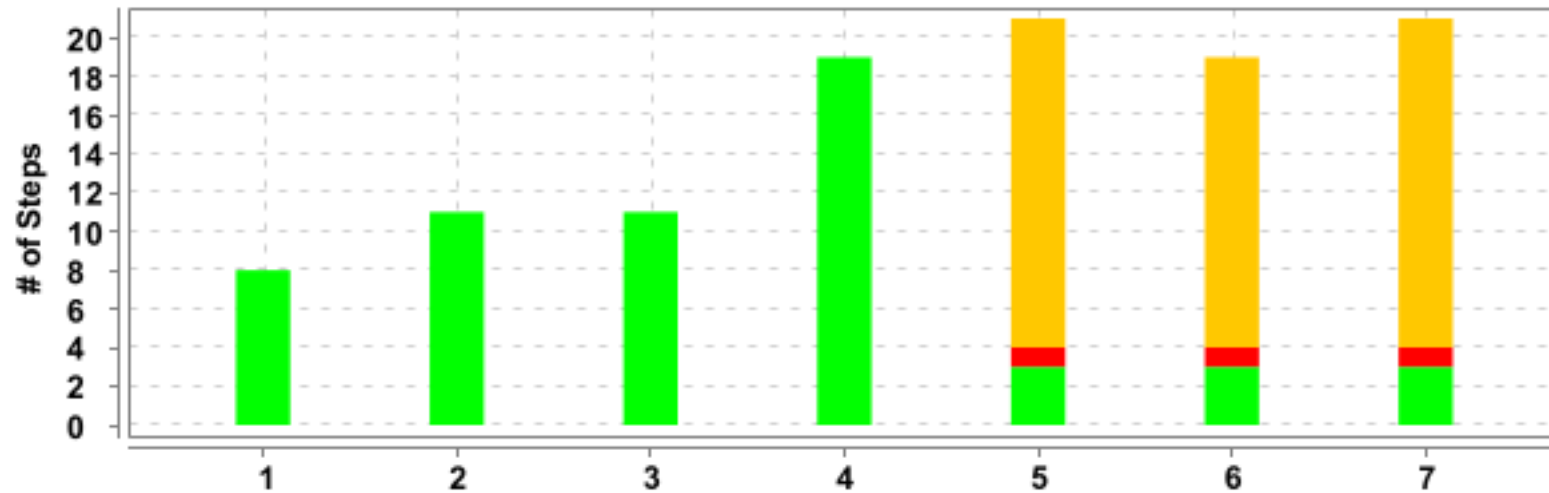
**FAILED - 3**

**SKIPPED - 49**




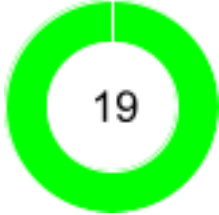


#	Feature Name	T	P	F	S	Duration
1	<u>This is Resources create feature</u>	2	2	0	0	2 m 5.015 s
2	<u>Trustadmin login</u>	1	1	0	0	1 m 6.020 s
3	<u>Test the Approver cancel flow</u>	1	1	0	0	1 m 40.665 s
4	<u>Image insert and approver approve</u>	1	0	1	0	31.952 s
5	<u>Approver give flag for review flow</u>	1	0	1	0	38.585 s
6	<u>Approver approve and creator publish and unpublish flow</u>	1	0	1	0	1 m 1.398 s

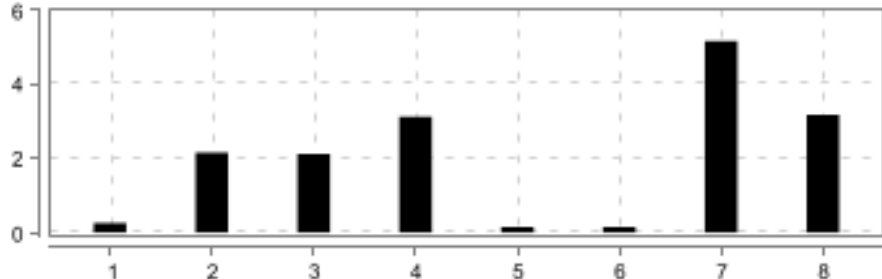



#	Feature Name	Scenario Name	T	P	F	S	Duration
1	<u>This is Resources create feature</u>	<u>This is Superadmin credentials in that create systemadmin user</u>	8	8	0	0	1 m 3.103 s
2	<u>This is Resources create feature</u>	<u>Systemadmin credentials deactivate and activate</u>	11	11	0	0	1 m 1.826 s
3	<u>Trustadmin login</u>	<u>Trustadmin Login</u>	11	11	0	0	1 m 6.020 s
4	<u>Test the Approver cancel flow</u>	<u>Creator create and approver approve and cancel</u>	19	19	0	0	1 m 40.665 s
5	<u>Image insert and approver approve</u>	<u>Test the Creator create resources insert image and approver approve, creator publish and unpublish</u>	21	3	1	17	31.952 s
6	<u>Approver give flag for review flow</u>	<u>Test the Creator create resources and Approver gives error message</u>	19	3	1	15	38.585 s
7	<u>Approver approve and creator publish and unpublish flow</u>	<u>Test the Creator create resources and Approver approve and then publish</u>	21	3	1	17	1 m 1.398 s

**(F)- This is Resources create feature**

<b>PASSED</b>	<b>DURATION - 2 m 5.015 s</b>	Scenarios		Steps	
/ 4:18:55.455 PM // 4:21:00.470 PM /		Total - 2		Total - 19	
		Pass - 2		Pass - 19	
		Fail - 0		Fail - 0	
		Skip - 0		Skip - 0	

**(S)- This is Superadmin credentials in that create systemadmin user**

<div>PASSED</div> <div>DURATION - 1 m 3.103 s</div>		<div></div>	<div>Steps</div> <div>Total - 8</div> <div>Pass - 8</div> <div>Fail - 0</div> <div>Skip - 0</div>	<div></div>
<div>/ 4:18:55.455 PM // 4:19:58.558 PM /</div>				
<div>This is Resources create feature</div>				

#	Step / Hook Details	Status	Duration
1	Then User enters valid "<emailaddress>" in Emailaddress field super admin	PASSED	0.254 s
2	Then user enter valid "<password>" in password field super admin	PASSED	2.156 s
3	And user clicks Login button in super admin	PASSED	2.123 s
4	When user clicks on Add System Admin button	PASSED	3.127 s
5	Then user enters system admin Username	PASSED	0.147 s
6	Then user enters system admin Emailaddress	PASSED	0.152 s
7	And user clicks Create System admin button	PASSED	5.165 s
8	And user logout super admin credentials	PASSED	3.174 s

**(S)- Systemadmin credentials deactivate and activate**

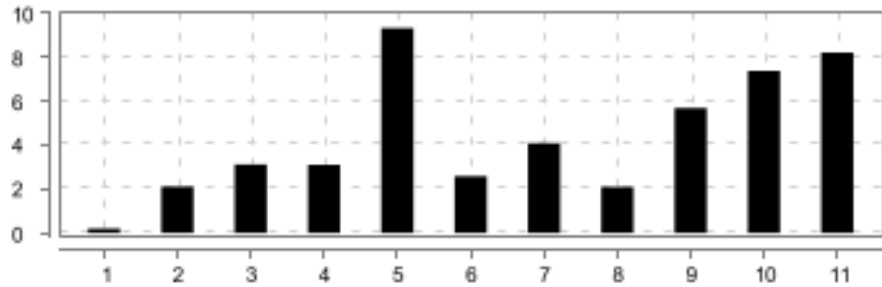
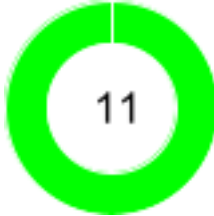
<b>PASSED</b>	<b>DURATION - 1 m 1.826 s</b>		Steps	
/ 4:19:58.644 PM // 4:21:00.470 PM /			Total - 11	
This is Resources create feature			Pass - 11	
@Super_Admin1			Fail - 0	
			Skip - 0	

#	Step / Hook Details	Status	Duration
1	When user enter the Email Address in text field	PASSED	0.190 s
2	And user enter the Password in text field	PASSED	2.118 s
3	Then user click the Login Button and it navigates to Trust management	PASSED	3.093 s
4	When user click the deactivate button and confirm pop up occurs	PASSED	2.138 s
5	When user click the yes button and success message pops up	PASSED	5.108 s
6	And user click the current resources list button and take screenshot	PASSED	7.955 s
7	And user click the Trust management button and navigates to trust management page	PASSED	5.175 s
8	And user click the activate button and confirm pop up occurs	PASSED	2.146 s
9	And user click Yes Button and success message pop up	PASSED	5.082 s
10	And user click the Current resources List button and Take screenshots	PASSED	9.430 s
11	And user logout trust admin credentials	PASSED	6.230 s

**(F)- Trustadmin login**


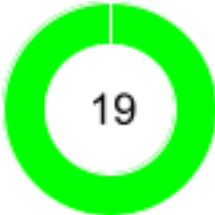
<b>PASSED</b>	<b>DURATION - 1 m 6.020 s</b>	<b>Scenarios</b> Total - 1 Pass - 1 Fail - 0 Skip - 0		<b>Steps</b> Total - 11 Pass - 11 Fail - 0 Skip - 0	
/ 4:21:00.517 PM // 4:22:06.537 PM /					

**(S)- Trustadmin Login**

<div>PASSED</div> <div>DURATION - 1 m 6.020 s</div>		<div>Steps</div> <div>Total - 11</div> <div>Pass - 11</div> <div>Fail - 0</div> <div>Skip - 0</div>	
<div>/ 4:21:00.517 PM // 4:22:06.537 PM /</div>			
<div>Trustadmin login</div>			
<div>@trust</div>			

#	Step / Hook Details	Status	Duration
1	When user enter the email address in user field	PASSED	0.190 s
2	And user enter the password in password field	PASSED	2.108 s
3	And user click the login Button and it navigates to current resource list page	PASSED	3.111 s
4	When user click the usermanagement button and naviagtes to user management page	PASSED	3.098 s
5	When user click add user button and add a new user popups	PASSED	9.323 s
6	And user enter the name and email address and click the creator button	PASSED	2.589 s
7	And user clicks the create user button and success message pops up	PASSED	4.081 s
8	And user click the Add user button and add a new User popups	PASSED	2.087 s
9	And user enter the Name and Email address and Click the approver button	PASSED	5.687 s
10	And user click the create User button and Success message pops up	PASSED	7.372 s
11	Then user click the logout button and naviagtes to login page	PASSED	8.211 s

**(F)- Test the Approver cancel flow**



<b>PASSED</b>	<i>DURATION - 1 m 40.665 s</i>	<b>Scenarios</b> Total - 1 <b>Pass - 1</b> Fail - 0 Skip - 0		<b>Steps</b> Total - 19 <b>Pass - 19</b> Fail - 0 Skip - 0					
/ 4:22:06.584 PM // 4:23:47.249 PM /									

**(S)- Creator create and approver approve and cancel**

<b>PASSED</b>	<b>DURATION - 1 m 40.665 s</b>		<b>Steps</b> Total - 19 Pass - 19 Fail - 0 Skip - 0	
/ 4:22:06.584 PM // 4:23:47.249 PM /				
Test the Approver cancel flow				
@cancel				

#	Step / Hook Details	Status	Duration
1	When user enter the cretor username "<CreatorUser>" and creatorpassword "<CreatorPassword>"	PASSED	0.274 s
2	And user click the Login button in creator user	PASSED	2.071 s
3	Then user navigate to resource page and user click the create new resource option	PASSED	4.187 s
4	And user should select the article in resource type form	PASSED	4.204 s
5	And user enter the resource titles and then user should select the topics	PASSED	10.376 s
6	And user should select ageGroups	PASSED	5.175 s
7	And user add the content links and click the save button	PASSED	9.669 s
8	And user enter tag and click the list of current tags	PASSED	14.636 s
9	And user should select the approver list and click the submit for approval button	PASSED	5.211 s
10	And user take screenshot and click the profile option	PASSED	7.334 s
11	And user click the logout option in creator	PASSED	6.123 s
12	When user Enter the Email Address in User text box	PASSED	0.130 s
13	And user Enter the Password in password text box	PASSED	0.090 s
14	Then user Click the Login Button and It Navigates to current resource list page	PASSED	5.103 s
15	And user click the my notification button in dashboard and navigates to my notifiacion	PASSED	0.112 s
16	And user click the recently added notification button	PASSED	5.085 s
17	And user click the approve button and success message pops up	PASSED	7.452 s
18	And user click the approved notification button and navigates to cancel approve page	PASSED	0.095 s
19	And user click the cancel approve button and select okay button	PASSED	6.781 s

**(F)- Image insert and approver approve**

<b>FAILED</b>	<i>DURATION - 31.952 s</i>	Scenarios		Steps	
/ 4:23:47.297 PM // 4:24:19.249 PM /		Total - 1	1	Total - 21	21
		Pass - 0		Pass - 3	
		Fail - 1		Fail - 1	
		Skip - 0		Skip - 17	


**(S)- Test the Creator create resources insert image and approver approve, creator publish and unpublish**

FAILED

DURATION - 31.952 s

/ 4:23:47.297 PM // 4:24:19.249 PM /

Image insert and approver approve



Step Number	Count
1	0.5
2	2
3	5
4	5
5	0
6	0
7	0
8	0
9	0
10	0
11	0
12	0
13	0
14	0
15	0


Steps

Total - 21

Pass - 3

Fail - 1

Skip - 17




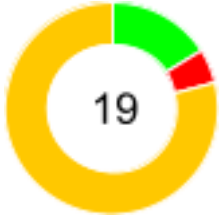
Result	Count
Pass	3
Fail	1
Skip	17

#	Step / Hook Details	Status	Duration
1	When user enter the CUser "<CreatorUser>" and CPassword "<CreatorPassword>"	PASSED	0.281 s
2	And user login creator credentials	PASSED	2.084 s
3	Then user should be on resource page and click the create new resource option	PASSED	5.155 s
4	And user select the video in Resources Type  org.openqa.selenium.NoSuchElementException: no such element: Unable to locate element: {"method":"xpath","selector":"//div[@id='react-select-2-placeholder']/parent::div/parent::div"} (Session info: chrome=109.0.5414.120) For documentation on this error, please visit: <a href="https://www.seleniumhq.org/exceptions/no_such_element.html">https://www.seleniumhq.org/exceptions/no_such_element.html</a> Build info: version: '3.141.59', revision: 'e82be7d358', time: '2018-11-14T08:17:03' System info: host: 'POOVARASAN-LAPT', ip: '192.168.0.233', os.name: 'Windows 10', os.arch: 'amd64', os.version: '10.0', java.version: '11.0.9' Driver info: org.openqa.selenium.chrome.ChromeDriver Capabilities {acceptInsecureCerts: false, browserName: chrome, browserVersion: 109.0.5414.120, chrome: {chromedriverVersion: 109.0.5414.74 (e7c5703604da..., userDataDir: C:\Users\MEDIWA~1\AppData\Local..., goog:chromeOptions: {debuggerAddress: localhost:55751}, javascriptEnabled: true, networkConnectionEnabled: false, pageLoadStrategy: normal, platform: WINDOWS, platformName: WINDOWS, proxy: Proxy(), setWindowRect: true, strictFileInteractability: false, timeouts: {implicit: 0, pageLoad: 300000, script: 30000}, unhandledPromptBehavior: dismiss and notify, webauthn:extension:credBlob: true, webauthn:extension:largeBlob: true, webauthn:virtualAuthenticators: true} Session ID: d143a0f775867374d703ec85affd5af3 *** Element info: {Using=xpath, value=//div[@id='react-select-2-placeholder']/parent::div/parent::div} at java.base/jdk.internal.reflect.NativeConstructorAccessorImpl.newInstance0(Native Method) at java.base/jdk.internal.reflect.NativeConstructorAccessorImpl.newInstance(NativeConstructorAccessorImpl.java:62) at java.base/jdk.internal.reflect.DelegatingConstructorAccessorImpl.newInstance(DelegatingConstructorAccessorImpl.java:45) at java.base/java.lang.reflect.Constructor.newInstance(Constructor.java:490)	FAILED	5.060 s

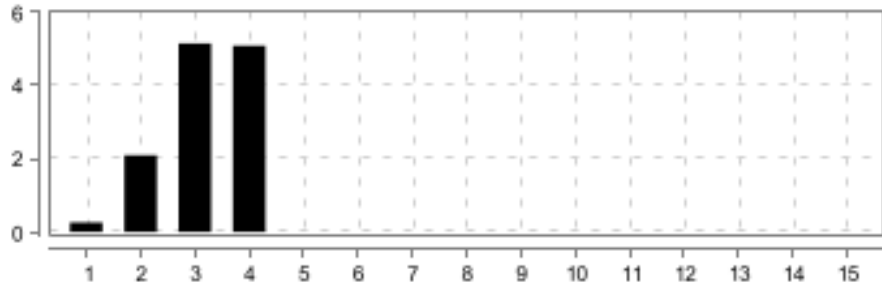
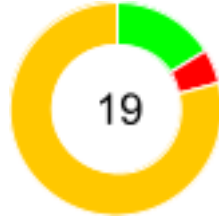


#	Step / Hook Details	Status	Duration
	at org.openqa.selenium.remote.http.W3CHttpResponseCodec.createException(W3CHttpResponseCodec.java:187) at org.openqa.selenium.remote.http.W3CHttpResponseCodec.decode(W3CHttpResponseCodec.java:122) at org.openqa.selenium.remote.http.W3CHttpResponseCodec.decode(W3CHttpResponseCodec.java:49) at org.openqa.selenium.remote.HttpCommandExecutor.execute(HttpCommandExecutor.java:158) at org.openqa.selenium.remote.service.DriverCommandExecutor.execute(DriverCommandExecutor.java:83) at org.openqa.selenium.remote.RemoteWebDriver.execute(RemoteWebDriver.java:552) at org.openqa.selenium.remote.RemoteWebDriver.findElement(RemoteWebDriver.java:323) at org.openqa.selenium.remote.RemoteWebDriver.findElementByXPath(RemoteWebDriver.java:428) at org.openqa.selenium.By\$ByXPath.findElement(By.java:353) at org.openqa.selenium.remote.RemoteWebDriver.findElement(RemoteWebDriver.java:315) at org.openqa.selenium.support.pagefactory.DefaultElementLocator.findElement(DefaultElementLocator.java:69) at org.openqa.selenium.support.pagefactory.internal.LocatingElementHandler.invoke(LocatingElementHandler.java:38) at com.sun.proxy.\$Proxy21.click(Unknown Source) at Amity.sample@0.0.1-SNAPSHOT/com.Lib_Globals.Base_Class.btnClick(Base_Class.java:69) at Amity.sample@0.0.1-SNAPSHOT/com.Step_Definition.Resource_Page_Step. user_select_the_video_in_Resources_Type(Resource_Page_Step.java:444) at ?.user select the video in Resources Type(file:///C:/Users/Mediwave%20Digital/eclipse-workspace/Amity_sample/src/test/resources/ Feature_File/Imageinsert_approve.feature:7) * Not displayable characters are replaced by '?'.		
5	And user should enter the resource title and user should select the Topic	SKIPPED	0.001 s
6	And user select ageGroup	SKIPPED	0.000 s
7	And user enter video caption in image "<CaptionImage>" and user click the video source button	SKIPPED	0.000 s
8	And user insert the image page in video content option	SKIPPED	0.000 s
9	And user enter the tags	SKIPPED	0.000 s
10	And user should select the approvers and also click the submit for approval button	SKIPPED	0.000 s
11	And user click the profile option and then user click the logout button in creator	SKIPPED	0.004 s
12	And user should enter the "<ApproverUser>" and "<ApproverPass>" and user click the Login button in approver credentials	SKIPPED	0.000 s
13	And user should click the Mynotification option and user click the newly added resources	SKIPPED	0.000 s
14	And users click the approve button	SKIPPED	0.000 s
15	And users click the profile and users click logout button approver credential	SKIPPED	0.000 s
16	And user should enters the "<CreatorUser>" and "<CreatorPassword>" and login the creator page	SKIPPED	0.000 s
17	And user click the my Notification by creator and user click the newly added resource	SKIPPED	0.000 s
18	And user click the publish button and user logout the creator credentials	SKIPPED	0.000 s
19	And user enters the "<TrustUser>" and "<TrustPassword>" in trust admin and user click login button	SKIPPED	0.000 s
20	And user should click the Mynotification option and user search the already create contentor name and click the newest one	SKIPPED	0.003 s
21	And user should take screenshot for present creator	SKIPPED	0.001 s

**(F)- Approver give flag for review flow**

<b>FAILED</b>	<b>DURATION - 38.585 s</b>	Scenarios		Steps	
/ 4:24:19.314 PM // 4:24:57.899 PM /		Total - 1	1	Total - 19	19
		Pass - 0		Pass - 3	
		Fail - 1		Fail - 1	
		Skip - 0		Skip - 15	


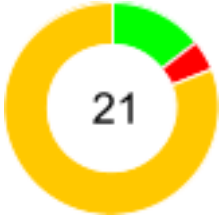
**(S)- Test the Creator create resources and Approver gives error message**

<div>FAILED</div> <div>DURATION - 38.585 s</div>		<div></div>	Steps	<div></div>
/ 4:24:19.314 PM // 4:24:57.899 PM /			Total - 19	
Approver give flag for review flow			Pass - 3	
			Fail - 1	
			Skip - 15	

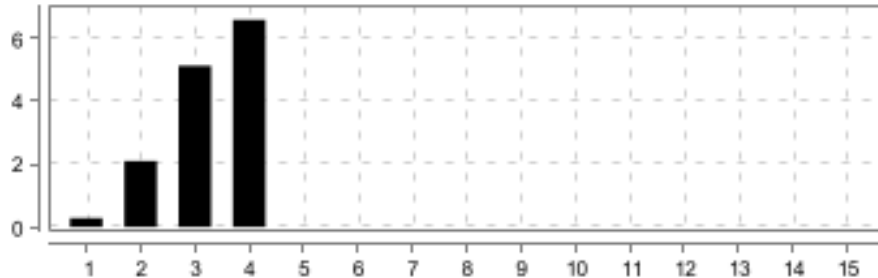
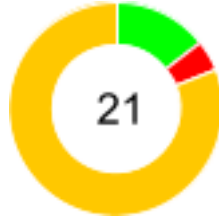
#	Step / Hook Details	Status	Duration
1	When user enter the "<CreatorUser>" and "<CreatorPassword>"	PASSED	0.260 s
2	And user click the Login button in creator credentials	PASSED	2.096 s
3	Then user should navigate to resource page and user click the create new resource option	PASSED	5.144 s
4	And user should select the article in resource type <pre> org.openqa.selenium.NoSuchElementException: no such element: Unable to locate element: {"method":"xpath","selector":"//div[@id='react-select-2-placeholder']/parent::div/parent::div"} (Session info: chrome=109.0.5414.120) For documentation on this error, please visit: https://www.seleniumhq.org/exceptions/no_such_element.html Build info: version: '3.141.59', revision: 'e82be7d358', time: '2018-11-14T08:17:03' System info: host: 'POOVARASAN-LAPT', ip: '192.168.0.233', os.name: 'Windows 10', os.arch: 'amd64', os.version: '10.0', java.version: '11.0.9' Driver info: org.openqa.selenium.chrome.ChromeDriver Capabilities {acceptInsecureCerts: false, browserName: chrome, browserVersion: 109.0.5414.120, chrome: {chromedriverVersion: 109.0.5414.74 (e7c5703604da..., userDataDir: C:\Users\MEDIWA~1\AppData\L..., goog:chromeOptions: {debuggerAddress: localhost:55789}, javascriptEnabled: true, networkConnectionEnabled: false, pageLoadStrategy: normal, platform: WINDOWS, platformName: WINDOWS, proxy: Proxy(), setWindowRect: true, strictFileInteractability: false, timeouts: {implicit: 0, pageLoad: 300000, script: 30000}, unhandledPromptBehavior: dismiss and notify, webauthn:extension:credBlob: true, webauthn:extension:largeBlob: true, webauthn:virtualAuthenticators: true} Session ID: 7213d254aa8cded39e87d613f03b9028 *** Element info: {Using=xpath, value=//div[@id='react-select-2-placeholder']/parent::div/parent::div}           at java.base/jdk.internal.reflect.NativeConstructorAccessorImpl.newInstance0(Native Method)           at java.base/jdk.internal.reflect.NativeConstructorAccessorImpl.newInstance(NativeConstructorAccessorImpl.java:62)           at java.base/jdk.internal.reflect.DelegatingConstructorAccessorImpl.newInstance(DelegatingConstructorAccessorImpl.java:45)           at java.base/java.lang.reflect.Constructor.newInstance(Constructor.java:490)           </pre>	FAILED	5.085 s

#	Step / Hook Details	Status	Duration
	<pre> at org.openqa.selenium.remote.http.W3CHttpResponseCodec.createException(W3CHttpResponseCodec.java:187) at org.openqa.selenium.remote.http.W3CHttpResponseCodec.decode(W3CHttpResponseCodec.java:122) at org.openqa.selenium.remote.http.W3CHttpResponseCodec.decode(W3CHttpResponseCodec.java:49) at org.openqa.selenium.remote.HttpCommandExecutor.execute(HttpCommandExecutor.java:158) at org.openqa.selenium.remote.service.DriverCommandExecutor.execute(DriverCommandExecutor.java:83) at org.openqa.selenium.remote.RemoteWebDriver.execute(RemoteWebDriver.java:552) at org.openqa.selenium.remote.RemoteWebDriver.findElement(RemoteWebDriver.java:323) at org.openqa.selenium.remote.RemoteWebDriver.findElementByXPath(RemoteWebDriver.java:428) at org.openqa.selenium.By\$ByXPath.findElement(By.java:353) at org.openqa.selenium.remote.RemoteWebDriver.findElement(RemoteWebDriver.java:315) at org.openqa.selenium.support.pagefactory.DefaultElementLocator.findElement(DefaultElementLocator.java:69) at org.openqa.selenium.support.pagefactory.internal.LocatingElementHandler.invoke(LocatingElementHandler.java:38) at com.sun.proxy.\$Proxy21.click(Unknown Source) at Amity.sample@0.0.1-SNAPSHOT/com.Lib_Globals.Base_Class.btnClick(Base_Class.java:69) at Amity.sample@0.0.1-SNAPSHOT/com.Step_Definition.Resource_Page_Step. user_should_select_the_article_in_resource_type(Resource_Page_Step.java:49)   at ?.user should select the article in resource type(file:///C:/Users/Mediwave%20Digital/eclipse-workspace/Amity_sample/src/test/resources/ Feature_File/Not_Approve.feature:7) * Not displayable characters are replaced by '?'. </pre>		
5	And user enter the resource title and then user should select the topic	SKIPPED	0.000 s
6	And user should select the ageGroup	SKIPPED	0.000 s
7	And user add the content link and then click the save button	SKIPPED	0.000 s
8	And user enter tags and then click the list of current tags	SKIPPED	0.000 s
9	And user should select the approvers list and then click the submit for approval button	SKIPPED	0.000 s
10	And user take screenshot and then click the profile option	SKIPPED	0.000 s
11	And user click the logout option in creator credentials	SKIPPED	0.000 s
12	And user should enters the ApprovaerEmail "<ApproverUser>" and ApproverPassword"<ApproverPass>"	SKIPPED	0.004 s
13	And user click the Login button and then click the my Notification option	SKIPPED	0.000 s
14	And user click the newly added resources name	SKIPPED	0.000 s
15	And user click the flag for review button and then enter notes after click the submit button	SKIPPED	0.000 s
16	And user should take screenshot and then click the profile option	SKIPPED	0.000 s
17	And user click the logout option in approver credentials	SKIPPED	0.000 s
18	When user enter the "<CreatorUser>" and "<CreatorPassword>" and then user click the Login button	SKIPPED	0.000 s
19	And user click the my notification button in creator login and then user take screenshot	SKIPPED	0.000 s

**(F)- Approver approve and creator publish and unpublish flow**

<b>FAILED</b>	<b>DURATION - 1 m 1.398 s</b>	Scenarios		Steps	
/ 4:24:57.939 PM // 4:25:59.337 PM /		Total - 1	1	Total - 21	21
		Pass - 0		Pass - 3	
		Fail - 1		Fail - 1	
		Skip - 0		Skip - 17	

**(S)- Test the Creator create resources and Approver approve and then publish**

<div>FAILED</div> <div>DURATION - 1 m 1.398 s</div>		<div></div>	<div>Steps</div> <div>Total - 21</div> <div>Pass - 3</div> <div>Fail - 1</div> <div>Skip - 17</div>		<div></div>
<div>/ 4:24:57.939 PM // 4:25:59.337 PM /</div>					
<div>Approver approve and creator publish and unpublish flow</div>					

#	Step / Hook Details	Status	Duration
1	When user enter CCusername "<CreatorUser>" and CCpassword "<CreatorPassword>"	PASSED	0.279 s
2	And Click login for Content creator credentials	PASSED	2.099 s
3	Then user navigate resource page and click the create new resource option	PASSED	5.132 s
4	And user should select the video in Resources Type  org.openqa.selenium.ElementClickInterceptedException: element click intercepted: Element is not clickable at point (501, 931) (Session info: chrome=109.0.5414.120) Build info: version: '3.141.59', revision: 'e82be7d358', time: '2018-11-14T08:17:03' System info: host: 'POOVARASAN-LAPT', ip: '192.168.0.233', os.name: 'Windows 10', os.arch: 'amd64', os.version: '10.0', java.version: '11.0.9' Driver info: org.openqa.selenium.chrome.ChromeDriver Capabilities {acceptInsecureCerts: false, browserName: chrome, browserVersion: 109.0.5414.120, chrome: {chromedriverVersion: 109.0.5414.74 (e7c5703604da..., userDataDir: C:\Users\MEDIWA~1\AppData\Local\..., goog:chromeOptions: {debuggerAddress: localhost:55830}, javascriptEnabled: true, networkConnectionEnabled: false, pageLoadStrategy: normal, platform: WINDOWS, platformName: WINDOWS, proxy: Proxy(), setWindowRect: true, strictFileInteractability: false, timeouts: {implicit: 0, pageLoad: 300000, script: 30000}, unhandledPromptBehavior: dismiss and notify, webauthn:extension:credBlob: true, webauthn:extension:largeBlob: true, webauthn:virtualAuthenticators: true} Session ID: 2b16eca71232a025cfb3a01c5eae19c5 at java.base/jdk.internal.reflect.NativeConstructorAccessorImpl.newInstance0(Native Method) at java.base/jdk.internal.reflect.NativeConstructorAccessorImpl.newInstance(NativeConstructorAccessorImpl.java:62) at java.base/jdk.internal.reflect.DelegatingConstructorAccessorImpl.newInstance(DelegatingConstructorAccessorImpl.java:45) at java.base/java.lang.reflect.Constructor.newInstance(Constructor.java:490) at org.openqa.selenium.remote.http.W3CHttpResponseCodec.createException(W3CHttpResponseCodec.java:187) at org.openqa.selenium.remote.http.W3CHttpResponseCodec.decode(W3CHttpResponseCodec.java:122)	FAILED	6.599 s

#	Step / Hook Details	Status	Duration
	<pre> at org.openqa.selenium.remote.http.W3CHttpResponseCodec.decode(W3CHttpResponseCodec.java:49) at org.openqa.selenium.remote.HttpCommandExecutor.execute(HttpCommandExecutor.java:158) at org.openqa.selenium.remote.service.DriverCommandExecutor.execute(DriverCommandExecutor.java:83) at org.openqa.selenium.remote.RemoteWebDriver.execute(RemoteWebDriver.java:552) at org.openqa.selenium.remote.RemoteWebElement.execute(RemoteWebElement.java:285) at org.openqa.selenium.remote.RemoteWebElement.click(RemoteWebElement.java:84) at jdk.internal.reflect.GeneratedMethodAccessor46.invoke(Unknown Source) at java.base/jdk.internal.reflect.DelegatingMethodAccessorImpl.invoke(DelegatingMethodAccessorImpl.java:43) at java.base/java.lang.reflect.Method.invoke(Method.java:566) at org.openqa.selenium.support.pagefactory.internal.LocatingElementHandler.invoke(LocatingElementHandler.java:51) at com.sun.proxy.\$Proxy21.click(Unknown Source) at Amity.sample@0.0.1-SNAPSHOT/com.Lib_Globals.Base_Class.btnClick(Base_Class.java:69) at Amity.sample@0.0.1-SNAPSHOT/com.Step_Definition.Resource_Page_Step. user_should_select_the_video_in_Resources_Type(Resource_Page_Step.java:225)   at ?.user should select the video in Resources Type(file:///C:/Users/Mediwave%20Digital/eclipse-workspace/Amity_sample/src/test/ resources/Feature_File/Publish_unpublish.feature:7) * Not displayable characters are replaced by '?'. </pre>		
5	And user should enter the resource title and then user should select the topic	SKIPPED	0.000 s
6	And user select the ageGroup	SKIPPED	0.000 s
7	And user enter the video caption "<caption>" and then user click the video source	SKIPPED	0.003 s
8	And user add the video content link in creator page and then click the save button	SKIPPED	0.000 s
9	And user enter tags and then click the list of current tags in that click add tag button	SKIPPED	0.000 s
10	And user select the approvers list and then click the submit for approval button	SKIPPED	0.000 s
11	And user take screenshot and then click profile option	SKIPPED	0.000 s
12	And user click the logout option in creator credentials	SKIPPED	0.000 s
13	And user should enter the ApproverEmailAddress "<ApproverUser>" and ApproverPassword"<ApproverPass>" in approvers credentials	SKIPPED	0.000 s
14	And user click the Login button in approver credentials and user click the Mynotification	SKIPPED	0.000 s
15	And user click the newly added resources and then click the approve button	SKIPPED	0.000 s
16	And users click the profile and users click logout button in approver credential	SKIPPED	0.000 s
17	And user should enters the creator credential "<CreatorUser>" and "<CreatorPassword>" and login the creator page	SKIPPED	0.000 s
18	And user click the my Notification by creater in that user click the newly added resource	SKIPPED	0.000 s
19	And user click the publish button in creator credentials	SKIPPED	0.000 s
20	And user cick newest one and also click unpublish	SKIPPED	0.000 s
21	And user logout the creator credentials	SKIPPED	0.000 s