

Cucumber Report

15 Sep 2023, 17:31:31

Start : Sep 15, 5:28:23.918 pm

End : Sep 15, 5:31:29.392 pm

Duration : 3 m 5.474 s

Features

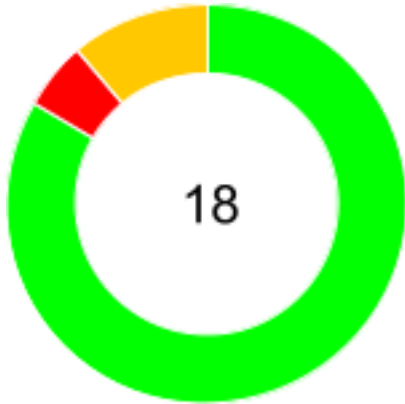
Scenarios

Steps

PASSED - 0
FAILED - 1
SKIPPED - 0

PASSED - 0
FAILED - 1
SKIPPED - 0

PASSED - 15
FAILED - 1
SKIPPED - 2




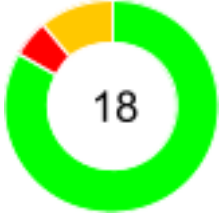


#	Feature Name	T	P	F	S	Duration
1	<u>medication tracker</u>	1	0	1	0	3 m 5.474 s

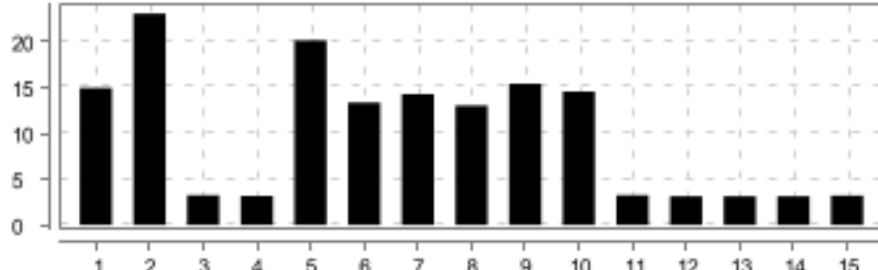
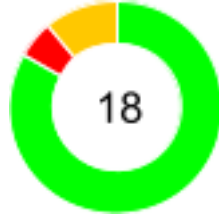


#	Feature Name	Scenario Name	T	P	F	S	Duration
1	<u>medication tracker</u>	<u>medication tracker record</u>	18	15	1	2	3 m 5.471 s

(F)- medication tracker

FAILED	DURATION - 3 m 5.474 s	Scenarios		Steps	
/ 5:28:23.918 pm // 5:31:29.392 pm /		Total - 1	1	Total - 18	18
		Pass - 0		Pass - 15	
		Fail - 1		Fail - 1	
		Skip - 0		Skip - 2	

(S)- medication tracker record

<div>FAILED</div> <div>DURATION - 3 m 5.471 s</div>		<div></div>	Steps	<div></div>
<div>/ 5:28:23.921 pm // 5:31:29.392 pm /</div>			Total - 18	
<div>medication tracker</div>			Pass - 15	
<div>@medication</div>			Fail - 1	
			Skip - 2	

#	Step / Hook Details	Status	Duration
1	Given User launch URL for medication	PASSED	14.960 s
2	When User click login button for medication	PASSED	23.071 s
3	Then User enters valid "<email address>" in Emailaddres field for medication	PASSED	3.261 s
4	Then User enters "<password>" in Passowrd for medication	PASSED	3.163 s
5	Then Click on Submit button for medication	PASSED	20.134 s
6	Then clicking over Bento menu for medication	PASSED	13.343 s
7	Then clicking over Tracker module for medication	PASSED	14.282 s
8	Then clicking over Tracker category for medication	PASSED	13.041 s
9	Then clicking over record medication	PASSED	15.427 s
10	Then clicking over add new medication	PASSED	14.580 s
11	Then clicking over medication calendar	PASSED	3.238 s
12	Then selecting calendartitle for medication	PASSED	3.126 s
13	Then selecting calendaryearoption for medication	PASSED	3.145 s
14	Then selecting calendartitleyear for medication	PASSED	3.143 s
15	Then selecting calendartitlemonth for medication	PASSED	3.207 s

#	Step / Hook Details	Status	Duration
16	<p>Then selecting selectdatess and add medication entries</p> <pre> org.openqa.selenium.NoSuchElementException: no such element: Unable to locate element: {"method":"xpath","selector":"//button[contains(text(),'RECORD MEDICATION')]} (Session info: chrome=116.0.5845.189) For documentation on this error, please visit: https://www.seleniumhq.org/exceptions/no_such_element.html Build info: version: '3.141.59', revision: 'e82be7d358', time: '2018-11-14T08:17:03' System info: host: 'DHANRAJ-LAPTOP', ip: '192.168.0.131', os.name: 'Windows 10', os.arch: 'amd64', os.version: '10.0', java.version: '14.0.2' Driver info: org.openqa.selenium.chrome.ChromeDriver Capabilities {acceptInsecureCerts: false, browserName: chrome, browserVersion: 116.0.5845.189, chrome: {chromedriverVersion: 115.0.5790.170 (cc0d30c2ca5..., userDataDir: C:\Users\mindwave\AppData\L...}, goog:chromeOptions: {debuggerAddress: localhost:59971}, javascriptEnabled: true, networkConnectionEnabled: false, pageLoadStrategy: normal, platform: WINDOWS, platformName: WINDOWS, proxy: Proxy(), setWindowRect: true, strictFileInteractability: false, timeouts: {implicit: 0, pageLoad: 300000, script: 30000}, unhandledPromptBehavior: dismiss and notify, webauthn:extension:credBlob: true, webauthn:extension:largeBlob: true, webauthn:extension:minPinLength: true, webauthn:extension:prf: true, webauthn:virtualAuthenticators: true} Session ID: 1a6cb082332cbb898002efedf73723f2 *** Element info: {Using=xpath, value=//button[contains(text(),'RECORD MEDICATION')]} at java.base/jdk.internal.reflect.NativeConstructorAccessorImpl.newInstance0(Native Method) at java.base/jdk.internal.reflect.NativeConstructorAccessorImpl.newInstance(NativeConstructorAccessorImpl.java:62) at java.base/jdk.internal.reflect.DelegatingConstructorAccessorImpl.newInstance(DelegatingConstructorAccessorImpl.java:45) at java.base/java.lang.reflect.Constructor.newInstanceWithCaller(Constructor.java:500) at java.base/java.lang.reflect.Constructor.newInstance(Constructor.java:481) at org.openqa.selenium.remote.http.W3CHttpResponseCodec.createException(W3CHttpResponseCodec.java:187) at org.openqa.selenium.remote.http.W3CHttpResponseCodec.decode(W3CHttpResponseCodec.java:122) at org.openqa.selenium.remote.http.W3CHttpResponseCodec.decode(W3CHttpResponseCodec.java:49) at org.openqa.selenium.remote.HttpCommandExecutor.execute(HttpCommandExecutor.java:158) at org.openqa.selenium.remote.service.DriverCommandExecutor.execute(DriverCommandExecutor.java:83) at org.openqa.selenium.remote.RemoteWebDriver.execute(RemoteWebDriver.java:552) at org.openqa.selenium.remote.RemoteWebDriver.findElement(RemoteWebDriver.java:323) at org.openqa.selenium.remote.RemoteWebDriver.findElementByXPath(RemoteWebDriver.java:428) at org.openqa.selenium.By\$ByXPath.findElement(By.java:353) at org.openqa.selenium.remote.RemoteWebDriver.findElement(RemoteWebDriver.java:315) at org.openqa.selenium.support.pagefactory.DefaultElementLocator.findElement(DefaultElementLocator.java:69) at org.openqa.selenium.support.pagefactory.internal.LocatingElementHandler.invoke(LocatingElementHandler.java:38) at com.sun.proxy.\$Proxy21.click(Unknown Source) at com.Base_Class.Base_Class.clickOnElement(Base_Class.java:54) at com.Step_Definitions.Medication_stepDefinition.selecting_selectdatess_and_add_medication_entries(Medication_stepDefinition.java:156) at ?.selecting selectdatess and add medication entries(file:///C:/Users/mindwave/eclipse-workspace/UATHereworcs/src/test/java/com/ Feature_Files/Medication.feature:25) * Not displayable characters are replaced by '?'. </pre>	FAILED	34.300 s
17	Then clicking over viewmedicationlist	SKIPPED	0.002 s
18	Then clicking over addrecordmedication	SKIPPED	0.000 s