

# Cucumber Report

06-Mar-2023, 2:05:25 PM

Start : Mar 06, 2:05:24.788 PM

End : Mar 06, 2:05:24.994 PM

Duration : 0.206 s

Features

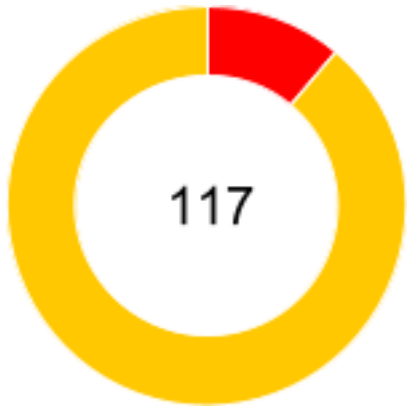
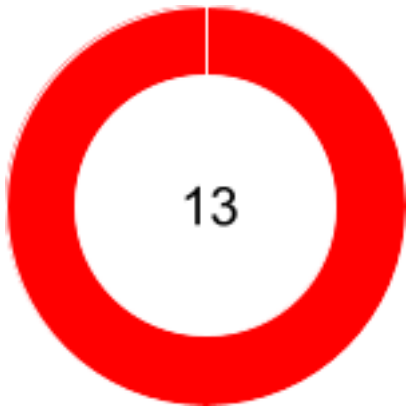
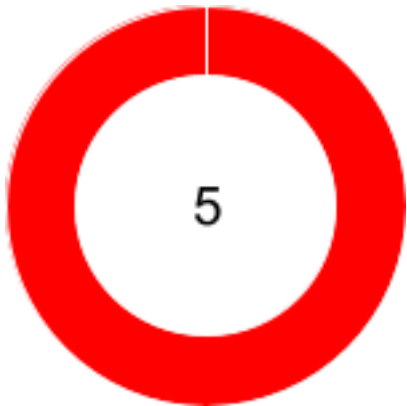
Scenarios

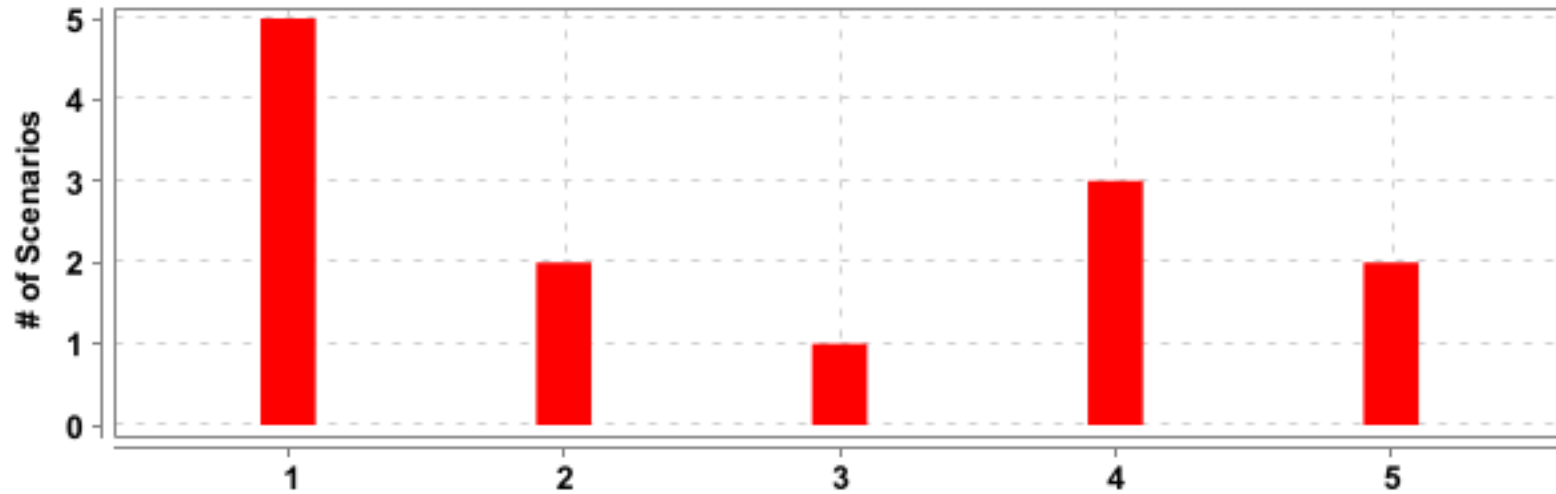
Steps

PASSED - 0  
FAILED - 5  
SKIPPED - 0

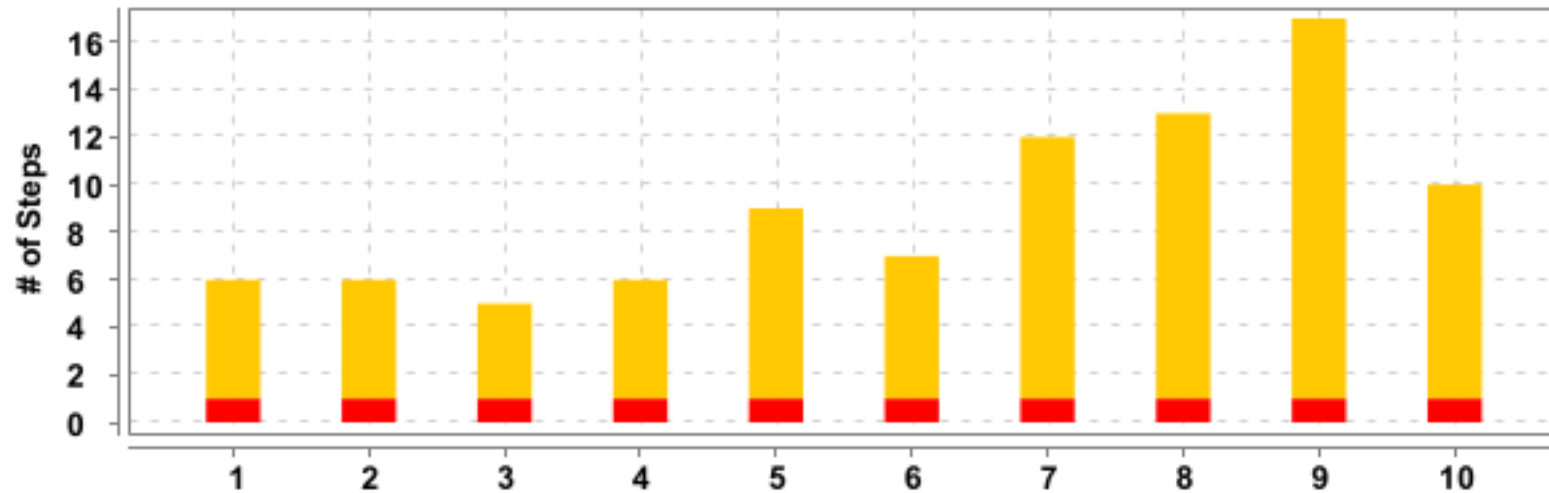
PASSED - 0  
FAILED - 13  
SKIPPED - 0

PASSED - 0  
FAILED - 13  
SKIPPED - 104

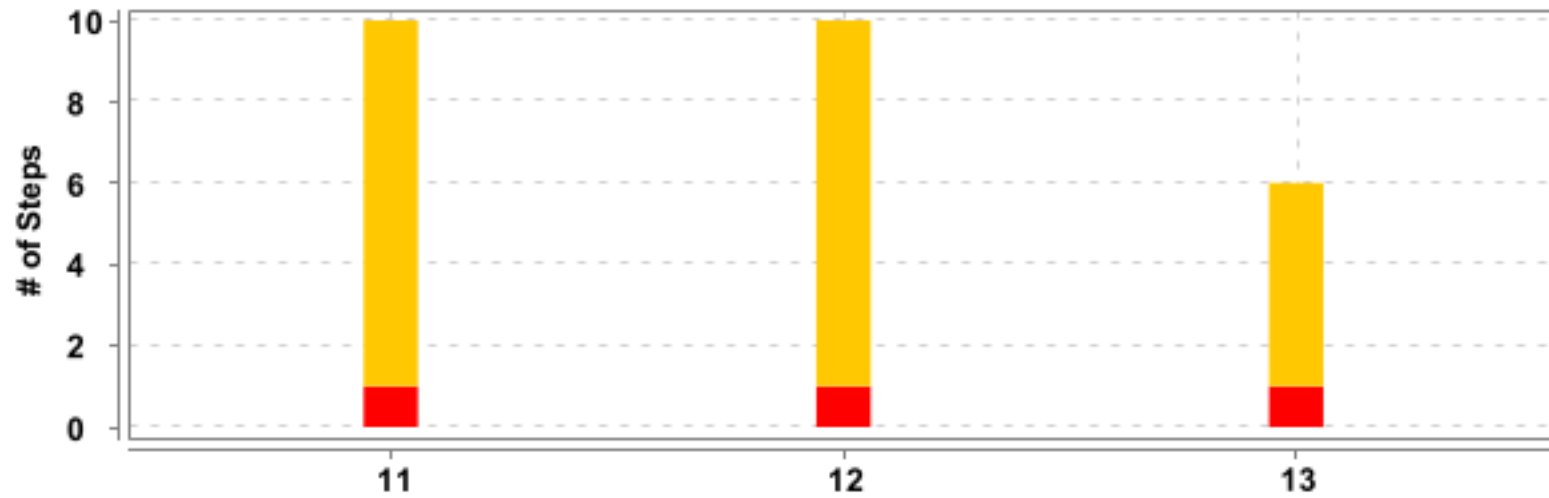




#	Feature Name	T	P	F	S	Duration
1	<u>Southern Parent Portal Login</u>	5	0	5	0	0.092 s
2	<u>This is child flow to view Child permissions</u>	2	0	2	0	0.016 s
3	<u>This is Southern SignUp page</u>	1	0	1	0	0.007 s
4	<u>To add staff users</u>	3	0	3	0	0.034 s
5	<u>This is admin flow to view superadmin permissions</u>	2	0	2	0	0.012 s


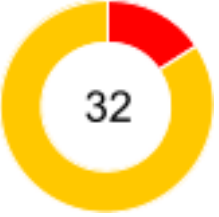


#	Feature Name	Scenario Name	T	P	F	S	Duration
1	<u>Southern Parent Portal Login</u>	<u>Login to southern</u>	6	0	1	5	0.022 s
2	<u>Southern Parent Portal Login</u>	<u>To submit feedback form</u>	6	0	1	5	0.006 s
3	<u>Southern Parent Portal Login</u>	<u>To update profile</u>	5	0	1	4	0.008 s
4	<u>Southern Parent Portal Login</u>	<u>Login to southern</u>	6	0	1	5	0.006 s
5	<u>Southern Parent Portal Login</u>	<u>Add Child to parent portal</u>	9	0	1	8	0.005 s
6	<u>This is child flow to view Child permissions</u>	<u>To login as parent user and view child details</u>	7	0	1	6	0.004 s
7	<u>This is child flow to view Child permissions</u>	<u>To View appointment page</u>	12	0	1	11	0.006 s
8	<u>This is Southern SignUp page</u>	<u>This is SignUp page to create user</u>	13	0	1	12	0.007 s
9	<u>To add staff users</u>	<u>To add admin user</u>	17	0	1	16	0.011 s
10	<u>To add staff users</u>	<u>To add admin user</u>	10	0	1	9	0.004 s

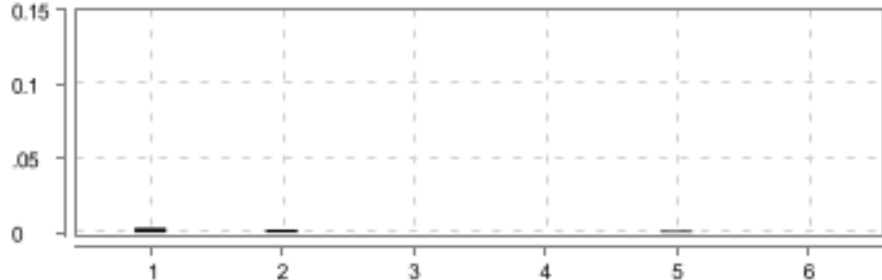



#	Feature Name	Scenario Name	T	P	F	S	Duration
11	<u>To add staff users</u>	<u>To add admin user</u>	10	0	1	9	0.003 s
12	<u>This is admin flow to view superadmin permissions</u>	<u>To login as Superadmin and Search user</u>	10	0	1	9	0.006 s
13	<u>This is admin flow to view superadmin permissions</u>	<u>To login as Superadmin and Chnage Role of the user</u>	6	0	1	5	0.002 s

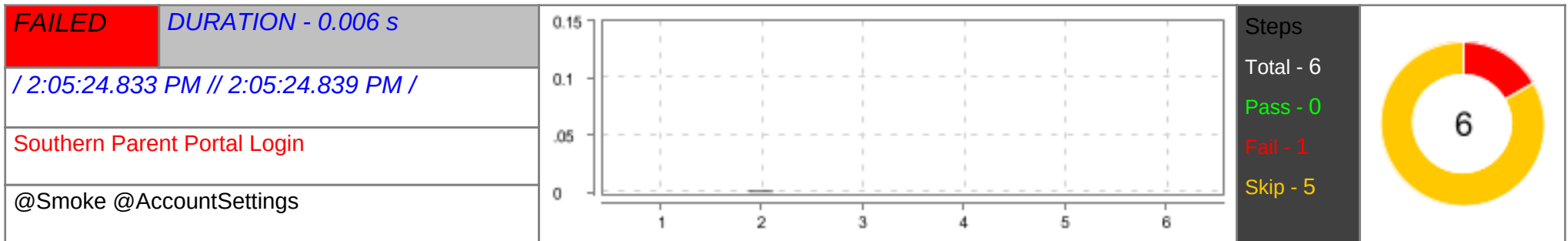
**(F)- Southern Parent Portal Login**

<b>FAILED</b>	<b>DURATION - 0.092 s</b>	Scenarios		Steps	
/ 2:05:24.788 PM // 2:05:24.880 PM /		Total - 5	5	Total - 32	32
		Pass - 0		Pass - 0	
		Fail - 5		Fail - 5	
		Skip - 0		Skip - 27	

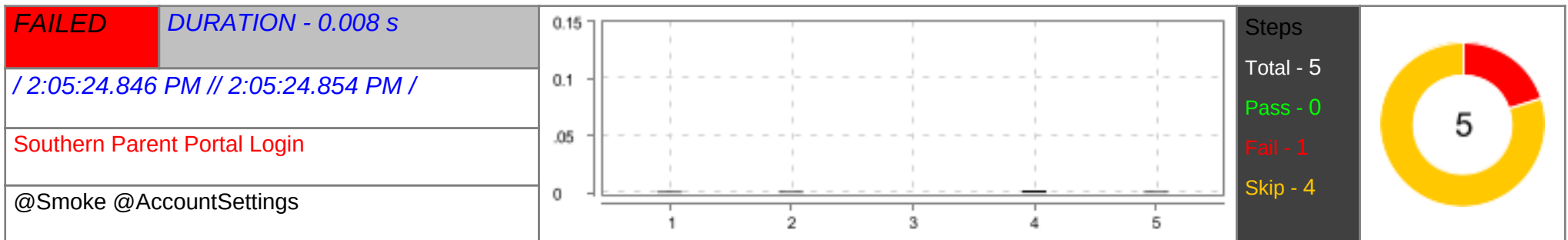
**(S)- Login to southern**

<div>FAILED</div> <div>DURATION - 0.022 s</div>			<div>Steps</div> <div>Total - 6</div> <div>Pass - 0</div> <div>Fail - 1</div> <div>Skip - 5</div>	
/ 2:05:24.795 PM // 2:05:24.817 PM /				
Southern Parent Portal Login				
@Smoke @AccountSettings @Login				

#	Step / Hook Details	Status	Duration
1	Given User2 launches the chrome browser to view southern parent portal	FAILED	0.003 s
	Step undefined		
2	When User2 need to clicks AlreadySignUp link	SKIPPED	0.002 s
3	And User2 enter emailaddress in the "parent@mindwaveventures.com" In Email Field	SKIPPED	0.000 s
4	And User2 enter password in the "Test@123" In Password Field	SKIPPED	0.000 s
5	And User2 click now clicks the Login button	SKIPPED	0.001 s
6	Then User2 navigated to Home Page success	SKIPPED	0.000 s

**(S)- To submit feedback form**

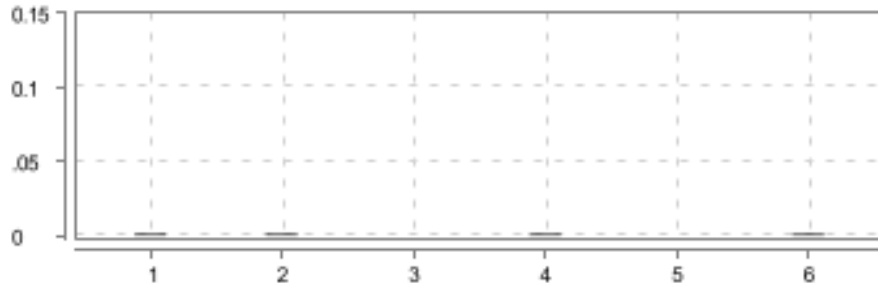
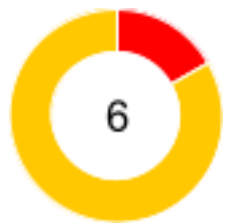
#	Step / Hook Details	Status	Duration
1	Given User clicks bento menu	FAILED	0.000 s
	Step undefined		
2	Then user clicks feedback menu	SKIPPED	0.001 s
3	Then user enters "subject" for feedback	SKIPPED	0.000 s
4	Then user enter "suggestions" for feedback	SKIPPED	0.000 s
5	Then User clicks submit button	SKIPPED	0.000 s
6	Then user clicks Okay button	SKIPPED	0.000 s

**(S)- To update profile**

#	Step / Hook Details	Status	Duration
1	Given User clicks bento menu to click profile	FAILED	0.001 s
	Step undefined		
2	Then user clicks account settings	SKIPPED	0.001 s
3	Then user clicks profile menu	SKIPPED	0.000 s
4	Then users enters "lastname" to update	SKIPPED	0.002 s

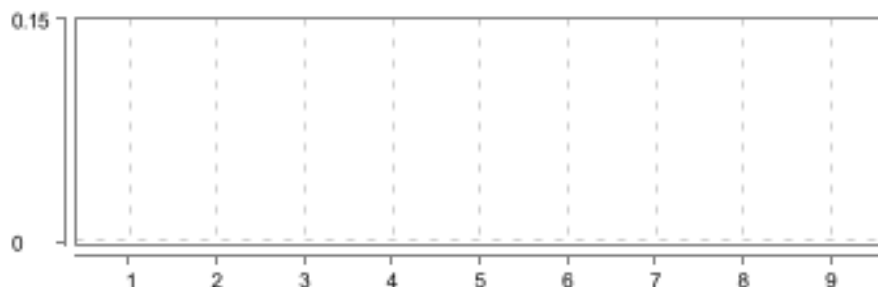
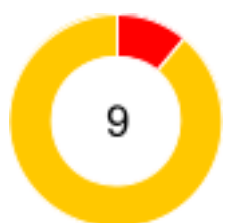
#	Step / Hook Details	Status	Duration
5	And click update profile to update the changes made	SKIPPED	0.001 s

**(S)- Login to southern**

<b>FAILED</b>	DURATION - 0.006 s		<b>Steps</b> Total - 6 Pass - 0 Fail - 1 Skip - 5	
/ 2:05:24.864 PM // 2:05:24.870 PM /				
Southern Parent Portal Login				
@Smoke @AccountSettings @AddChild @Login				

#	Step / Hook Details	Status	Duration
1	Given User launches the browser	FAILED	0.001 s
	Step undefined		
2	When User clicks AlreadySignUp link	SKIPPED	0.001 s
3	And User enter The "<email>" In Email Field	SKIPPED	0.000 s
4	And User enter The "<password>" In Password Field	SKIPPED	0.001 s
5	And User click the Login button	SKIPPED	0.000 s
6	Then User navigated to Home Page	SKIPPED	0.001 s


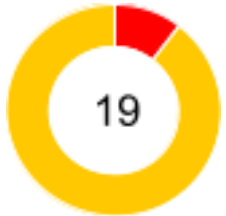
**(S)- Add Child to parent portal**

<b>FAILED</b>	DURATION - 0.005 s		<b>Steps</b> Total - 9 Pass - 0 Fail - 1 Skip - 8	
/ 2:05:24.875 PM // 2:05:24.880 PM /				
Southern Parent Portal Login				
@Smoke @AccountSettings @AddChild				

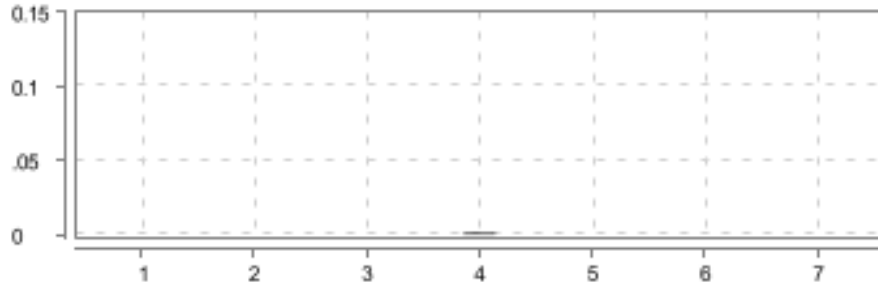

#	Step / Hook Details	Status	Duration
1	When User click button to Add Child	FAILED	0.000 s
	Step undefined		
2	Then User enters "<ChildNHSNumber>" in Child NHS Number Field	SKIPPED	0.000 s

#	Step / Hook Details	Status	Duration
3	Then Users enters "<Date>" in Date field	SKIPPED	0.000 s
4	Then Users enters "<Month>" in Month field	SKIPPED	0.000 s
5	Then Users enters "<Year>" in Year field	SKIPPED	0.000 s
6	And click Add child button	SKIPPED	0.000 s
7	Then verify success message	SKIPPED	0.000 s
8	Then user taken to Dashboard page	SKIPPED	0.000 s
9	Then take screen of the child added page	SKIPPED	0.000 s

**(F)- This is child flow to view Child permissions**

<b>FAILED</b>	<b>DURATION - 0.016 s</b>	Scenarios		Steps	
/ 2:05:24.891 PM // 2:05:24.907 PM /		Total - 2	2	Total - 19	19
		Pass - 0		Pass - 0	
		Fail - 2		Fail - 2	
		Skip - 0		Skip - 17	

**(S)- To login as parent user and view child details**

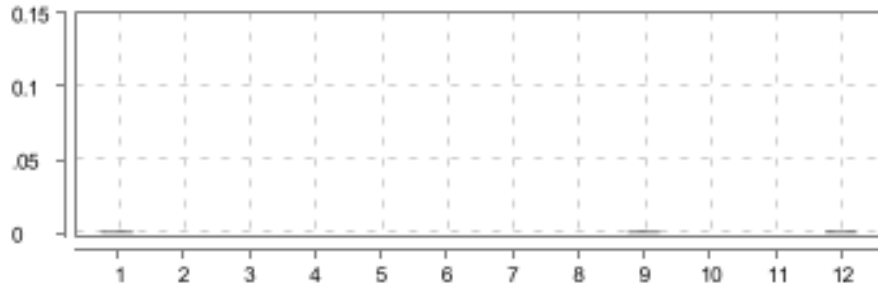
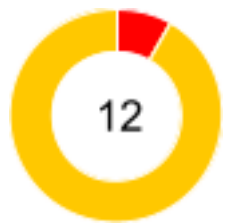
<b>FAILED</b>	<b>DURATION - 0.004 s</b>		Steps	
/ 2:05:24.891 PM // 2:05:24.895 PM /			Total - 7	
This is child flow to view Child permissions			Pass - 0	
@ChildDetails			Fail - 1	
		Skip - 6		

#	Step / Hook Details	Status	Duration
1	Given User now navigated to the Home page	FAILED	0.000 s
	Step undefined		
2	When User now click AlreadySignUp link	SKIPPED	0.000 s
3	And User now enters The "<email>" In Email Field	SKIPPED	0.000 s
4	And User now enters The "<password>" In Password Field	SKIPPED	0.001 s
5	And User now clicks the Login button to login	SKIPPED	0.000 s
6	Then user Verify Home text in dashboard page	SKIPPED	0.000 s




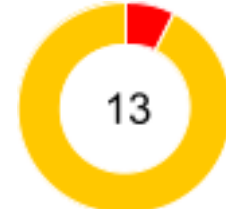
#	Step / Hook Details	Status	Duration
7	Then user click on child User icon	SKIPPED	0.000 s

**(S)- To View appointment page**

<b>FAILED</b>	DURATION - 0.006 s		<b>Steps</b> Total - 12 Pass - 0 Fail - 1 Skip - 11	
/ 2:05:24.901 PM // 2:05:24.907 PM /				
This is child flow to view Child permissions				
@ChildDetails				

#	Step / Hook Details	Status	Duration
1	And click child overview link again	FAILED	0.001 s
	Step undefined		
2	Then click letters and documents	SKIPPED	0.000 s
3	Then Click All button to view all documents	SKIPPED	0.000 s
4	Then Click View Document button to view the document	SKIPPED	0.000 s
5	Then click Close icon to close the document	SKIPPED	0.000 s
6	Then Click Filter icon to filter the documents	SKIPPED	0.000 s
7	Then select checkboxes to select the document title	SKIPPED	0.000 s
8	Then Click Apply button to view the filtered documents	SKIPPED	0.000 s
9	Then click filter and clear the title to view all documents	SKIPPED	0.001 s
10	Then Click Sort icon to sort filter	SKIPPED	0.000 s
11	Then choose aplhabetically order to sort	SKIPPED	0.000 s
12	Then Take screenshot of the Documents page	SKIPPED	0.001 s

**(F)- This is Southern SignUp page**

<b>FAILED</b>	DURATION - 0.007 s	<b>Scenarios</b> Total - 1 Pass - 0 Fail - 1 Skip - 0		<b>Steps</b> Total - 13 Pass - 0 Fail - 1 Skip - 12	
/ 2:05:24.918 PM // 2:05:24.925 PM /					

**(S)- This is SignUp page to create user**

<b>FAILED</b>	<b>DURATION - 0.007 s</b>		<b>Steps</b> Total - 13 Pass - 0 Fail - 1 Skip - 12	
/ 2:05:24.918 PM // 2:05:24.925 PM /				
This is Southern SignUp page				
@Smoke @SignUp @ParentUserSignUp				

#	Step / Hook Details	Status	Duration
1	Given User is in Home Page	FAILED	0.001 s
	Step undefined		
2	When click on SignUp link	SKIPPED	0.001 s
3	Then User enters valid "<firstname>" in FirstName field	SKIPPED	0.000 s
4	Then User enters valid "<lastname>" in LastName field	SKIPPED	0.000 s
5	Then User enters valid "<emailaddress>" in Emailaddres field	SKIPPED	0.000 s
6	Then user enter valid "<phonenumber>" in PhoneNumber	SKIPPED	0.000 s
7	Then User enters "<password>" in Passowrd	SKIPPED	0.000 s
8	Then User enters "<passwordcombination>" in ConfirmPassword	SKIPPED	0.001 s
9	Then Users selects the Terms of Service field	SKIPPED	0.000 s
10	Then User selects the Privacy Statement	SKIPPED	0.000 s
11	And Click SignUp to create account	SKIPPED	0.001 s
12	Then Success pop up displays if child linked orelse error message displays	SKIPPED	0.000 s
13	Then Take screenshot of the SignUp Page	SKIPPED	0.000 s

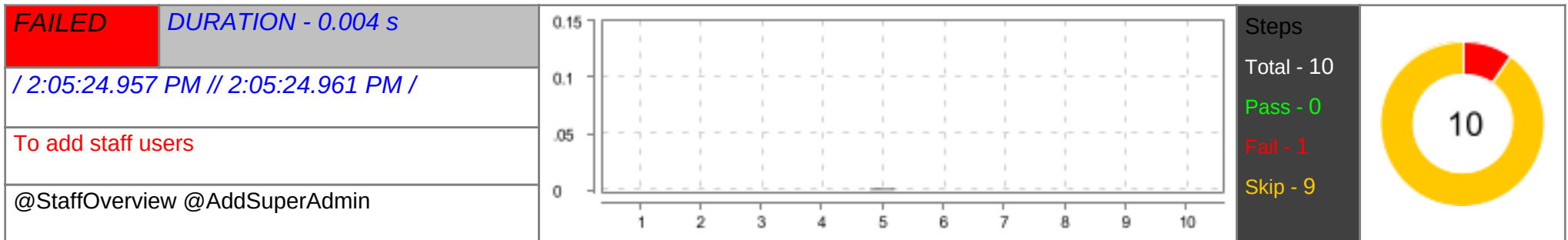
**(F)- To add staff users**

<b>FAILED</b>	<b>DURATION - 0.034 s</b>	<b>Scenarios</b> Total - 3 Pass - 0 Fail - 3 Skip - 0		<b>Steps</b> Total - 37 Pass - 0 Fail - 3 Skip - 34	
/ 2:05:24.939 PM // 2:05:24.973 PM /					

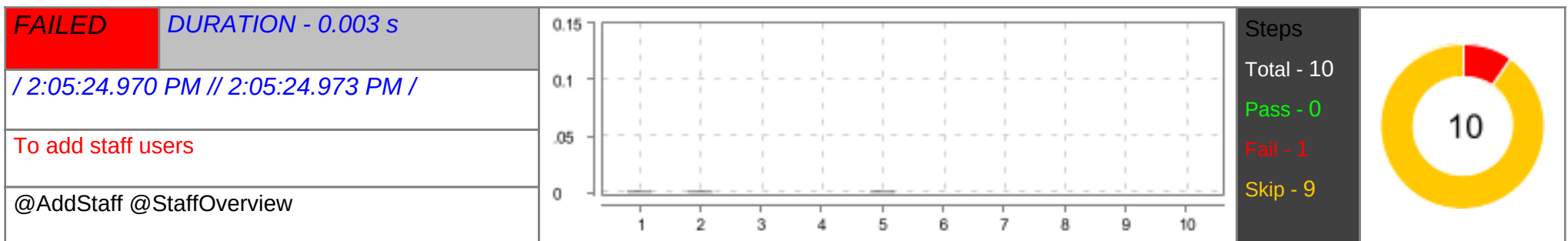
**(S)- To add admin user**

<b>FAILED</b>	<b>DURATION - 0.011 s</b>		<b>Steps</b> Total - 17 Pass - 0 Fail - 1 Skip - 16	
/ 2:05:24.940 PM // 2:05:24.951 PM /				
To add staff users				
@AddAdmin @StaffOverview				

#	Step / Hook Details	Status	Duration
1	Given User needs to launch the browser	FAILED	0.001 s
	Step undefined		
2	When User then clicks AlreadySignUp link	SKIPPED	0.000 s
3	And User needs to enter The "<email>" In Email Field	SKIPPED	0.001 s
4	And User needs to enter The "<password>" In Password Field	SKIPPED	0.000 s
5	And User needs to click the Login button	SKIPPED	0.000 s
6	Then User should be navigated to Home Page	SKIPPED	0.001 s
7	Then click Staff Overview icon	SKIPPED	0.000 s
8	Then click add staff button	SKIPPED	0.002 s
9	Then user needs to click the user role dropbox	SKIPPED	0.000 s
10	Then user selects admin user option	SKIPPED	0.000 s
11	Then enter "<firstname1>" in firstname field	SKIPPED	0.000 s
12	Then enter "<lastname1>" in lastname field	SKIPPED	0.001 s
13	Then enter "<RIOID1>" in rioid field	SKIPPED	0.000 s
14	And user clicks on create profile button	SKIPPED	0.000 s
15	Then get confirmation text1	SKIPPED	0.001 s
16	And click ok1 to exit	SKIPPED	0.000 s
17	Then take screenshot of the added admin user	SKIPPED	0.000 s

**(S)- To add admin user**


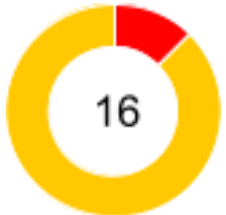
#	Step / Hook Details	Status	Duration
1	Then click to add staff button to add superadmin user	FAILED	0.000 s
	Step undefined		
2	Then user now clicks the user role dropbox	SKIPPED	0.000 s
3	Then user now selects superadmin user option	SKIPPED	0.000 s
4	Then user enters "<firstname2>" in firstname field	SKIPPED	0.000 s
5	Then user enters "<lastname2>" in lastname field	SKIPPED	0.001 s
6	Then user enters " <RIOID2>" in rioid field	SKIPPED	0.000 s
7	And user then clicks on create profile button	SKIPPED	0.000 s
8	Then User gets confirmation text1	SKIPPED	0.000 s
9	And User clicks ok2 to exit	SKIPPED	0.000 s
10	Then user takes screenshot of the added superadmin user	SKIPPED	0.000 s

**(S)- To add admin user**

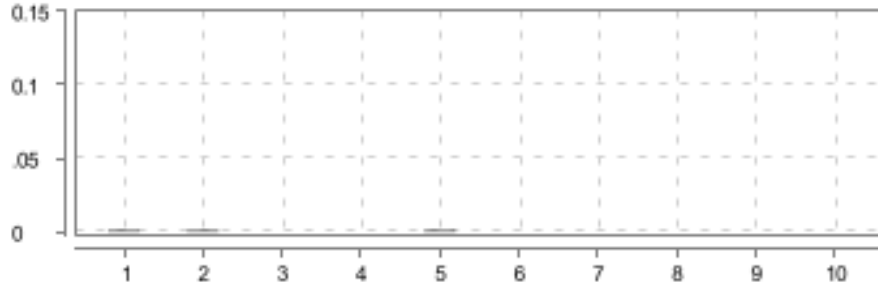
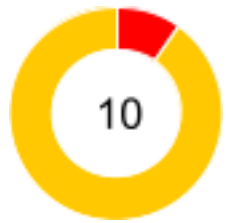
#	Step / Hook Details	Status	Duration
1	Then User clicks to add staff button to add staff user	FAILED	0.001 s

#	Step / Hook Details	Status	Duration
	Step undefined		
2	Then user then clicks the user role dropbox	SKIPPED	0.001 s
3	Then user then selects staff user option	SKIPPED	0.000 s
4	Then user must enter "<firstname3>" in firstname field	SKIPPED	0.000 s
5	Then user must enter "<lastname3>" in lastname field	SKIPPED	0.001 s
6	Then user must enter "<RIOID3>" in rioid field	SKIPPED	0.000 s
7	And user has to click on create profile button	SKIPPED	0.000 s
8	Then User should get confirmation text1	SKIPPED	0.000 s
9	And User must click ok3 to exit	SKIPPED	0.000 s
10	Then user takes screenshot of the added staff user	SKIPPED	0.000 s

### (F)- This is admin flow to view superadmin permissions

<b>FAILED</b>	<b>DURATION - 0.012 s</b>	Scenarios		Steps	
/ 2:05:24.982 PM // 2:05:24.994 PM /		Total - 2		Total - 16	
		Pass - 0		Pass - 0	
		Fail - 2		Fail - 2	
		Skip - 0		Skip - 14	

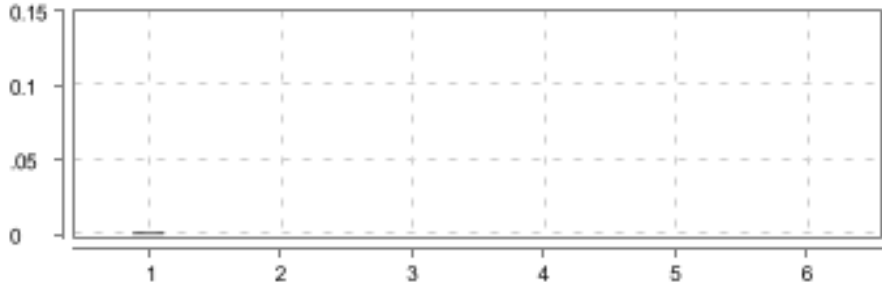

### (S)- To login as Superadmin and Search user

<b>FAILED</b>	<b>DURATION - 0.006 s</b>		Steps	
/ 2:05:24.982 PM // 2:05:24.988 PM /			Total - 10	
This is admin flow to view superadmin permissions			Pass - 0	
@SearchUser @AdminFlow			Fail - 1	
			Skip - 9	

#	Step / Hook Details	Status	Duration
1	Given User should navigate to the Home page	FAILED	0.001 s
	Step undefined		
2	When User then click AlreadySignUp link	SKIPPED	0.001 s
3	And User entered The "<adminemail>" In Email UI Field	SKIPPED	0.000 s

#	Step / Hook Details	Status	Duration
4	And User entered The "<adminpassword>" In Password UI Field	SKIPPED	0.000 s
5	And User has clicked the Login button	SKIPPED	0.001 s
6	Then Take screenshot of admin home page	SKIPPED	0.000 s
7	Then Click on Parent overview icon	SKIPPED	0.000 s
8	Then Type the parent you want to "<search>" text	SKIPPED	0.000 s
9	Then press enter key to view the search result	SKIPPED	0.000 s
10	Then Take screenshot of the page displayed	SKIPPED	0.000 s

### (S)- To login as Superadmin and Chnage Role of the user

<b>FAILED</b>	DURATION - 0.002 s		<b>Steps</b> Total - 6 Pass - 0 Fail - 1 Skip - 5	
/ 2:05:24.992 PM // 2:05:24.994 PM /				
This is admin flow to view superadmin permissions				
@ChangeRole @AdminFlow				

#	Step / Hook Details	Status	Duration
1	When User click on Home Link to navigate to Home page	FAILED	0.001 s
	Step undefined		
2	Then User needs to click on StaffOverview icon	SKIPPED	0.000 s
3	Then user clicks on 3dots to change user role	SKIPPED	0.000 s
4	Then user selects Change role	SKIPPED	0.000 s
5	Then user select the user to be changed	SKIPPED	0.000 s
6	Then take screenshot of the page after userrole changed	SKIPPED	0.000 s