

Diversity & Inclusion

Department

All

Age Group

All

Region Group

All

KPI 1 - Hiring History

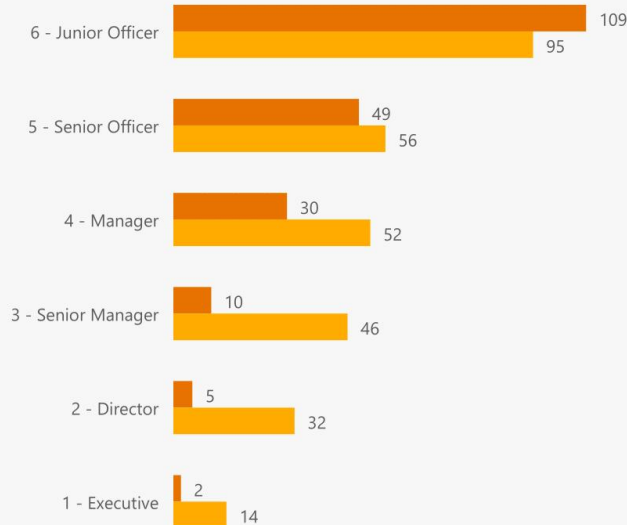
41%

of women hired

59%

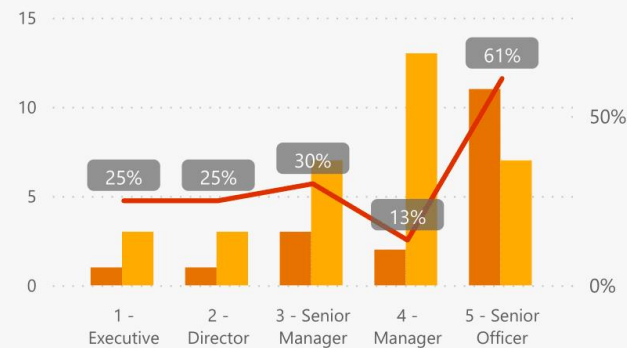
of men hired

Gender ● Female ● Male

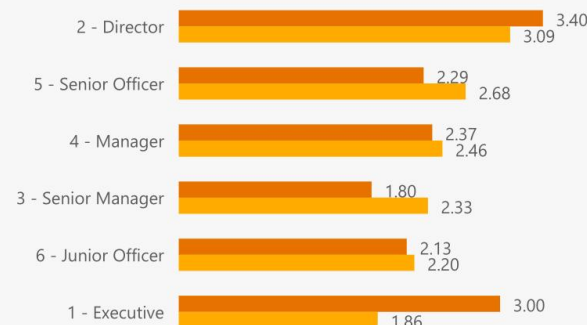


KPI 2 - Promotion (FY21)

Gender ● Female ● Male ● % of women promotee



Average time (in years) in job level

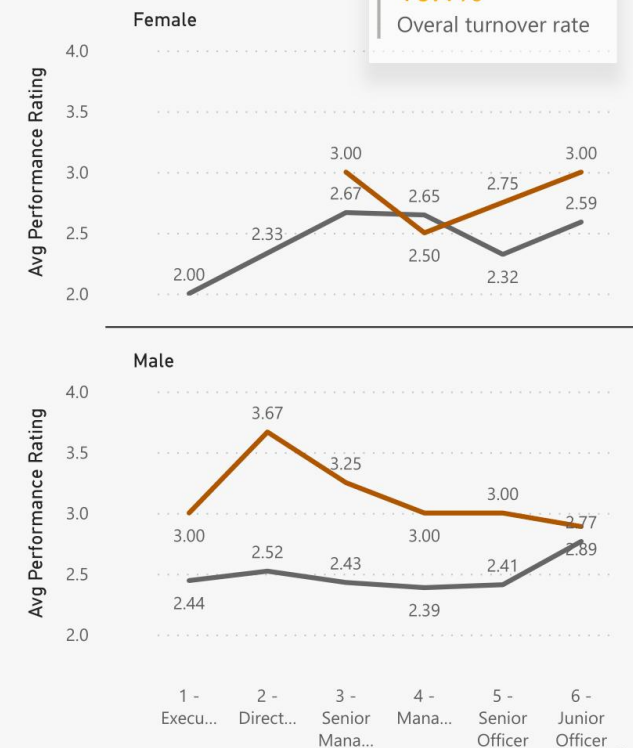


KPI 3 - Turnover Rate (FY20)

Left this FY? ● No ● Yes

10.1%

Overall turnover rate



Diversity & Inclusion

Department

All

Age Group

All

Region Group

All

KPI 4 - Performance Rating

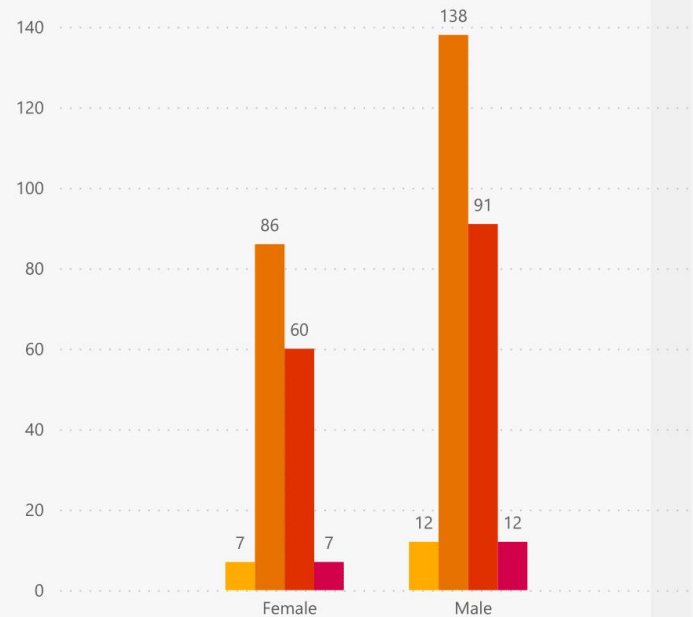
2.41

Avg Rating Men

2.42

Avg Rating Women

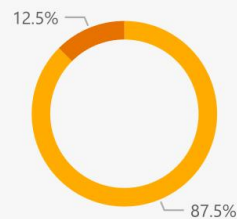
FY20 Performa... ● 1 ● 2 ● 3 ● 4



KPI 5 - Executive Gender Balance

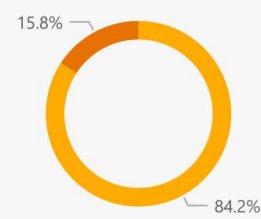
FY 20 Job Level

Gender ● Male ● Female



FY 21 Job Level

Gender ● Male ● Female



FY 20 Hires

Gender ● Male



FY 20 Pomotion

Gender ● Male



KPI 6 - Age Group

223

Employee from 20 to 29 Age Group

Job Level after...

● 1 - Executive
● 2 - Director
● 3 - Senior M...
● 4 - Manager
● 5 - Senior Of...
● 6 - Junior Of...

