

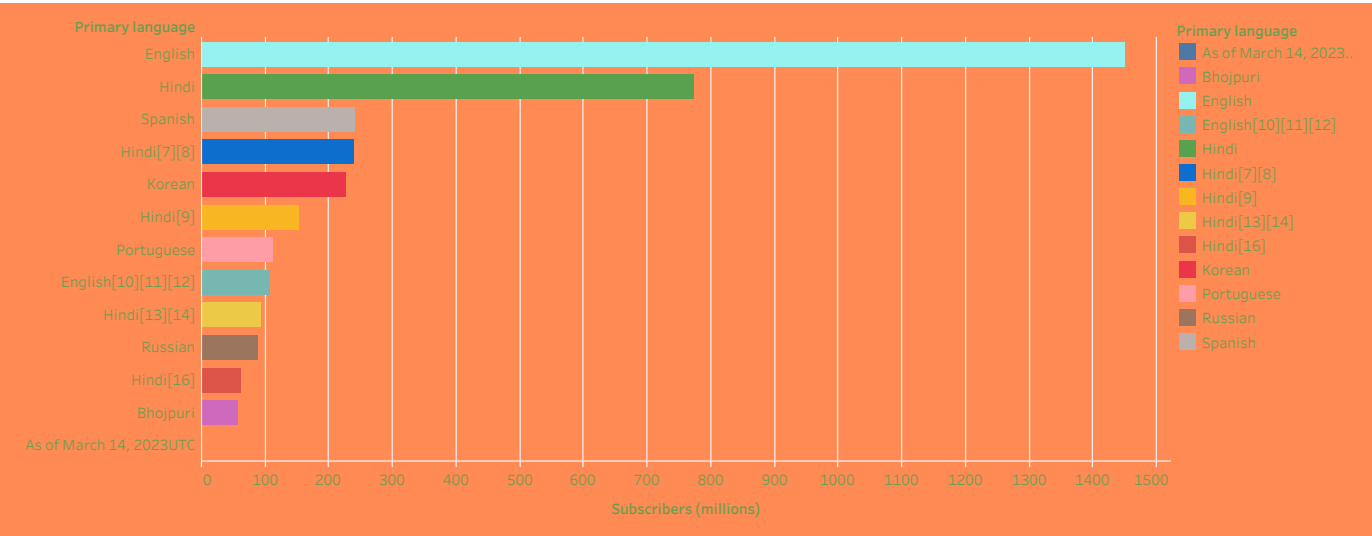
Story 1

The visualization explains about the subscription based on primary language. English language getting most subscribers more than others.

The visualization explains about the brand channels count based on category. Music getting most count of brand channels greater than others.

The visualization explains about the Country and rank wise top 10 YouTube channels. India is top position based on rank more than others.

The visualization explains about the Number one category based on subscri..



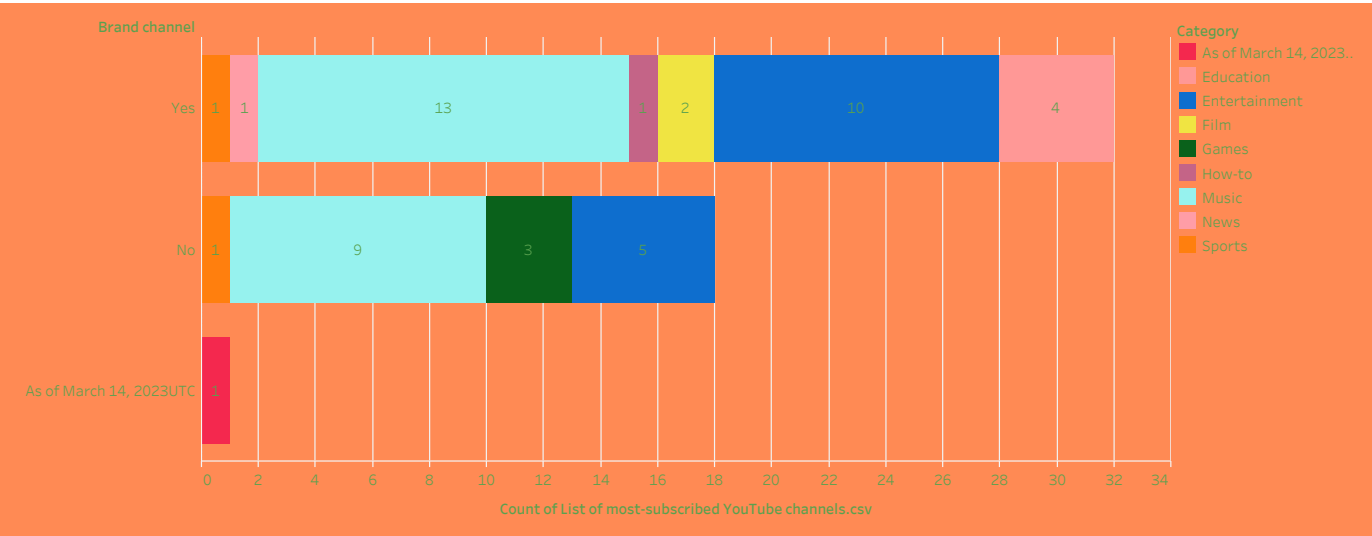
Story 1

The visualization explains about the subscription based on primary language. English language getting most subscribers more than others.

The visualization explains about the brand channels count based on category. Music getting most count of brand channels greater than others.

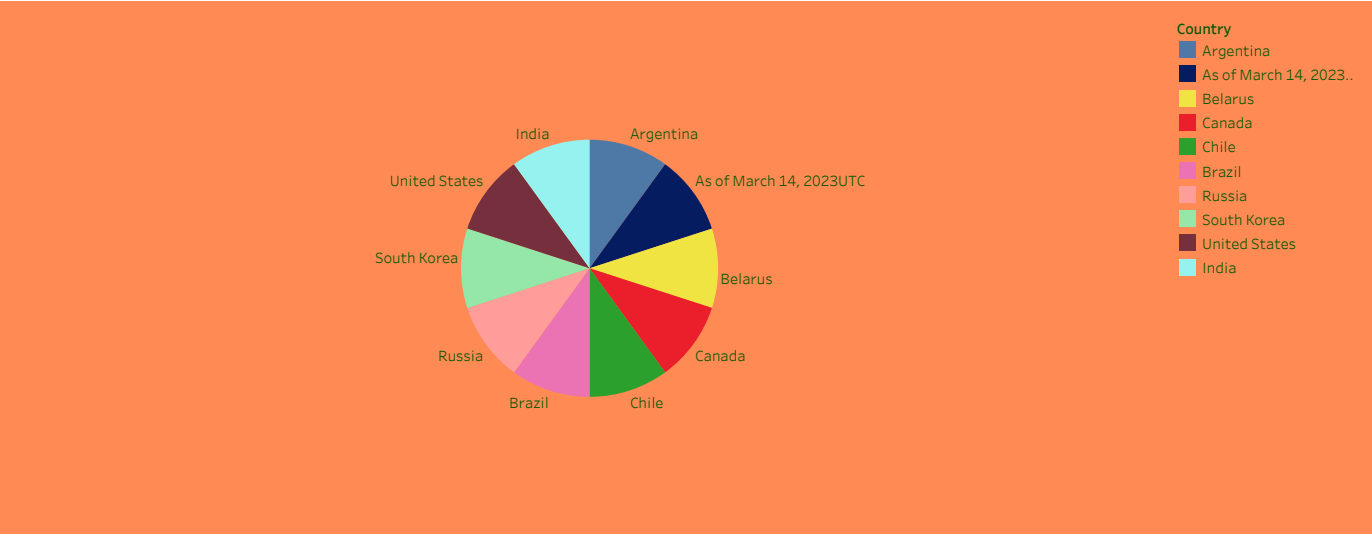
The visualization explains about the Country and rank wise top 10 YouTube channels. India is top position based on rank more than others.

The visualization explains about the Number one category based on subscri..




Story 1

The visuali zation expl ains a..	The visualization explains about the brand channels count based on category. Music getting most count of brand channels greater than others.	The visualization explains about the Country and rank wise top 10 YouTube channels. India is top position based on rank more than others.	The visualization explains about the Number one category based on subscription(Donut chart).	The visualization explains abo..
--	--	---	---	--



Story 1

The visualization explains about the brand channels count based on category. ...	The visualization explains about the Country and rank wise top 10 YouTube channels. India is top position based on rank more than others.	The visualization explains about the Number one category based on subscription(Donut chart).	The visualization explains about the Name and category wise F1 position.
--	---	--	--



Story 1

The visualization explains about the brand channels count based on category ...

The visualization explains about the Country and rank wise top 10 YouTube channels. India is top position based on rank more than others.

The visualization explains about the Number one category based on subscription(Donut chart).

The visualization explains about the Name and category wise F1 position.

