

Copilot IDE usage ⓘ

[Preview](#)[Give feedback](#)

Timeframe: Last 28 days ▾



IDE active users

[Manage licenses](#)**33**

Copilot-licensed users who interacted with Copilot in the current calendar month

Agent adoption

70%

23 out of 33 active users

Active users who used any agent feature in the current calendar month

Most used chat model

GPT-4.1

Model with the highest number of chat requests in the current calendar month

IDE daily active users

Unique users who used Copilot on a given day, either via chat or code completions



IDE weekly active users

Unique users who used Copilot on a given week, either via chat or code completions



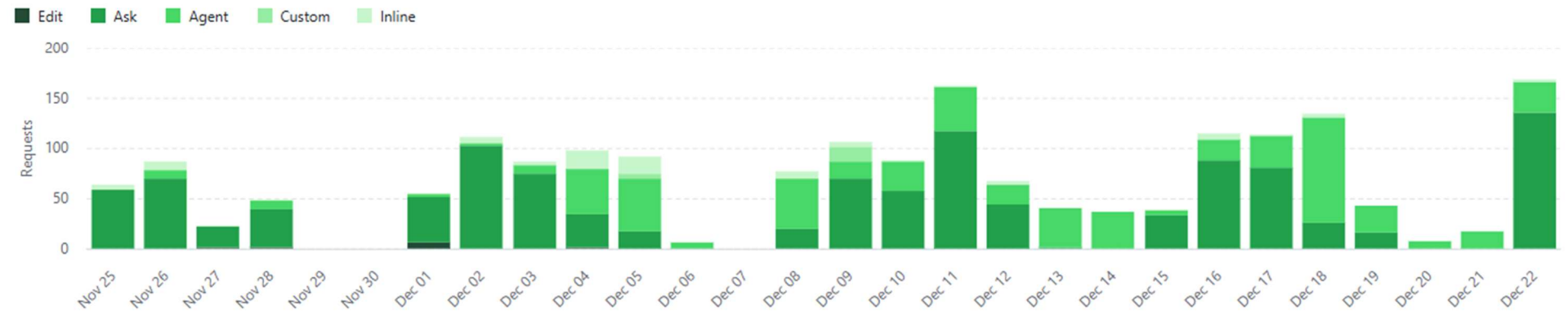
Average chat requests per active user

User-initiated requests across all chat modes, excluding code completions



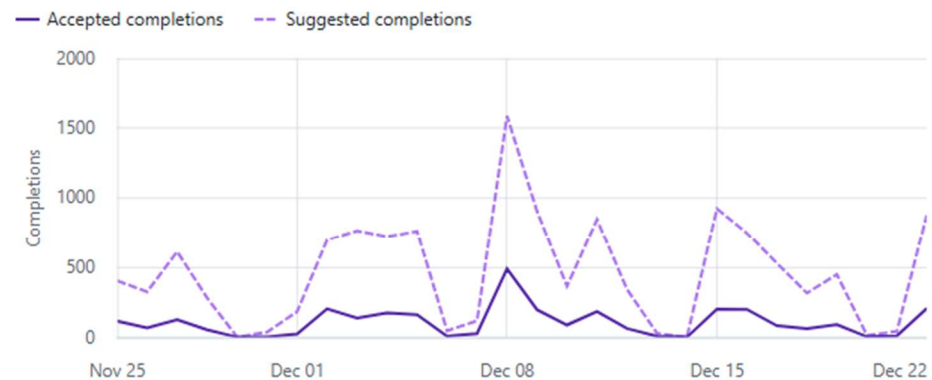
Requests per chat mode

User-initiated chat requests across all modes



Code completions

Inline code suggestions shown and accepted



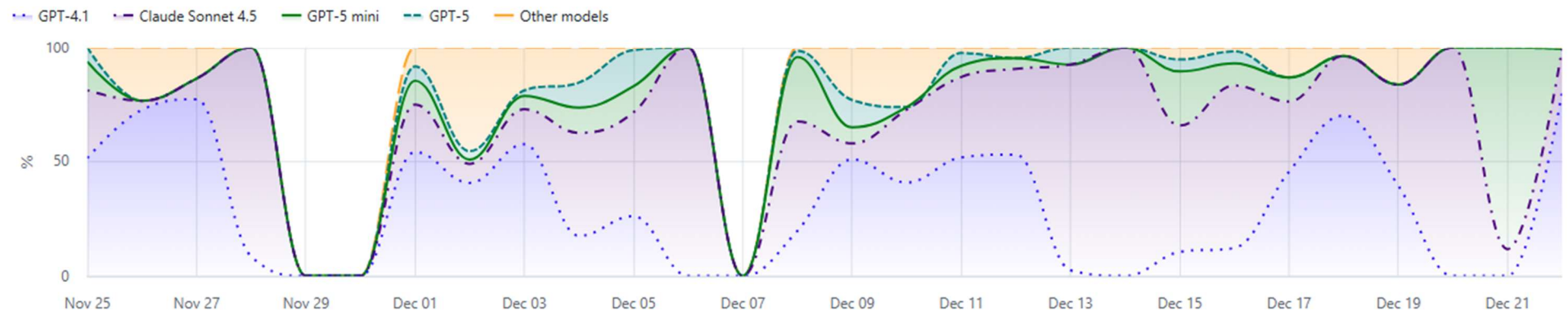
Code completions acceptance rate

Percentage of shown inline completions that were either fully or partially accepted



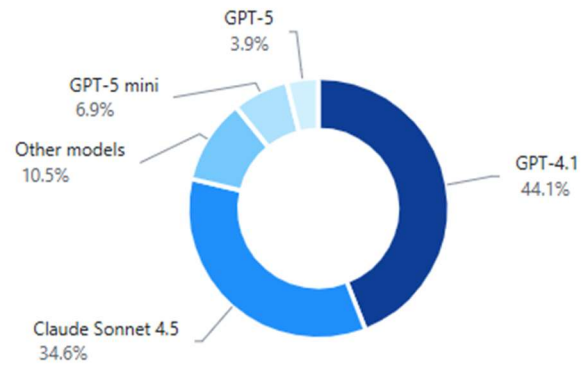
Model usage per day

Daily breakdown of models used in requests across all chat modes, excluding code completions



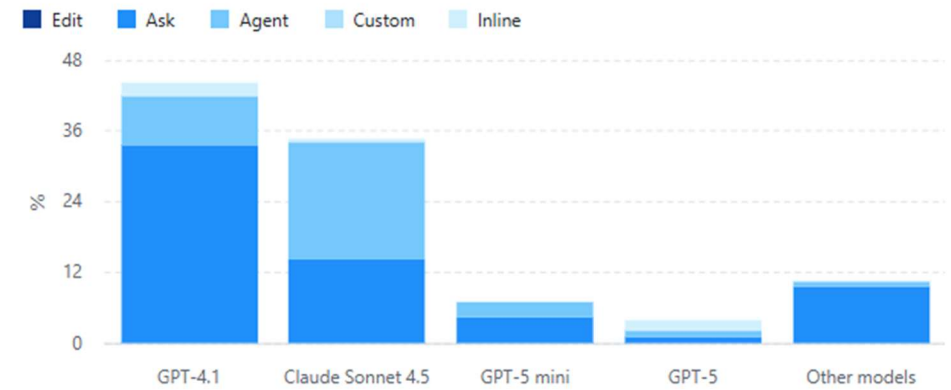
Chat model usage

Distribution of models used across all chat modes during the selected period



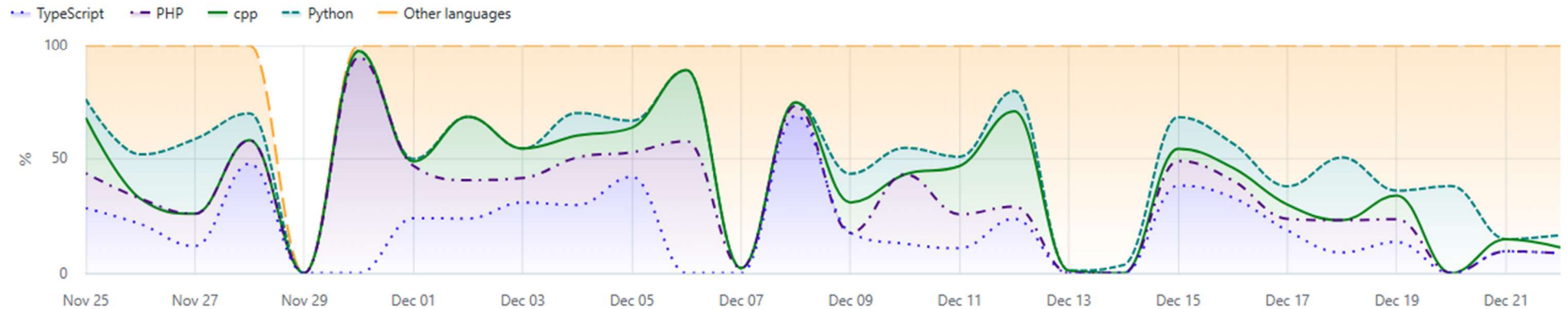
Model usage per chat mode

Most frequently used models for user-initiated chat requests



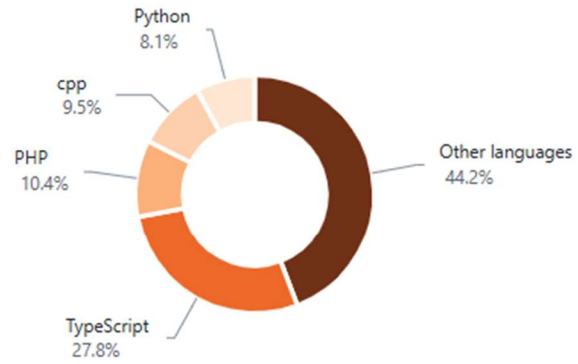
Language usage per day

Daily breakdown of language usage in requests across all chat modes and code completions



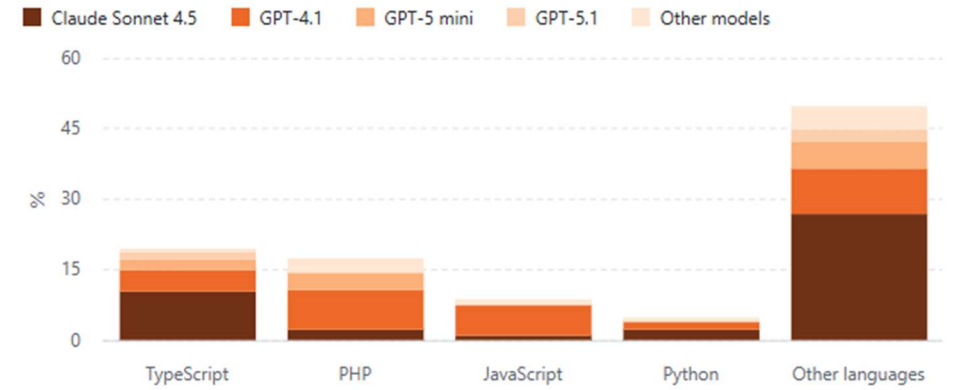
Language usage

Distribution of languages used across all chat modes and code completions during the selected period



Model usage per language

Most frequently used model in each language for user-initiated chat requests



IDE code generation ⓘ

[Preview](#) [Give feedback](#)

Timeframe: Last 28 days ▾



Lines of code changed with AI

55.2k

Lines of code added and deleted across all modes during the current calendar month

Agent Contribution

67.3%

Percentage of lines of code added and deleted by agents during the current calendar month

Average lines deleted by agent

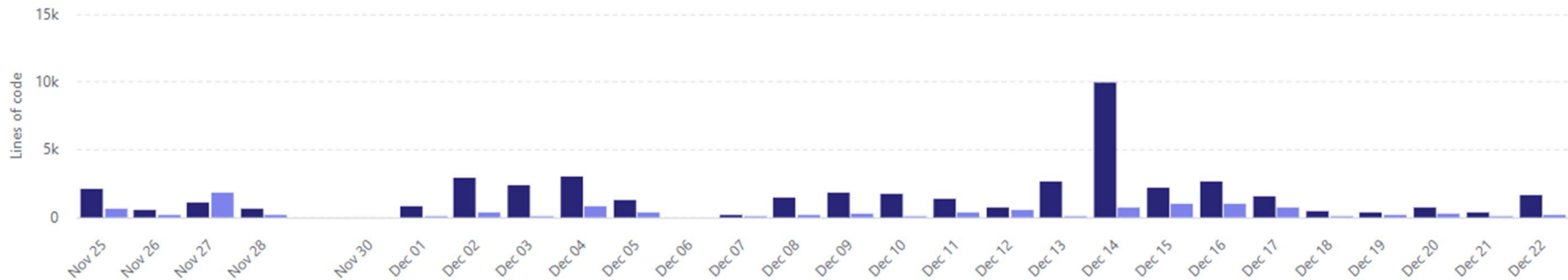
448

Average lines of code deleted by agents on behalf of active users during the current calendar month

Daily total of lines added and deleted

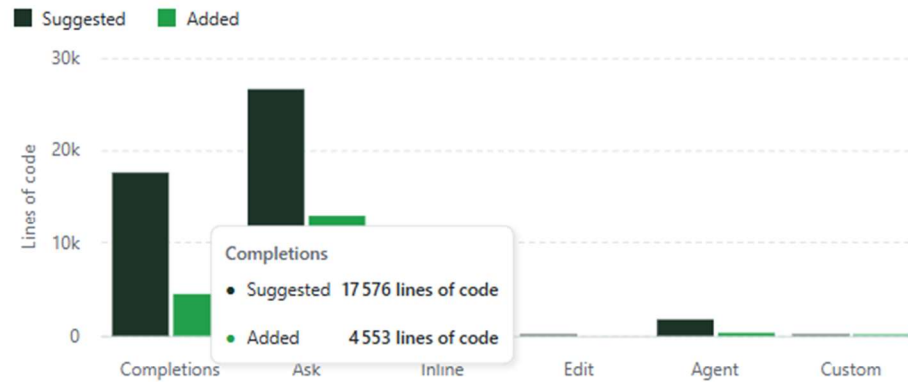
Total lines of code added to and deleted from the codebase across all modes

■ Added ■ Deleted



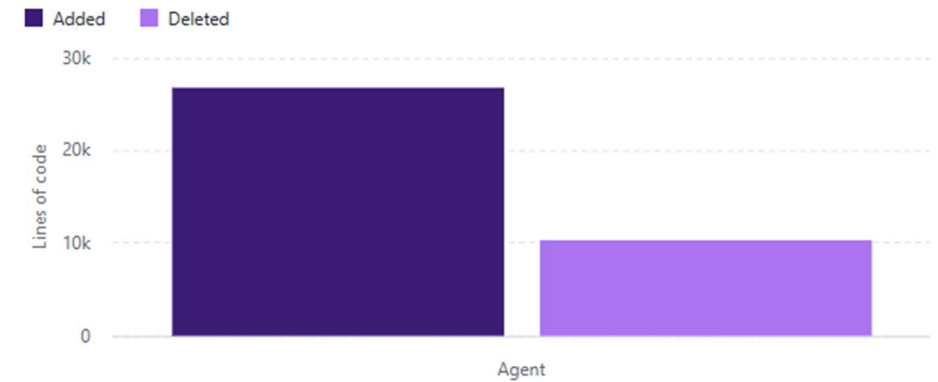
User-initiated code changes

Compares the total lines of code suggested and manually added by users through code completions and chat panel actions (insert, copy, and apply)



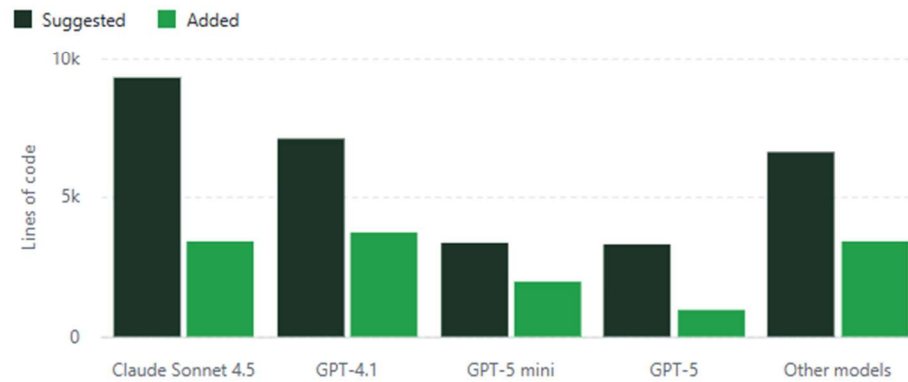
Agent-initiated code changes

Compares the total lines of code automatically added to and deleted from the codebase by agents on behalf of users, combining edit, agent, and custom modes



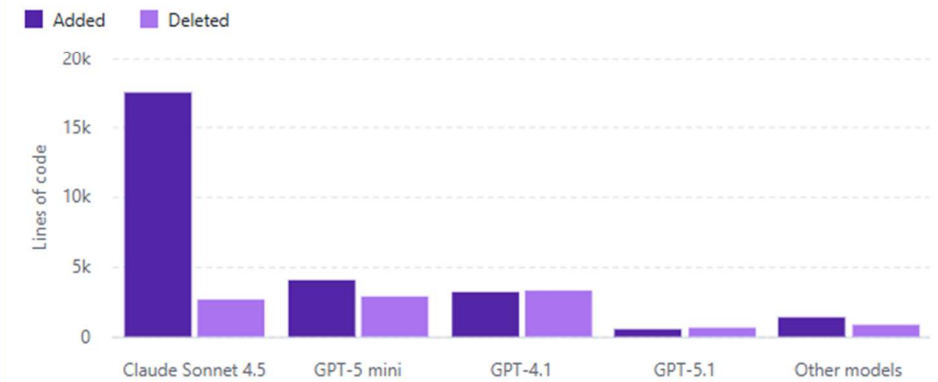
User-initiated code changes per model

Compares the total lines of code suggested and manually added by users, grouped by model used



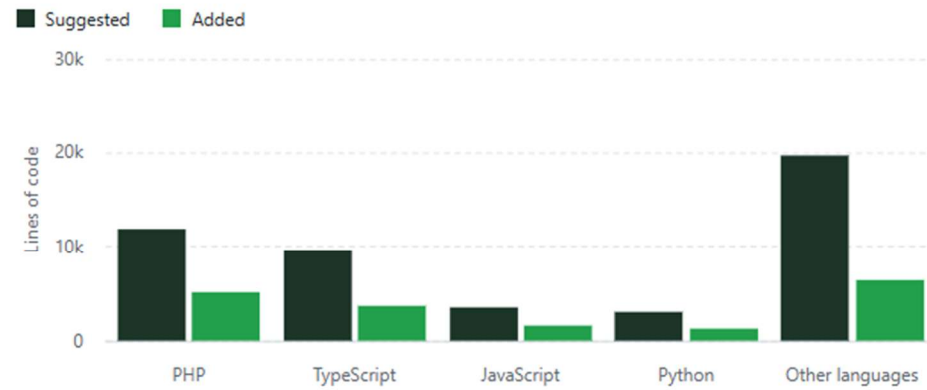
Agent-initiated code changes per model

Compares the total lines of code added and deleted by agents on behalf of users, grouped by model used



User-initiated code changes per language

Compares the total lines of code suggested and manually added by users, grouped by language used



Agent-initiated code changes per language

Compares the total lines of code added and deleted by agents on behalf of users, grouped by language used

