

# Credit Card Customer Report

57M

Revenue

8M

Interest

588M

Income

3.19

CSS

Q1

Q2

Q3

Q4

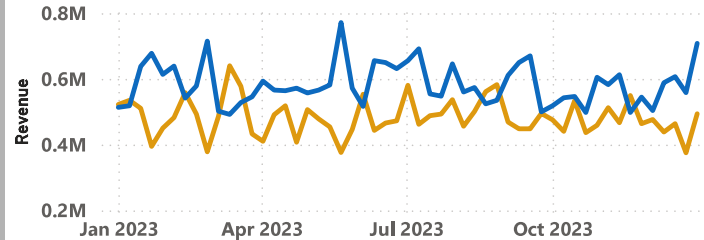
Reset Filter

Week Start Date

All

Weekly revenue by gender


Gender ● F ● M



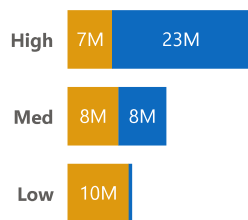
Customer Job Income Revenue Interest Earned

Retirees	49619308	4617448	641692
Blue-collar	73516911	7040606	967751
Govt	90834727	8335534	1182231
Selfemployeed	77659931	8542826	1141510
White-collar	105618475	10283124	1464691
Businessman	190350431	17697472	2584604

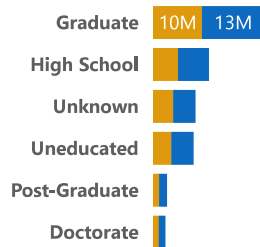
Total 587599783 56517011 7982480



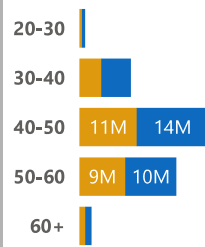
Revenue by Income group



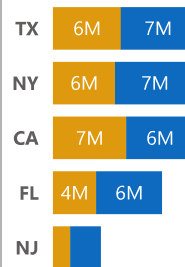
Revenue by Education Level



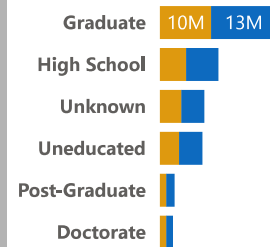
Revenue by Age group



Top 5 States



Revenue by Education Level



Revenue by Dependent

