

Credit Card Transaction Report

M

F

Week_Start_Date

All

Revenue

23M

total transaction

19M

Interest Earned

3.32M

Transaction
Count

278K

Q4

Q3

Q2

Q1

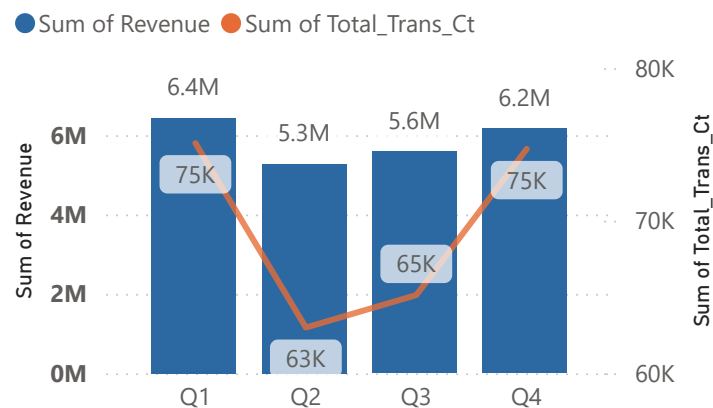
Low category

General category

High category

Card_Category	Sum of Revenue	Sum of Total_Trans_Amt	Sum of Interest_Earned
Blue	19807515	15878707	2,784,152.79
Silver	2329193	1912200	340,152.51
Gold	934132	767362	144,414.82
Platinum	372171	317961	47,529.93
Total	23443010	18876230	3,316,250.05

QTR Revenue and total trans count



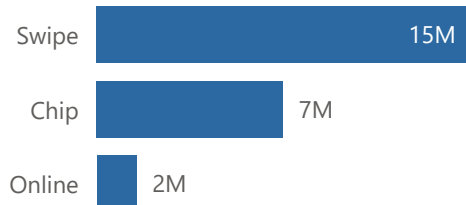
Silver

Blue

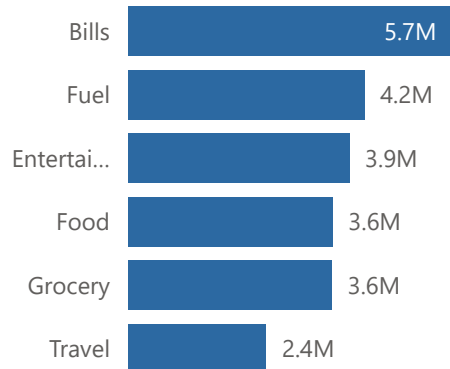
Gold

Platinum

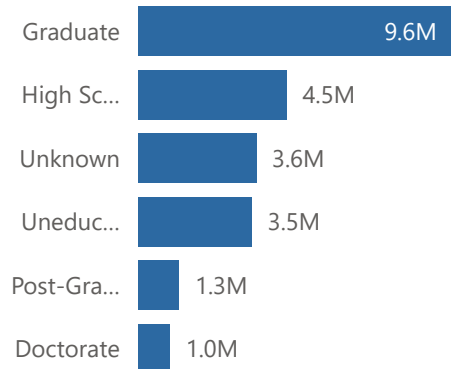
Revenue by customer job



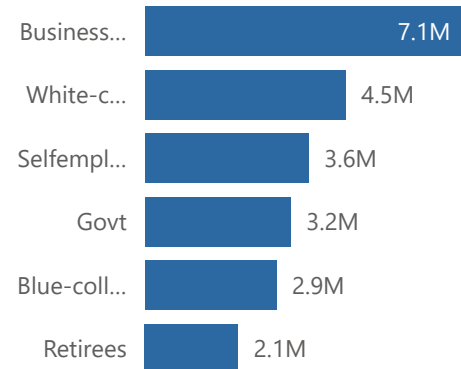
Revenue by Expenditure Type



Revenue by Education level



Revenue by customer job



Revenue by card category

