

HR ANALYTICS DASHBOARD

Human
Resources

Research &
Development

Sales

Attrition by Gender

Male

Female

140.00

79.00

Count of Employee

1470

Attrition

237

Attrition Rate

16%

Avg Age

37

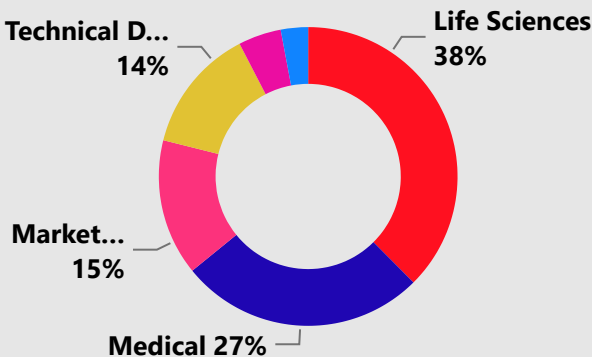
Avg Salary

6.5K

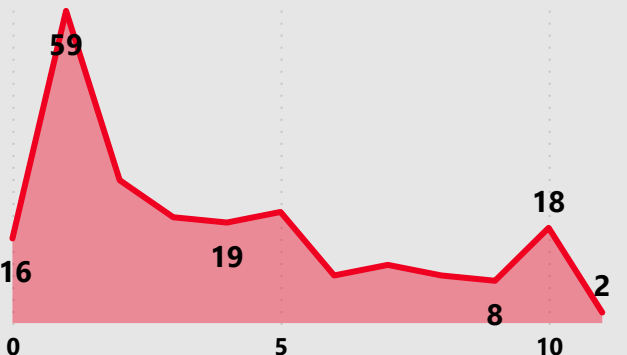
Avg Years

7.0

Attrition by Education



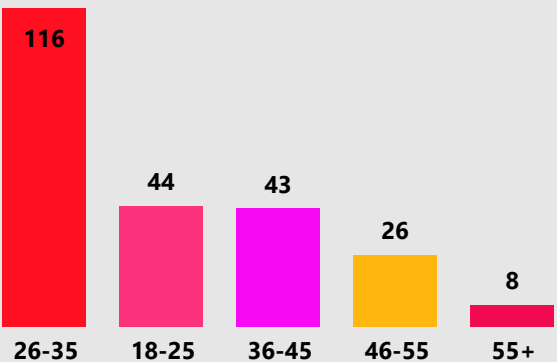
Attrition by Years at company



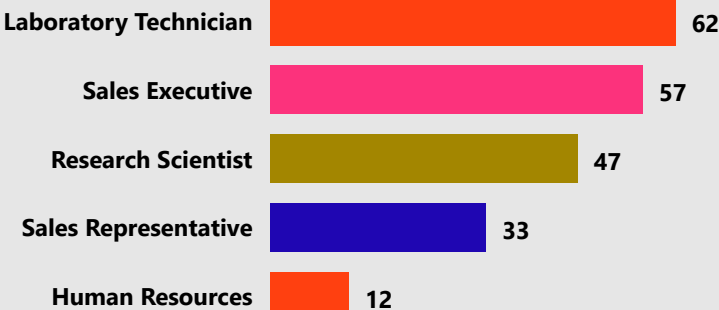
JobRole

JobRole	1	2	3	4	Total
Healthcare Representative	2.00	2.00	1.00	4.00	9.00
Human Resources	5.00	2.00	3.00	2.00	12.00
Laboratory Technician	20.00	8.00	21.00	13.00	62.00
Manager	1.00	2.00	1.00	1.00	5.00
Manufacturing Director	2.00	2.00	4.00	2.00	10.00
Research Director	0.00	1.00	1.00	0.00	2.00
Research Scientist	13.00	10.00	15.00	9.00	47.00
Sales Executive	16.00	9.00	18.00	14.00	57.00
Sales Representative	7.00	10.00	9.00	7.00	33.00
Total	66.00	46.00	73.00	52.00	237.00

Attrition by Age



Attrition by Job Role



Attrition by Salary Slab

