



# CAR INSURANCE POLICY DASHBOARD

car\_year

All

car\_make

All

car\_model

All

Total Customer

37.54K

Total Claim Amount

1.88bn

Avg. Claim Amount

50.03K

Max. Claim Amount

100K

Avg Household Income

147.25K

Sum of Claim Frequency

19.16K



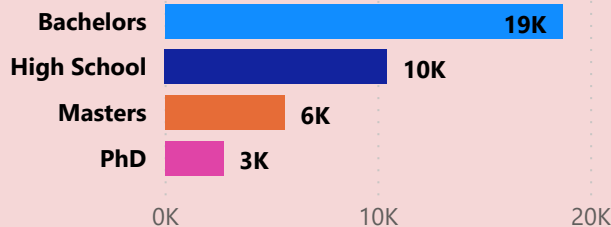
Highly Urban

Rural

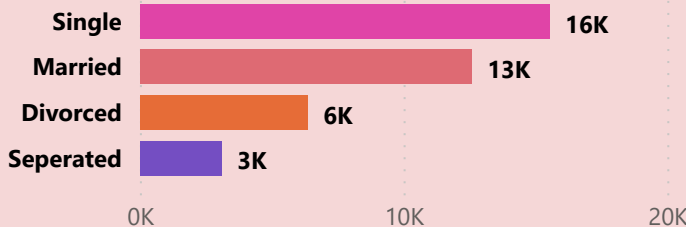
Suburban

Urban

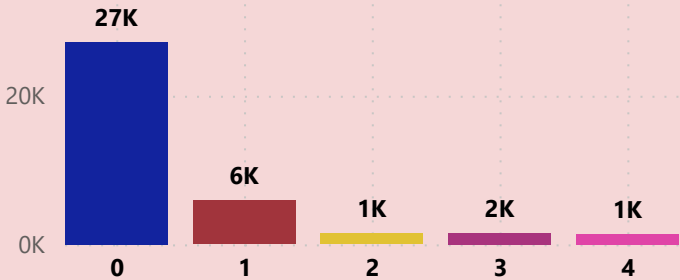
Total Customer Claim by education



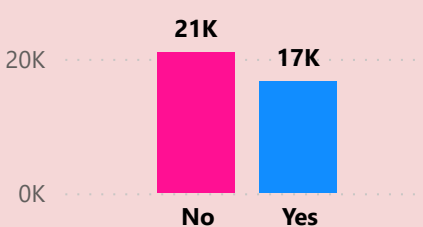
Total Customer Claim by marital status



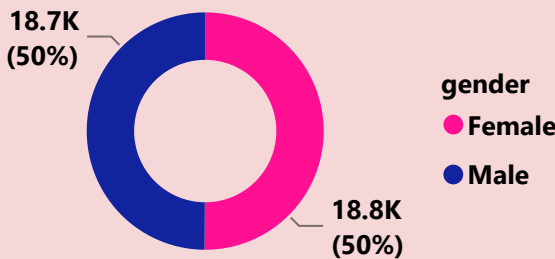
Total Customer by claim frequency



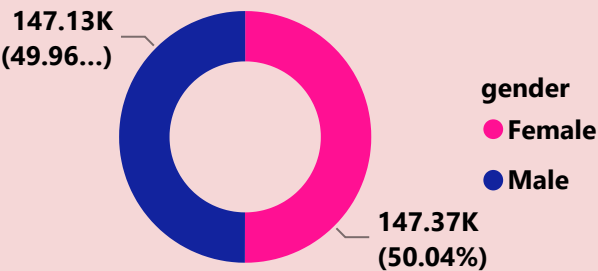
Count of claim amt by parent



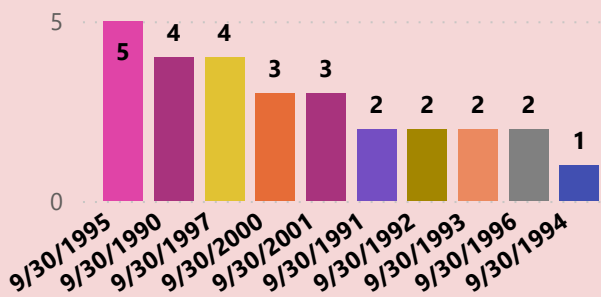
Count of claim amt by gender



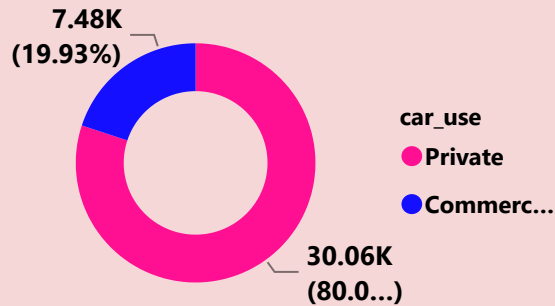
Avg. household income by gender



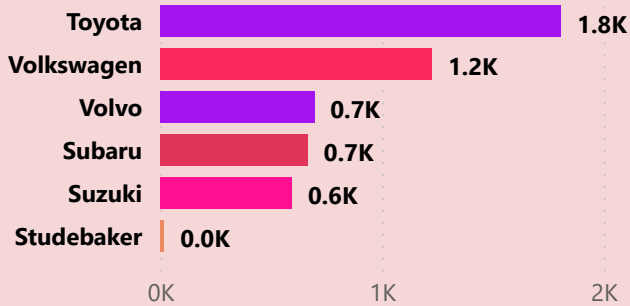
Count of claim amt by birthdate



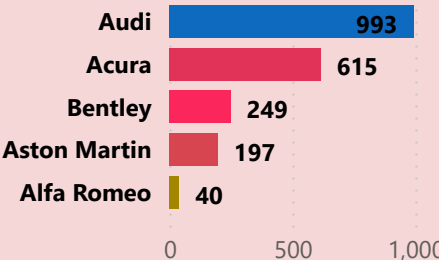
Count of claim amt by car use



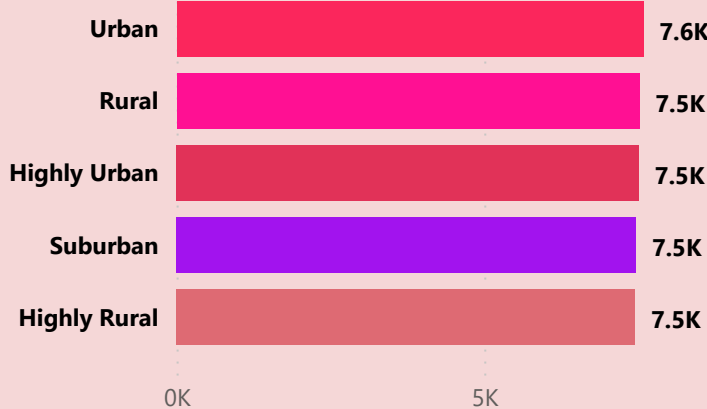
Top 7 car make by Claim Amount



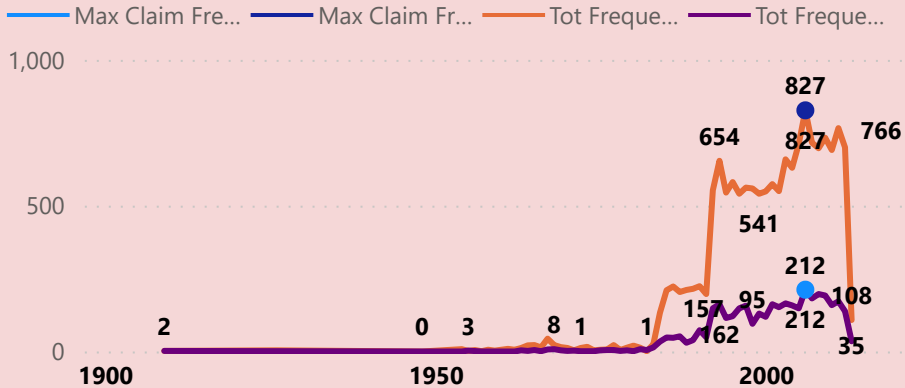
Bottom 7 Car make by Claim Amount



Claim amount by coverage zone



Tot\_Frequency Private, Tot\_Frequency Commercial, Max Claim Frequency Private and Max Claim Frequency Commercial by car\_year



car_make	car_model	car_year	Average of claim_amt	Sum of claim_amt	Average of household_income
Acura	CL	1997	45,410.66	4,99,517.22	1,51,067.51
Acura	CL	1998	36,857.04	1,84,285.22	1,18,021.79
Acura	CL	1999	37,857.89	2,27,147.33	1,60,265.33
Acura	CL	2001	54,322.09	1,08,644.18	1,33,732.35
Acura	CL	2002	31,152.47	1,55,762.35	1,70,251.48
Acura	CL	2003	53,605.51	3,21,633.08	1,28,946.34
Acura	Integra	1988	30,609.49	1,53,047.45	1,68,136.48
Acura	Integra	1992	53,932.83	3,77,529.80	1,22,529.66
Acura	Integra	1993	48,637.68	3,40,463.75	1,22,134.81
Acura	Integra	1994	48,210.80	2,89,264.78	1,53,815.04
Total			50,028.51	1,87,81,70,476.20	1,47,247.41