



\$24.9M

Revenue

\$10.5M

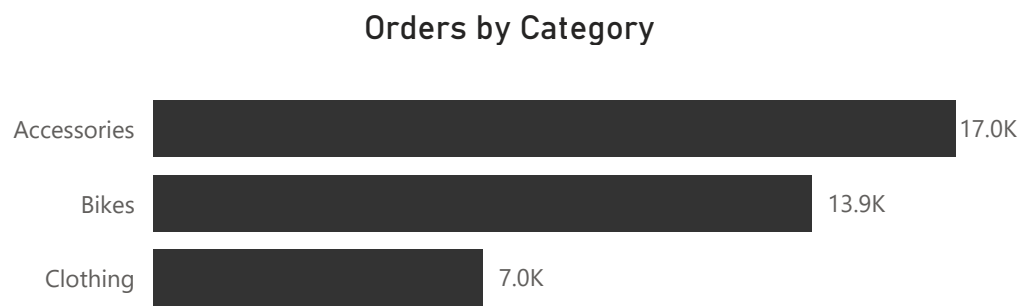
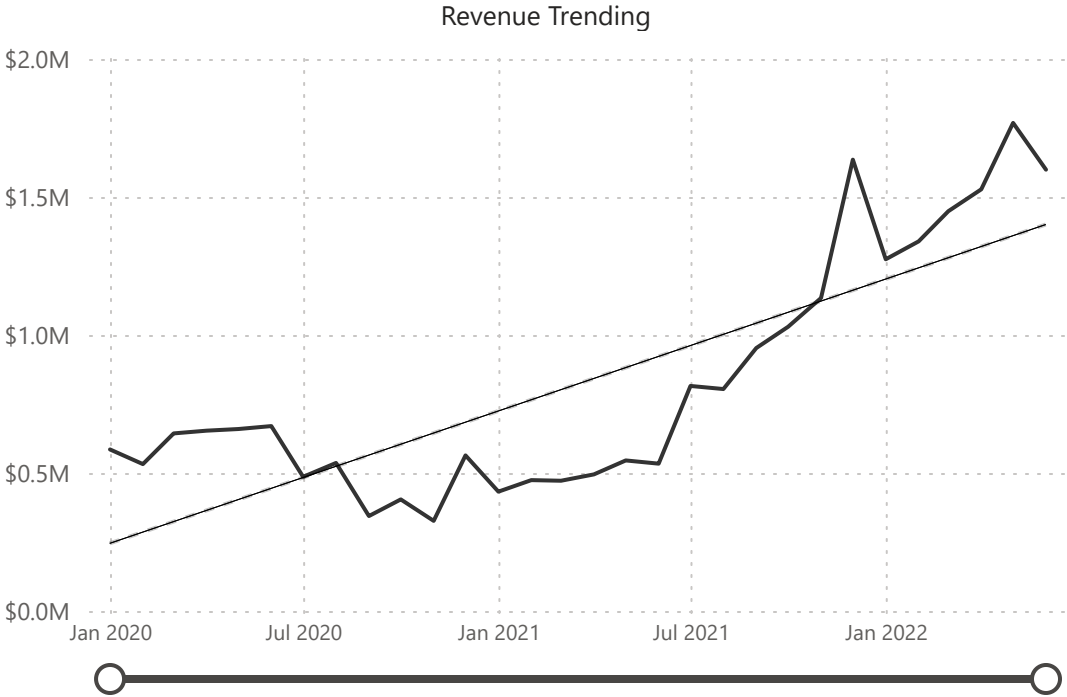
Profit

25.2K

Orders

2.2%

Return Rate



Top 10 Products	Orders	Revenue	Return %
Water Bottle - 30 oz.	3,983	\$39,755	1.95%
Patch Kit/8 Patches	2,952	\$13,506	1.61%
Mountain Tire Tube	2,846	\$28,333	1.64%
Road Tire Tube	2,173	\$17,265	1.55%
Sport-100 Helmet, Red	2,099	\$73,444	3.33%
AWC Logo Cap	2,062	\$35,882	1.11%
Sport-100 Helmet, Blue	1,995	\$67,120	3.31%

Monthly Revenue

\$1.83M✓

Prev Month: \$1.77M
(+3.31%)

Monthly Orders

2,146!

Prev Month: 2,17K
(-0.88%)

Monthly Returns

166✓

Prev Month: 169
(+1.78%)

Most Ordered Product Type:

Tires and Tubes

Most Returned Product Type:

Shorts

Select all

Europe

North America

Pacific




Selected Product

Sport-100
Helmet, Blue

Monthly Orders vs Target



Monthly Revenue vs Target



Monthly Profit vs Target

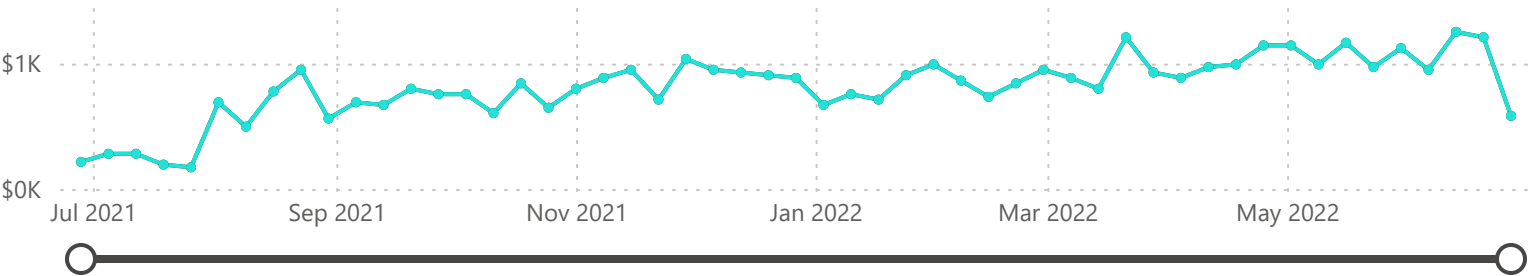


Price Adjustment (%)

0.00

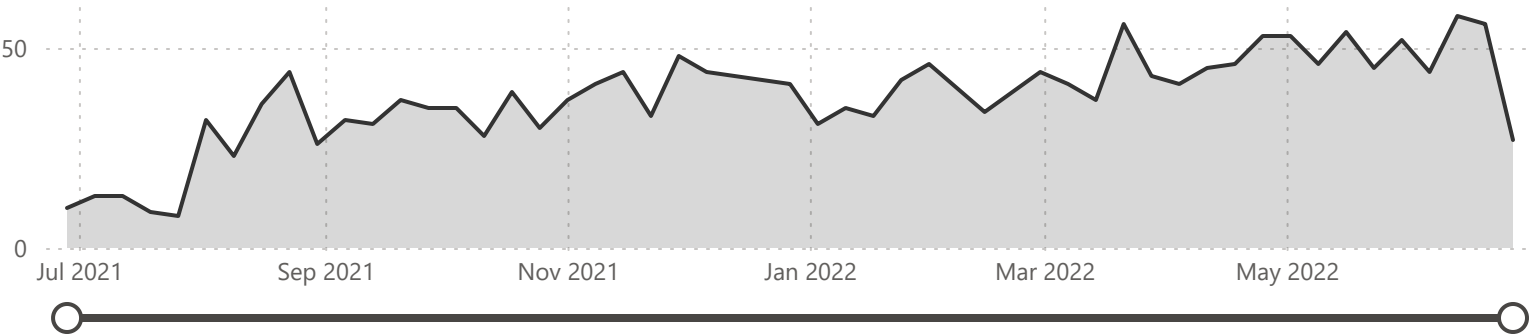


● Total Profit ● Adjusted Profit



Product Metric Selection

- ☒ Orders
- ☐ Revenue
- ☐ Profit
- ☐ Returns
- ☐ Return %



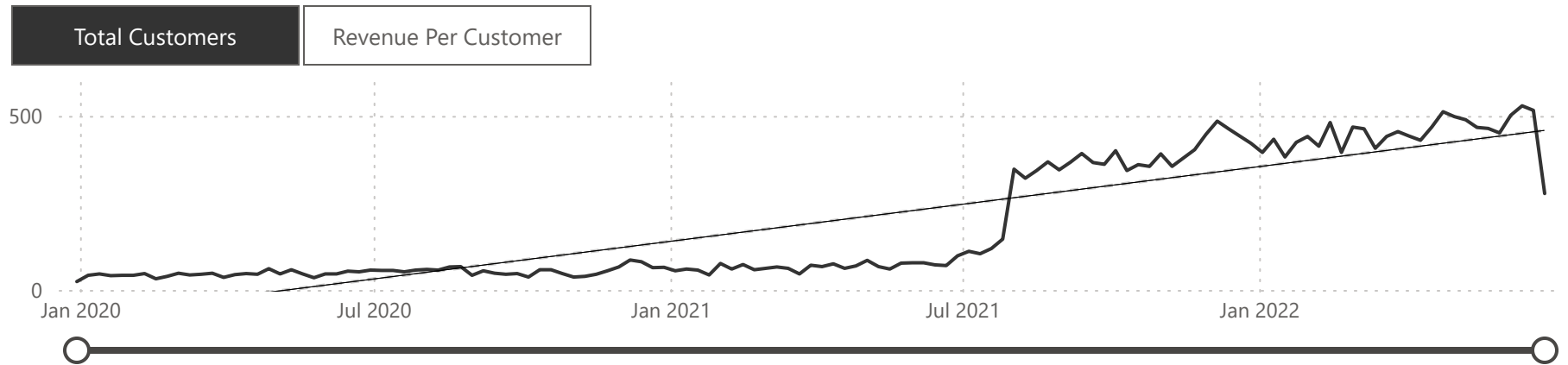


\$1,431

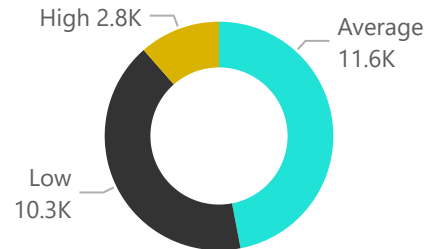
Average Revenue Per Customer

17.4K

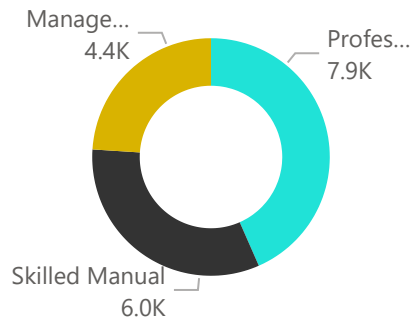
Unique Customers



Orders by Income Level



Orders by Occupation



Top 100 Customers

CustomerKey	Full Name	Orders	Revenue
11433	Mr. Maurice Shan	6	\$12,408
11439	Mrs. Janet Munoz	6	\$12,015
11241	Mrs. Lisa Cai	7	\$11,330
11417	Mrs. Lacey Zheng	7	\$11,086
11420	Mr. Jordan Turner	7	\$11,022
11242	Mr. Larry Munoz	7	\$10,852
13263	Mrs. Kate Anand	4	\$10,437
12655	Mr. Larry Vazquez	4	\$10,395
11425	Mrs. Ariana Gray	6	\$10,391
12631	Mr. Clarence Gao	4	\$10,332
12650	Mr. Aaron Wright	4	\$10,329
13405	Mr. Ethan Bryant	4	\$10,309
11429	Mr. Marco Lopez	6	\$10,290
12632	Mrs. Bonnie Nath	4	\$10,283
11245	Mr. Ricky Vazquez	4	\$10,166
11237	Mr. Clarence Anand	4	\$10,065
11428	Mrs. Deanna Perez	4	\$9,762
11427	Mrs. Desiree Dominguez	4	\$9,718
Total		1,272	\$615,329

2020

2022

Top Customer (by Revenue)

Mr. Maurice Shan

Orders

6

Revenue

12.4K



2021, High Income