



Month

All

Quarter

All

Sales Band

All

Profit Status

All

High Profit Order

All

SALES ANALYTICS DASHBOARD

Total Sales

\$725.43M

Vs Last Month ▲ 9.0%
Vs Last Quarter ▲ 32.7%

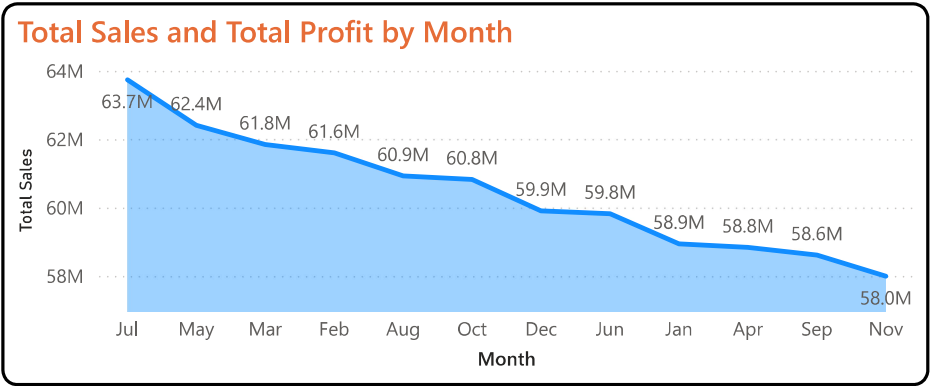
Total Profit

\$108.64M

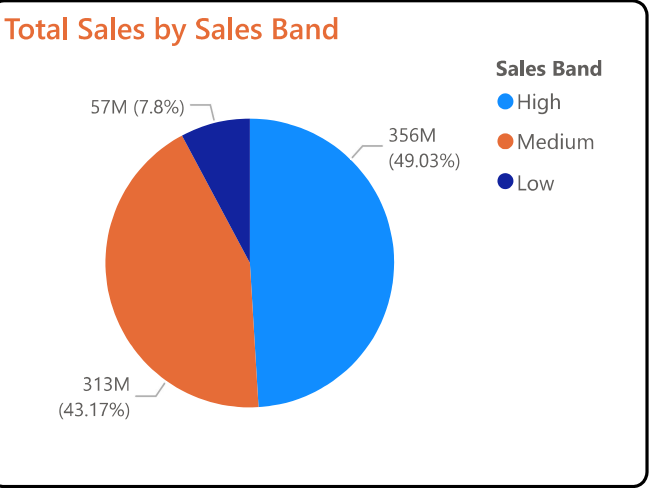
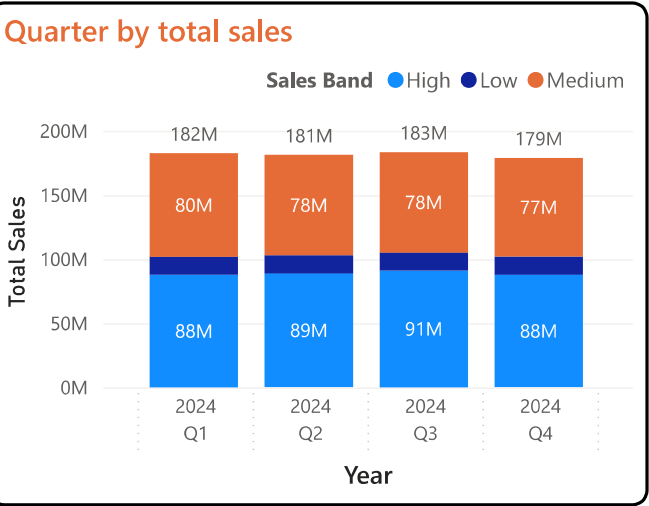
Vs Last Month Profit ▲ 8.9%
Vs Last Quarter Profit ▲ 32.7%

Total Profit by Month and Profit Status

Jul Loss 9.55M	Mar Loss 9.33M	Aug Loss 9.13M	Oct Loss 9.08M	Nov Loss 8.82M	Sep Loss 8.74M
May Loss 9.38M	Feb Loss 9.23M	Jun Loss 9.09M	Dec Loss 8.87M	Jan Loss 8.77M	Apr Loss 8.66M



PRESENTED BY :- PRADIP SAHOO





Bihar

Delhi

Gujarat

Karnataka

Kerala

Maharashtra

Punjab

Rajasthan

Tamil Nadu

West Bengal

Profit Efficiency

\$1.81K

Profit Margin %

14.98%

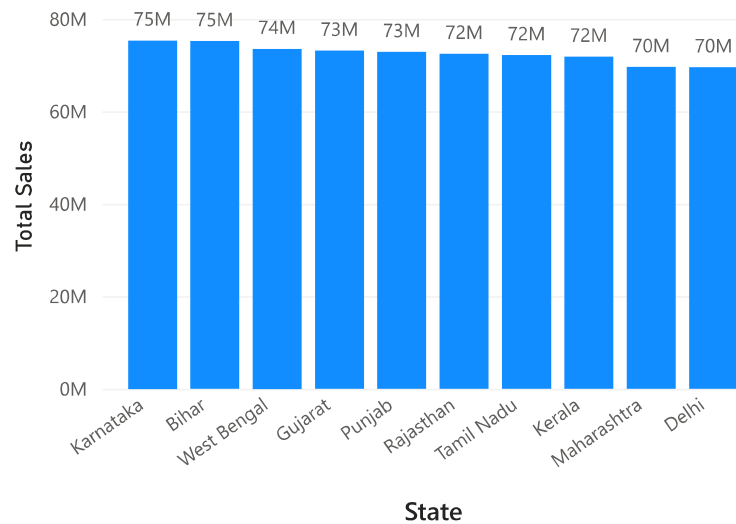
Average Order Value

\$36.27K

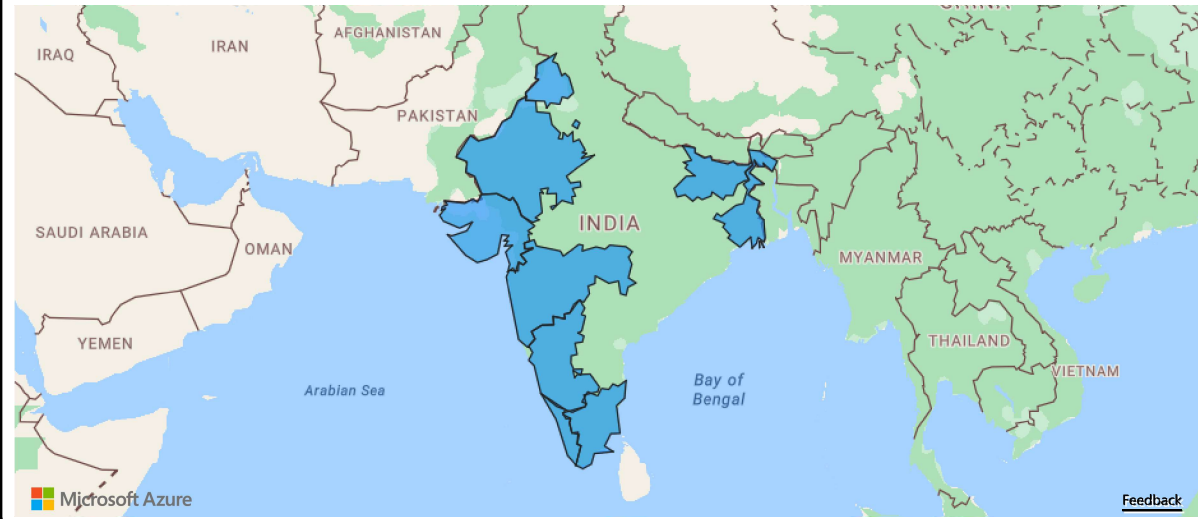
Total Order

\$20.00K

Total Sales by State



State



State

Total Sales

Total Profit

Total Quantity

Bihar

75187221

1,11,40,222.58

6272

Gujarat

73102601

1,07,53,588.65

6127

Karnataka

75312809

1,12,77,399.77

6131

Punjab

72826944

1,09,42,169.65

6109

West Bengal

73505213

1,12,39,554.16

5960

Total

369934788

5,53,52,934.81

30599

