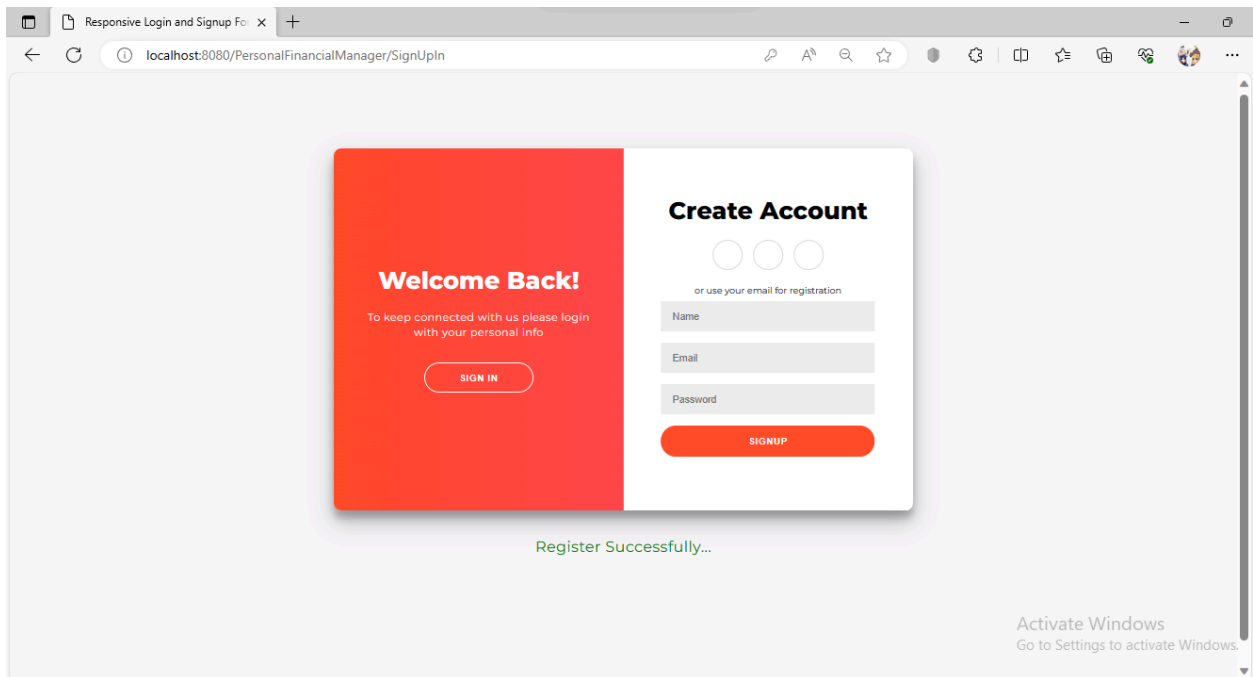
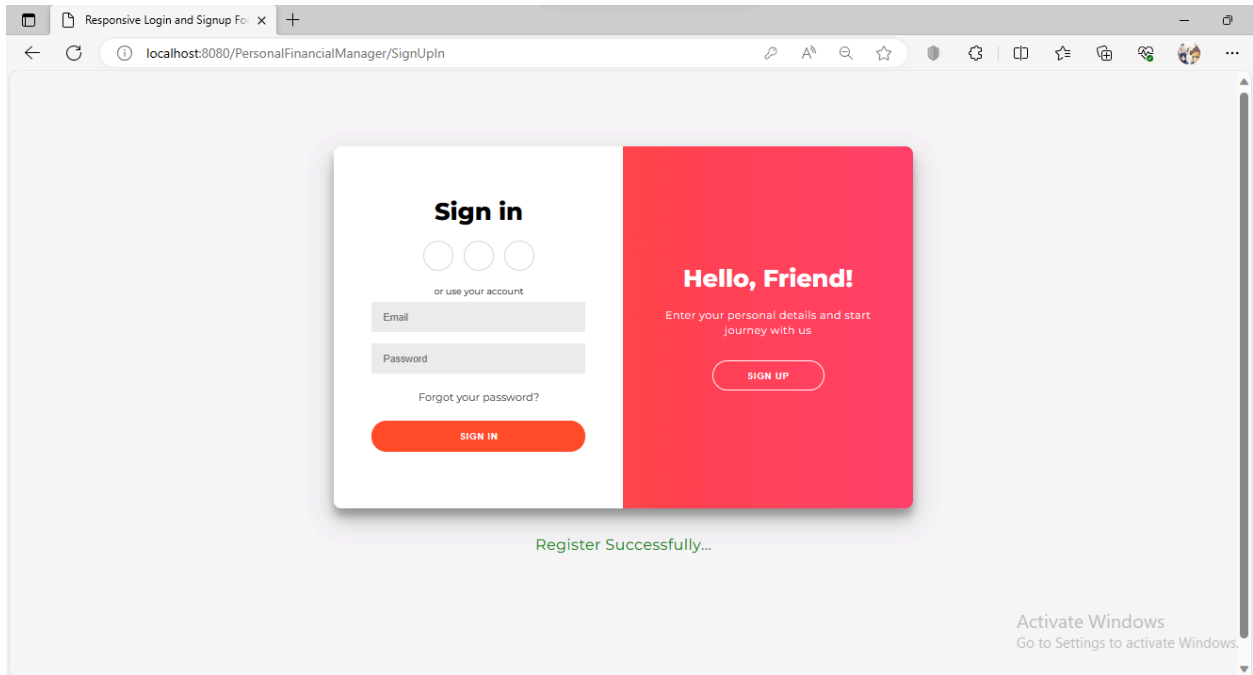


OUTPUT:



Income Management - Personal

+

localhost:8080/PersonalFinancialManager/IncomeManagement.jsp

Income Management

Add New Income

Source:

Amount:

Add Income

Back

Data Added...

Income List

Income Source	Income Amount	Edit	Delete
Stocks	5000	Edit	Delete
Salary	25000	Edit	Delete
Scholarships	2000	Edit	Delete

Activate Windows
Go to Settings to activate Windows.

Income Management - Personal

+

localhost:8080/PersonalFinancialManager/IncomeManagement.jsp?incomeSource=%20Scholarships&income...

Income Management

Add New Income

Source:

Amount:

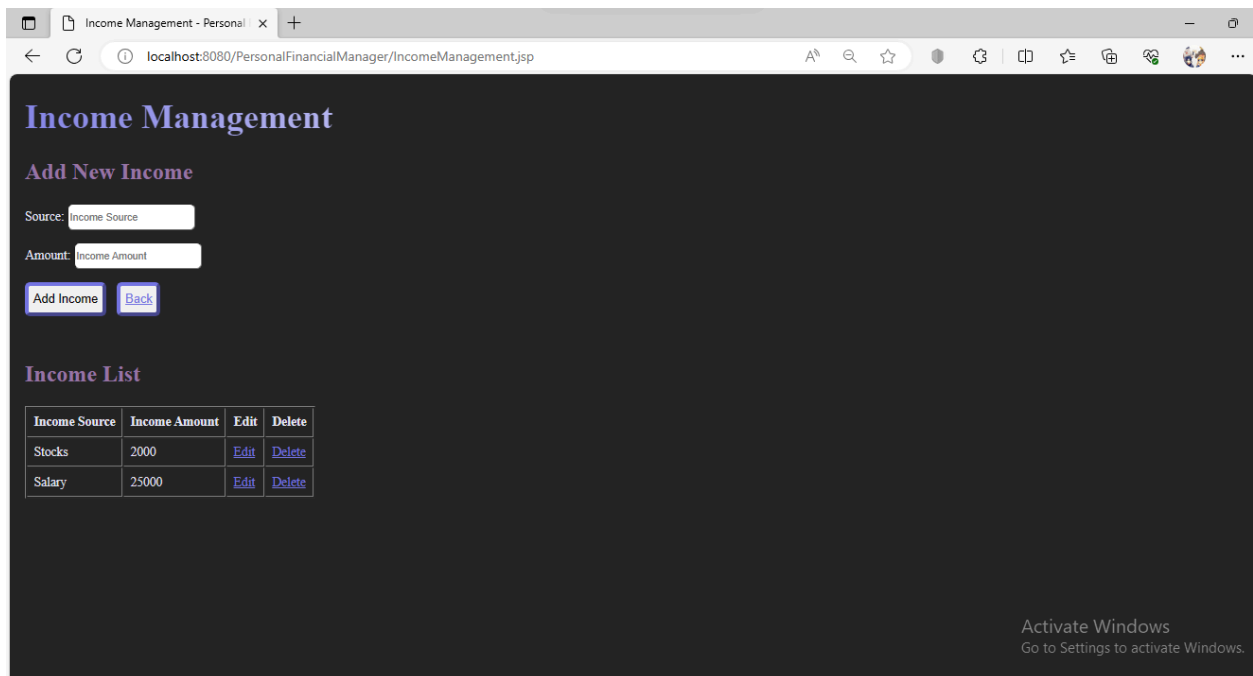
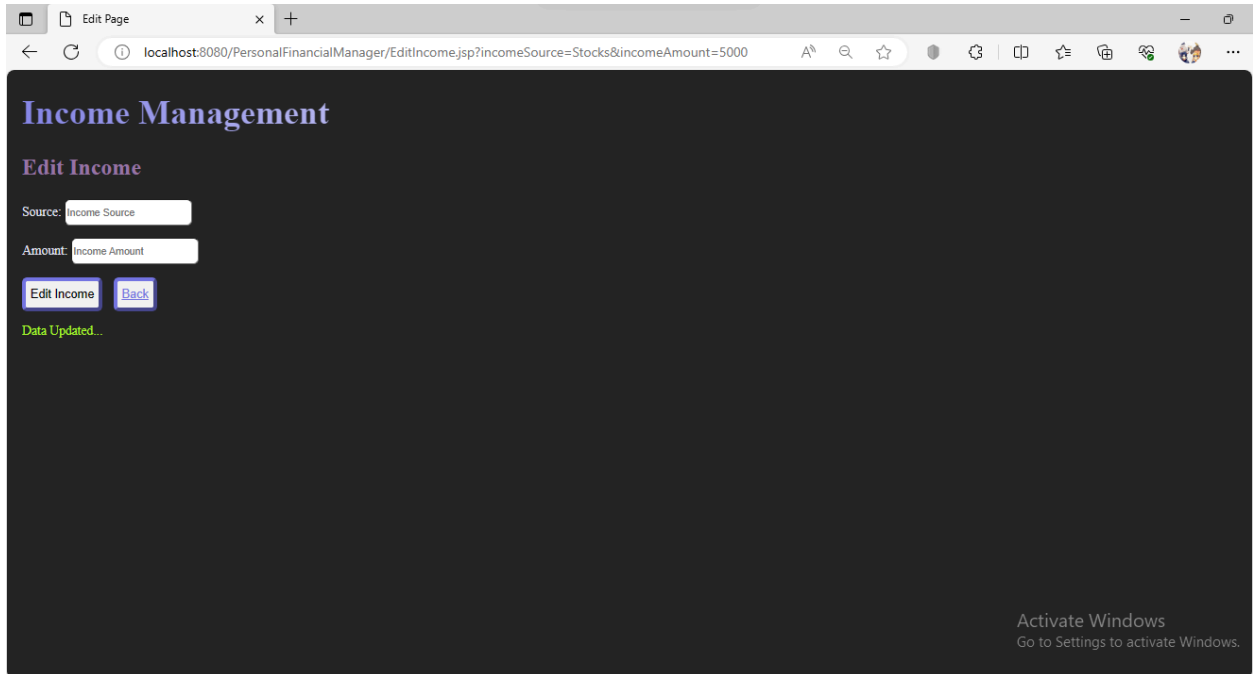
Add Income

Back

Income List

Income Source	Income Amount	Edit	Delete
Stocks	5000	Edit	Delete
Salary	25000	Edit	Delete

Activate Windows
Go to Settings to activate Windows.



Expense Management - Personal

+

localhost:8080/PersonalFinancialManager/ExpenseManagement.jsp

Expense Management

Add New Expense

Category:

Amount:

Add Expense

Back

Data Added...

Expense List

Expense Category	Expense Amount	Edit	Delete
Clothes	1000	Edit	Delete
Food	4000	Edit	Delete

Activate Windows
Go to Settings to activate Windows.

Edit Page

×

+

localhost:8080/PersonalFinancialManager/EditExpense.jsp?expenseCategory=Clothes&expenseAmount=1000

Expense Management

Add New Expense

Category:

Amount:

Edit Expense

Back

Data Updated...

Activate Windows
Go to Settings to activate Windows.

Expense Management - Personal

+

localhost:8080/PersonalFinancialManager/ExpenseManagement.jsp

Expense Management

Add New Expense

Category:

Amount:

Add Expense

Back

Expense List

Expense Category	Expense Amount	Edit	Delete
Clothes	2500	Edit	Delete
Food	4000	Edit	Delete

Activate Windows
Go to Settings to activate Windows.

Dashboard - Personal Financial

+

localhost:8080/PersonalFinancialManager/Dashboard.jsp

Welcome to Your Dashboard

Financial Summary

Total Income: 5000

Total Expenses: 4000

Available Balance: 1000

Manage Income

Manage Expenses

[Log Out](#)

Activate Windows
Go to Settings to activate Windows.

IncomeData Table:

select * from APP.INCOMED... ×			
Page Size: 20 Total Rows: 3 Page: 1 of 1 Matching Rows:			
#	INCOMESOURCE	INCOMEAMOUNT	SESSIONNAME
1	Stocks	2000	Swaroop Petkar
2	Salary	25000	Swaroop Petkar
3	Scholarships	5000	Swaroop Petkar

ExpenseData Table:

select * from APP.EXPENSE... ×			
Page Size: 20 Total Rows: 2 Page: 1 of 1 Matching Rows:			
#	EXPENSECATEGORY	EXPENSEAMOUNT	SESSIONNAME
1	Clothes	2500	Swaroop Petkar
2	Food	4000	Swaroop Petkar

RegisterData Table:

select * from APP.REGISTE... ×			
Page Size: 20 Total Rows: 1 Page: 1 of 1 Matching Rows:			
#	NAME	EMAIL	PASSWORD
1	Swaroop Petkar	swarooppetkar091@gmail.com	8528